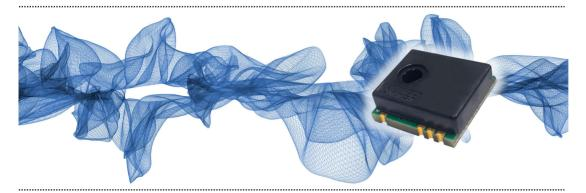
### Magnetic rotary angle and position sensor-control.

## Contactless sensor. MTS-360 G2



The MTS-360 provides a true breakthrough in contactless sensor technology by combining a through-shaft design with 360° absolute position feedback in an ultra miniature size. The result is the smallest fully featured rotary sensor on the market with reliability up to 50 million cycles.

With its tiny size, engineers can now integrate a fully featured rotary sensor directly on their PCB without the packaging issues that typically accompany encoders or other absolute position devices. The exceptionally low profile fits easily in places that were previously too small for pre-packaged rotary sensors.

This ultra-miniature Rotary Position Sensor is ideal in optical imaging stabilization and precision biomedical devices, optical zoom devices, consumer electronics, instrumentation, HVAC systems, automotive control systems, marine controls, fork lift trucks, farm equipment, cranes, low speed motor feedback, valve position sensors and robotic and automation feedback system.

### Mechanical specifications

Rotational life (depends on application and m	unting) up to 50.000.000 cycles.	
Operating temperature <sup>1</sup>	-40°C to +125°C	
Sealing <sup>1</sup>	IP50	

### **Electrical specifications**

Linearity <sup>1,2</sup>	±1% absolute (±0.5% check availability).
Angular range	Programmable from 15 to 360 degrees (without dead band).
Output	Analog (Ratiometric), PWM, Serial Protocol.
Switch output	Yes, programmable.
Angular Resolution (depends on electrical angle and rotational speed)	Analog & PWM: up to 12 bits. Serial Protocol (SPI): up to 14 bits.
Supply voltage <sup>1</sup>	5V ±10%
Supply current	Typ 8.5mA for single version Typ 17mA for redundant version

Others: check availability

#### **Key features**

- Simple & Robust magnetic design.
- Endless rotation.
- Programmable switch output.
- Programmable Linear Transfer Characteristics (some positive slopes & one negative slope can be programmed in the same transfer characteristic; up to 4 programmable points; see last page).
- Self-diagnostic features.
- Over voltage protection and reverse voltage protection.

Also upon request:

• True full redundant version.

#### **Applications**

- Non-Contacting long life angle/position sensor.
- Absolute rotary position sensor
- Pedal position Sensor.
- Turn counter.
- Throttle/EGR valve and gear position sensor.
- $\bullet$  Height & suspension sensor.
- $\bullet$  Non-contacting potentiometer.
- Float-level sensor.
- Motor-shaft position sensor.
- Precision robotics, material handling, industrial equipment, HVAC monitoring & control, etc.

<sup>&</sup>lt;sup>2</sup> Ferromagnetic materials close to the sensor (i.e. shaft, mounting surface) may affect the sensor's linearity. Please contact Piher for advise.

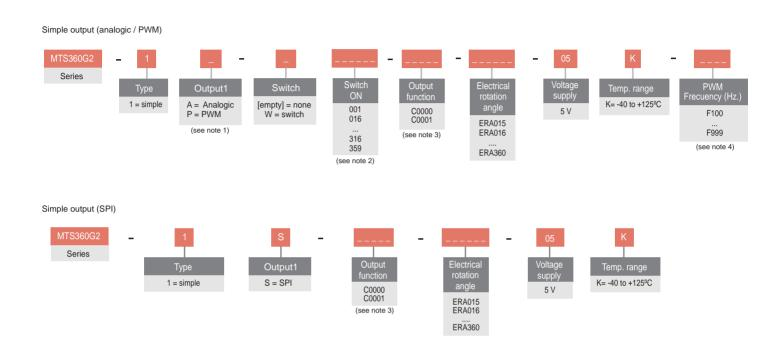
Piher Sensors & Controls

### Mechatronics Electromechanical Sensors Controls

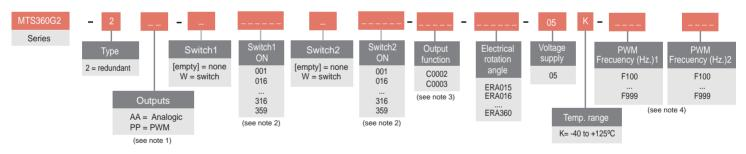
### Magnetic rotary angle and position sensor-control.

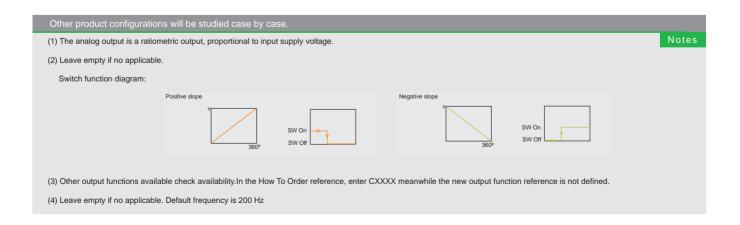
### Contactless sensor. MTS-360 G2

#### How to order



#### Redundant output (analogic / PWM)





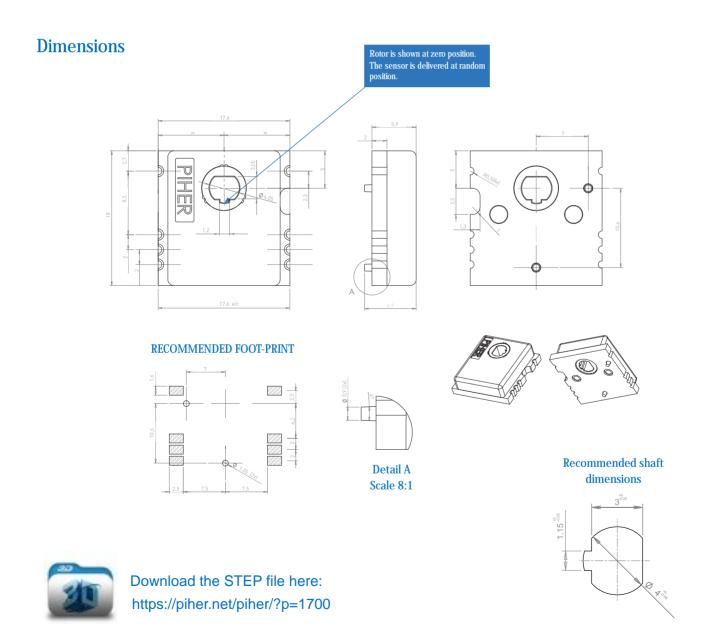
#### Piher Sensors & Controls

### Magnetic rotary angle and position sensor-control.

# Contactless sensor. MTS-360 G2

### **Options**

- Special output slopes and protocols.
- Full redundant version with switches.
- Fast versions.
- Connectors (see MTS-360PCB).
- IP sealing.
- Shaft interfaces.
- Contact the factory for other options.

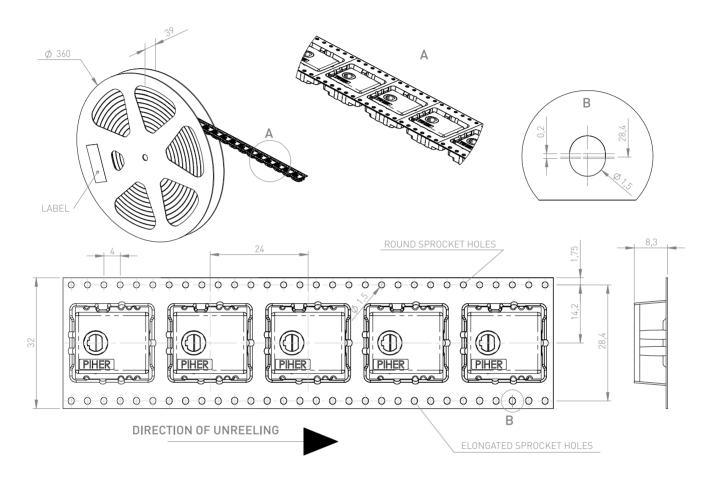


**Piher Sensors & Controls** 

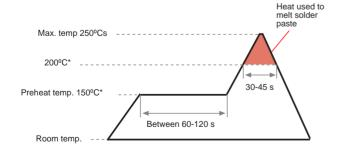
### Magnetic rotary angle and position sensor-control.

### Contactless sensor. MTS-360 G2

### **Packaging**



### Recommended reflow profile

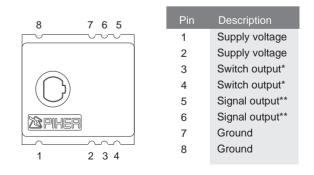


\* Melting point temp. depends on solder properties

This reflow profile is provided as a guideline. Optimal profile may differ due to oven type, assembly layout or other design or process variables. Customers should verify actual device performance in their specific application and reflow process. lease contact Piher if you require additional support.

### **Connections scheme**

Simple analog output version connection scheme.



- \* If the feature is not used in the application, please connect to ground.
- \*\* Piher can supply the recommended wiring diagram.

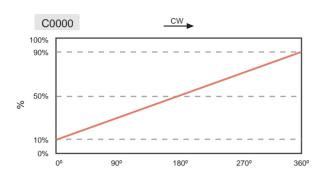


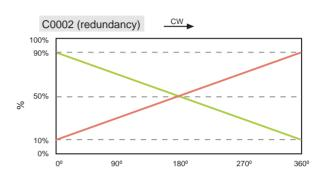
### Mechatronics Electromechanical Sensors Controls

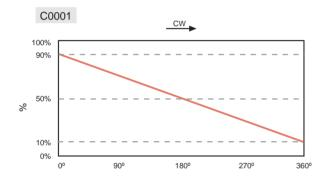
### Magnetic rotary angle and position sensor-control.

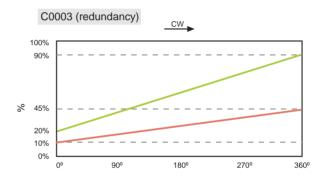
### Contactless sensor. MTS-360 G2

### Output











Electronic semiconductor products are sensitive to Electro Static Discharge (ESD). Always observe Electro Static Discharge control procedures whenever handling semiconductor products.

The product information in this catalogue is for reference purposes. Please consult for the most up to date and accurate design information.

Piher Sensors & Controls S.A., its affiliates, agents, and employees, and all persons acting on its or their behalf (collectively, "Piher"), disclaim any and all liability for any errors, inaccuracies or incompleteness contained herein or in any other disclosure relating to any product described herein.

Piher disclaims any and all liability arising out of the use or application of any product described herein or of any information provided herein to the maximum extent permitted by law. The product specifications do not expand or otherwise modify Piher's terms and conditions of sale, including but not limited to the warranty expressed therein, which apply to these products.

No licence, express or implied, by estoppel or otherwise, to any intellectual property rights is granted by this document or by any conduct of Piher.

The products shown herein are not designed for use in medical, life-saving, or life-sustaining applications unless otherwise expressly indicated. Customers using or selling Piher products not expressly indicated for use in such applications do so entirely at their own risk and agree to fully indemnify Piher for any damages arising or resulting from such use or sale. Please contact authorised Piher personnel to obtain written terms and conditions regarding products designed for such applications.

Piher is an Amphenol™ company. Product names and markings noted herein may be trademarks of their respective owners.

Information contained in and/or attached to this catalogue may be subject to export control regulations of the European Community, USA, or other countries. Each recipient of this document is responsible to ensure that usage and/or transfer of any information contained in this document complies with all relevant export control regulations. If you are in any doubt about the export control restrictions that apply to this information, please contact the sender immediately. For any Piher Sensors & Controls SA. Exports, Note: All products / technologies are EAR99 Classified commodities. Exports from the United States are in accordance with the Export Administration Regulations. Diversion contrary to US law is prohibited.









Note: All Piher products can be adapted to meet customer's requirements.

Due to continuous process improvement, specifications are subject to change without notice.

Please always use the datasheets published at our website www.piher.net for the most up-to-date information.

v010719

# Tel: +34-948-820450 sales@piher.net www.piher.net

