CREE 🚖

Cree® XLamp® CXB1512 LED



PRODUCT DESCRIPTION

The XLamp® CXB1512 LED Array is a member of the second generation of the CXA family that delivers up to 30% higher efficacy and up to 20% higher lumens than the first generation in the same LES. The higher performance second generation CXA LED Arrays provide a drop-in performance upgrade to existing CXA LED designs to shorten product development time. In addition, the CXB LEDs also allow lighting manufacturers to achieve the same or better performance with a smaller LES, enabling a smaller, more impactful luminaire. Available in 2-step, 3-step and 5-step EasyWhite® bins and 2-step and 3-step Premium Color bins, the CXB1512 LED delivers high lumen output and high efficacy in a single, easy-to-use package that eliminates the need for reflow soldering.

The CX Family LED Design Guide provides basic information on the requirements to use the CXB1512 LED successfully in luminaire designs.

FEATURES

- 9-mm optical source
- Mechanical and optical design consistent with other CXA15 and CXB15 LEDs
- Available in 70-, 80-, 90- and 95-minimum CRI options
- Cree EasyWhite[®] 2-, 3- and 5-step binning
- Premium Color 2- and 3-step binning
- Forward voltage options: 18-V class & 36-V class
- 85 °C binning and characterization
- Extremely uniform color over viewing angle
- Top-side solder connections
- Thermocouple attach point
- NEMA SSL-3 2011 standard flux bins
- RoHS and REACh compliant
- UL[®] recognized component (E349212)



TABLE OF CONTENTS

Characteristics2
Operating Limits3
Flux Characteristics, EasyWhite® Order
Codes and Bins - 18 V4
Flux Characteristics, Premium Color
Order Codes and Bins - 18 V7
Flux Characteristics, EasyWhite® Order
Codes and Bins - 36 V8
Flux Characteristics, Premium Color
Order Codes and Bins - 36 V 11
Relative Spectral Power Distribution,
EasyWhite $^{\scriptscriptstyle (\! 8\!)}$
Relative Spectral Power Distribution,
Premium Color 13
Electrical Characteristics 14
Relative Luminous Flux 15
Typical Spatial Distribution 17
Performance Groups - Brightness 17
EasyWhite® Performance Groups -
Chromaticity 18
Premium Color Performance Groups -
Chromaticity 19
Cree EasyWhite® Bins Plotted on the
1931 CIE Color Space 20
Cree Premium Color Bins Plotted on the
1931 CIE Color Space 21
Bin and Order Code Formats 23
Mechanical Dimensions 23
Thermal Design 24
Notes 26
Packaging27

Copyright © 2015-2020 Cree, Inc. All rights reserved. The information in this document is subject to change without notice. Cree®, the Cree logo, XLamp® and EasyWhite® are registered trademarks of Cree, Inc. UL® and the UR logo are registered trademarks of UL LLC.

CHARACTERISTICS

Characteristics	Unit	Minimum	Typical	Maximum
Viewing angle (FWHM)	degrees		115	
ESD withstand voltage (HBM per Mil-Std-883D)	V			8000
DC forward current (18 V)	mA			1200*
DC forward current (36 V)	mA			600*
Reverse current (18 V, 36 V)	mA			0.1
Forward voltage (18 V, @ 700 mA, 85 °C)	V		17.2	19
Forward voltage (36 V, @ 350 mA, 85 °C)	V		34.3	38

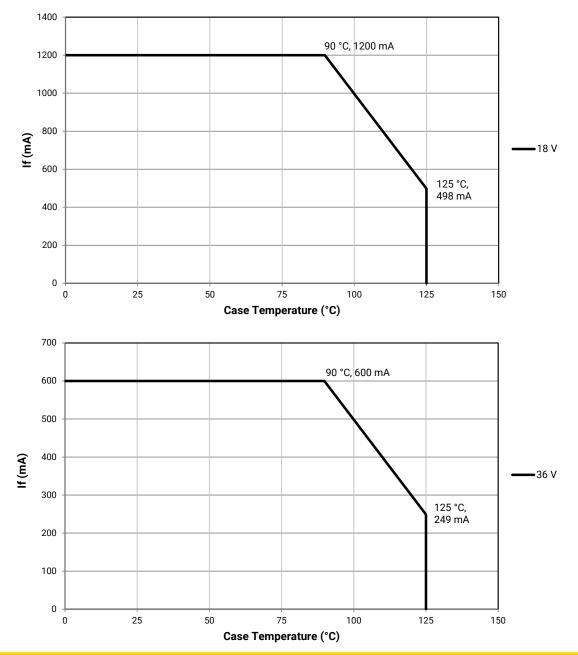
* Refer to the Operating Limits section.



OPERATING LIMITS

The maximum current rating of the CXB1512 depends on the case temperature (Tc) when the LED has reached thermal equilibrium under steady-state operation. The graphs shown below assume that the system design employs good thermal management (thermal interface material and heat sink) and may vary when poor thermal management is employed. Please refer to the Mechanical Dimensions section on page 23 for the location of the Tc measurement point.

Another important factor in good thermal management is the temperature of the Light Emitting Surface (LES). Cree recommends a maximum LES temperature of 135 °C to ensure optimal LED lifetime. Please refer to the Thermal Design section on page 24 for more information on LES temperature measurement.



Copyright © 2015-2020 Cree, Inc. All rights reserved. The information in this document is subject to change without notice. Cree®, the Cree logo, XLamp® and EasyWhite® are registered trademarks of Cree, Inc. UL® and the UR logo are registered trademarks of UL LLC.



FLUX CHARACTERISTICS, EASYWHITE[®] ORDER CODES AND BINS - 18 V (I_F = 700 mA, T_J = 85 °C)

The following table provides order codes for XLamp CXB1512 LEDs. For a complete description of the order code nomenclature, please see the Bin and Order Code Formats section (page 23).

Nominal	CF	RI*	Minir	num Lumin	ous Flux		2-Step		3-Step		5-Step
CCT	Min	Тур	Group	Flux (lm) @ 85 °C	Flux (lm) @ 25 °C**	Group	Order Code	Group	Order Code	Group	Order Code
			N4	1710	1871						CXB1512-0000- 000F0BN465E
	70		P2	1830	2002					65E	CXB1512-0000- 000F0BP265E
6500 K			P4	1965	2150						CXB1512-0000- 000F0BP465E
	80		N2	1590	1739					65E	CXB1512-0000- 000F0HN265E
	80		N4	1710	1871					ODE	CXB1512-0000- 000F0HN465E
			N4	1710	1871						CXB1512-0000- 000F0BN457E
	70		P2	1830	2002					57E	CXB1512-0000- 000F0BP257E
5700 K			P4	1965	2150						CXB1512-0000- 000F0BP457E
	80		N2	1590	1739					57E	CXB1512-0000- 000F0HN257E
	80		N4	1710	1871					57E	CXB1512-0000- 000F0HN457E
			N4	1710	1871						CXB1512-0000- 000F0BN450E
	70		P2	1830	2002					50E	CXB1512-0000- 000F0BP250E
			P4	1965	2150						CXB1512-0000- 000F0BP450E
5000 K	80		N2	1590	1739			50G	CXB1512-0000- 000F0HN250G	50E	CXB1512-0000- 000F0HN250E
	80		N4	1710	1871			500	CXB1512-0000- 000F0HN450G	JUL	CXB1512-0000- 000F0HN450E
	90	92	M4	1485	1625			50G	CXB1512-0000- 000F0UM450G		
	90	92	N2	1590	1739			300	CXB1512-0000- 000F0UN250G		

- Cree maintains a tolerance of ±7% on flux and power measurements, ±0.005 on chromaticity (CCx, CCy) measurements and a tolerance of ±2 on CRI measurements. See the Measurements section (page 26).
- Cree XLamp CXB1512 LED order codes specify only a minimum flux bin and not a maximum. Cree may ship reels in flux bins higher than the minimum specified by the order code without advance notice. Shipments will always adhere to the chromaticity bin restrictions specified by the order code.
- * For 80 CRI minimum LEDs, CRI R9 minimum is 0 with a ±2 tolerance. For 90 CRI minimum LEDs, CRI R9 typical is 60.
- ** Flux values @ 25 °C are calculated and for reference only.

FLUX CHARACTERISTICS, EASYWHITE[®] ORDER CODES AND BINS - 18 V (I_F = 700 mA, T_J = 85 °C) - CONTINUED

Nominal	CI	{ *	Minir	num Lumin	ous Flux		2-Step		3-Step	5-Step		
CCT	Min	Тур	Group	Flux (lm) @ 85 °C	Flux (lm) @ 25 °C**	Group	Order Code	Group	Order Code	Group	Order Code	
			N4	1710	1871						CXB1512-0000- 000F0BN440E	
	70		P2	1830	2002					40E	CXB1512-0000- 000F0BP240E	
			P4	1965	2150						CXB1512-0000- 000F0BP440E	
			N2	1590	1739		CXB1512-0000- 000F0HN240H		CXB1512-0000- 000F0HN240G			
4000 K	80		N4	1710	1871	40H	CXB1512-0000- 000F0HN440H	40G	CXB1512-0000- 000F0HN440G			
			P2	1830	2002		CXB1512-0000- 000F0HP240H		CXB1512-0000- 000F0HP240G			
			M2	1380	1510		CXB1512-0000- 000F0UM240H		CXB1512-0000- 000F0UM240G			
	90	92	M4	1485	1625	40H	CXB1512-0000- 000F0UM440H	40G	CXB1512-0000- 000F0UM440G			
			N2	1590	1739		CXB1512-0000- 000F0UN240H		CXB1512-0000- 000F0UN240G			
			N2	1590	1739		CXB1512-0000- 000F0HN235H	35G	CXB1512-0000- 000F0HN235G			
	80		N4	1710	1871	35H	CXB1512-0000- 000F0HN435H		CXB1512-0000- 000F0HN435G			
3500 K			P2	1830	2002		CXB1512-0000- 000F0HP235H		CXB1512-0000- 000F0HP235G			
3300 K			K4	1290	1411		CXB1512-0000- 000F0UK435H		CXB1512-0000- 000F0UK435G			
	90	92	M2	1380	1510	35H	CXB1512-0000- 000F0UM235H	35G	CXB1512-0000- 000F0UM235G			
			M4	1485	1625		CXB1512-0000- 000F0UM435H		CXB1512-0000- 000F0UM435G			
			M4	1485	1625		CXB1512-0000- 000F0HM430H		CXB1512-0000- 000F0HM430G			
	80		N2	1590	1739	30H	CXB1512-0000- 000F0HN230H	30G	CXB1512-0000- 000F0HN230G			
3000 K	0.14		N4	1710	1871		CXB1512-0000- 000F0HN430H		CXB1512-0000- 000F0HN430G			
3000 K			K4	1290	1411		CXB1512-0000- 000F0UK430H		CXB1512-0000- 000F0UK430G			
	90	92	M2	1380	1510	30H	CXB1512-0000- 000F0UM230H	30G	CXB1512-0000- 000F0UM230G			
			M4	1485	1625	0011	CXB1512-0000- 000F0UM430H		CXB1512-0000- 000F0UM430G			

- Cree maintains a tolerance of ±7% on flux and power measurements, ±0.005 on chromaticity (CCx, CCy) measurements and a tolerance of ±2 on CRI measurements. See the Measurements section (page 26).
- Cree XLamp CXB1512 LED order codes specify only a minimum flux bin and not a maximum. Cree may ship reels in flux bins higher than the minimum specified by the order code without advance notice. Shipments will always adhere to the chromaticity bin restrictions specified by the order code.
- * For 80 CRI minimum LEDs, CRI R9 minimum is 0 with a ±2 tolerance. For 90 CRI minimum LEDs, CRI R9 typical is 60.
- ** Flux values @ 25 °C are calculated and for reference only.

FLUX CHARACTERISTICS, EASYWHITE[®] ORDER CODES AND BINS - 18 V (I_F = 700 mA, T_J = 85 °C) - CONTINUED

Nominal	CF	RI*	Minir	num Lumin	ous Flux		2-Step		3-Step		5-Step
CCT	Min	Тур	Group	Flux (lm) @ 85 °C	Flux (lm) @ 25 °C**	Group	Order Code	Group	Order Code	Group	Order Code
	80		M4	1485	1625	27H	CXB1512-0000- 000F0HM427H	27G	CXB1512-0000- 000F0HM427G		
	80		N2	1590	1739	2/11	CXB1512-0000- 000F0HN227H	276	CXB1512-0000- 000F0HN227G		
2700 K			K2	1200	1313		CXB1512-0000- 000F0UK227H		CXB1512-0000- 000F0UK227G		
	90	92	K4	1290	1411	27H	CXB1512-0000- 000F0UK427H	27G	CXB1512-0000- 000F0UK427G		
			M2	1380 1510 CXB1512-0000- 000F0UM227H				CXB1512-0000- 000F0UM227G			
2200 K	80		M2	1380	1510			22G	CXB1512-0000- 000F0HM222G		

- Cree XLamp CXB1512 LED order codes specify only a minimum flux bin and not a maximum. Cree may ship reels in flux bins higher than the minimum specified by the order code without advance notice. Shipments will always adhere to the chromaticity bin restrictions specified by the order code.
- * For 80 CRI minimum LEDs, CRI R9 minimum is 0 with a ±2 tolerance. For 90 CRI minimum LEDs, CRI R9 typical is 60.
- ** Flux values @ 25 °C are calculated and for reference only.

Cree maintains a tolerance of ±7% on flux and power measurements, ±0.005 on chromaticity (CCx, CCy) measurements and a tolerance of ±2 on CRI measurements. See the Measurements section (page 26).

FLUX CHARACTERISTICS, PREMIUM COLOR ORDER CODES AND BINS - 18 V ($I_F = 700 \text{ mA}, T_J = 85 \degree$ C)

Fidelity

Nominal	CF	{ *	Minir	num Lumin	ous Flux	Typical Luminous		2-Step		
CCT	Min	Тур	Group	Flux (lm) @ 85 °C	Flux (lm) @ 25 °C**	Flux (lm) @ 85 °C	Group	Order Code		
4000 K	95	98	K4	1290	1411	1407	L5A	CXB1512-0000-000F0ZK4L5A		
3500 K	95	98	K2	1200	1313	1355	35H	CXB1512-0000-000F0ZK235H		
3000 K	95	98	K2	1200	1313	1303	30H	CXB1512-0000-000F0ZK230H		
2700 K	95	98	J4	1120	1225	1229	27H CXB1512-0000-000F0ZJ427H			

Specialty

Nominal	C	RI	Minir	num Lumin	ous Flux	Typical Luminous	2-Step		3-Step				
CCT	Min	Тур	Group	Flux (lm) @ 85 °C	Flux (lm) @ 25 °C**	Flux (lm) @ 85 °C	Group	Order Code	Group	Order Code	Group	Order Code	
3100 K	90	92	K4	1290	1411	1502			310	CXB1512-0000- 000F0UK431Q			
3100 K	90	92	M2	1380	1510	1502			310	CXB1512-0000- 000F0UM231Q			
	80		M4	1485	1625	1746	L7B	CXB1512-0000- 000F0HM4L7B					
			J4	1120	1225							CXB1512-0000- 000F0UJ430U	
3000 K	90	92	K2	1200	1313	1502			30Q	CXB1512-0000- 000F0UK230Q	30U	CXB1512-0000- 000F0UK230U	
			K4	1290	1411					CXB1512-0000- 000F0UK430Q		CXB1512-0000- 000F0UK430U	
	95	98	J4	1120	1225	1303	L7C	CXB1512-0000- 000F0ZJ4L7C					

- Cree maintains a tolerance of ±7% on flux and power measurements, ±0.005 on chromaticity (CCx, CCy) measurements and a tolerance of ±2 on CRI measurements. See the Measurements section (page 26).
- Cree XLamp CXB1512 LED order codes specify only a minimum flux bin and not a maximum. Cree may ship reels in flux bins higher than the minimum specified by the order code without advance notice. Shipments will always adhere to the chromaticity bin restrictions specified by the order code.
- * For 80 CRI minimum LEDs, CRI R9 minimum is 0 with a ±2 tolerance. For 90 CRI minimum LEDs, CRI R9 typical is 60.
- ** Flux values @ 25 °C are calculated and for reference only.

FLUX CHARACTERISTICS, EASYWHITE® ORDER CODES AND BINS - 36 V (I_F = 350 mA, T_J = 85 °C)

The following table provides order codes for XLamp CXB1512 LEDs. For a complete description of the order code nomenclature, please see the Bin and Order Code Formats section (page 23).

Nominal	CI	{ *	Minir	num Lumin	ous Flux		2-Step		3-Step		5-Step
CCT	Min	Тур	Group	Flux (lm) @ 85 °C	Flux (lm) @ 25 °C**	Group	Order Code	Group	Order Code	Group	Order Code
			N4	1710	1871						CXB1512-0000- 000N0BN465E
	70		P2	1830	2002					65E	CXB1512-0000- 000N0BP265E
6500 K			P4	1965	2150						CXB1512-0000- 000N0BP465E
	00		N2	1590	1739						CXB1512-0000- 000N0HN265E
	80		N4	1710	1871					65E	CXB1512-0000- 000N0HN465E
			N4	1710	1871						CXB1512-0000- 000N0BN457E
	70		P2	1830	2002					57E	CXB1512-0000- 000N0BP257E
5700 K			P4	1965	2150						CXB1512-0000- 000N0BP457E
	80		N2	1590	1739					57E	CXB1512-0000- 000N0HN257E
	00		N4	1710	1871					57E	CXB1512-0000- 000N0HN457E
			N4	1710	1871						CXB1512-0000- 000N0BN450E
	70		P2	1830	2002					50E	CXB1512-0000- 000N0BP250E
			P4	1965	2150						CXB1512-0000- 000N0BP450E
5000 K	80		N2	1590	1739			50G	CXB1512-0000- 000N0HN250G	50E	CXB1512-0000- 000N0HN250E
	80		N4	1710	1871			50G	CXB1512-0000- 000N0HN450G	JUE	CXB1512-0000- 000N0HN450E
	00	02	M4	1485	1625			50G	CXB1512-0000- 000N0UM450G		
	90 92	92	N2	1590	1739			300	CXB1512-0000- 000N0UN250G		

- Cree maintains a tolerance of ±7% on flux and power measurements, ±0.005 on chromaticity (CCx, CCy) measurements and a tolerance of ±2 on CRI measurements. See the Measurements section (page 26).
- Cree XLamp CXB1512 LED order codes specify only a minimum flux bin and not a maximum. Cree may ship reels in flux bins higher than the minimum specified by the order code without advance notice. Shipments will always adhere to the chromaticity bin restrictions specified by the order code.
- * For 80 CRI minimum LEDs, CRI R9 minimum is 0 with a ±2 tolerance. For 90 CRI minimum LEDs, CRI R9 typical is 60.
- ** Flux values @ 25 °C are calculated and for reference only.

FLUX CHARACTERISTICS, EASYWHITE[®] ORDER CODES AND BINS - 36 V (I_F = 350 mA, T_J = 85 °C) - CONTINUED

Nominal	CF	{ *	Minir	num Lumin	ous Flux		2-Step		3-Step	5-Step		
CCT	Min	Тур	Group	Flux (lm) @ 85 °C	Flux (lm) @ 25 °C**	Group	Order Code	Group	Order Code	Group	Order Code	
			N4	1710	1871						CXB1512-0000- 000N0BN440E	
	70		P2	1830	2002					40E	CXB1512-0000- 000N0BP240E	
			P4	1965	2150						CXB1512-0000- 000N0BP440E	
			N2	1590	1739		CXB1512-0000- 000N0HN240H		CXB1512-0000- 000N0HN240G			
4000 K	80		N4	1710	1871	40H	CXB1512-0000- 000N0HN440H	40G	CXB1512-0000- 000N0HN440G			
			P2	1830	2002		CXB1512-0000- 000N0HP240H		CXB1512-0000- 000N0HP240G			
			M2	1380	1510		CXB1512-0000- 000N0UM240H		CXB1512-0000- 000N0UM240G			
	90	92	M4	1485	1625	40H	CXB1512-0000- 000N0UM440H	40G	CXB1512-0000- 000N0UM440G			
			N2	1590	1739		CXB1512-0000- 000N0UN240H		CXB1512-0000- 000N0UN240G			
			N2	1590	1739		CXB1512-0000- 000N0HN235H	35G	CXB1512-0000- 000N0HN235G			
	80		N4	1710	1871	35H	CXB1512-0000- 000N0HN435H		CXB1512-0000- 000N0HN435G			
3500 K			P2	1830	2002		CXB1512-0000- 000N0HP235H		CXB1512-0000- 000N0HP235G			
3300 K			K4	1290	1411		CXB1512-0000- 000N0UK435H		CXB1512-0000- 000N0UK435G			
	90	92	M2	1380	1510	35H	CXB1512-0000- 000N0UM235H	35G	CXB1512-0000- 000N0UM235G			
			M4	1485	1625		CXB1512-0000- 000N0UM435H		CXB1512-0000- 000N0UM435G			
			M4	1485	1625		CXB1512-0000- 000N0HM430H		CXB1512-0000- 000N0HM430G			
	80		N2	1590	1739	30H	CXB1512-0000- 000N0HN230H	30G	CXB1512-0000- 000N0HN230G			
3000 K	00 K		N4	1710	1871		CXB1512-0000- 000N0HN430H		CXB1512-0000- 000N0HN430G			
5000 K			K4	1290	1411		CXB1512-0000- 000N0UK430H		CXB1512-0000- 000N0UK430G			
	90	92	M2	1380	1510	30H	CXB1512-0000- 000N0UM230H	30G	CXB1512-0000- 000N0UM230G			
			M4	1485	1625		CXB1512-0000- 000N0UM430H		CXB1512-0000- 000N0UM430G			

- Cree maintains a tolerance of ±7% on flux and power measurements, ±0.005 on chromaticity (CCx, CCy) measurements and a tolerance of ±2 on CRI measurements. See the Measurements section (page 26).
- Cree XLamp CXB1512 LED order codes specify only a minimum flux bin and not a maximum. Cree may ship reels in flux bins higher than the minimum specified by the order code without advance notice. Shipments will always adhere to the chromaticity bin restrictions specified by the order code.
- * For 80 CRI minimum LEDs, CRI R9 minimum is 0 with a ±2 tolerance. For 90 CRI minimum LEDs, CRI R9 typical is 60.
- ** Flux values @ 25 °C are calculated and for reference only.

FLUX CHARACTERISTICS, EASYWHITE[®] ORDER CODES AND BINS - 36 V (I_F = 350 mA, T_J = 85 °C) - CONTINUED

Nominal	CF	RI*	Minir	num Lumin	ous Flux		2-Step		3-Step		5-Step
CCT	Min	Тур	Group	Flux (lm) @ 85 °C	Flux (lm) @ 25 °C**	Group	Order Code	Group	Order Code	Group	Order Code
	80		M4	1485	1625	27H	CXB1512-0000- 000N0HM427H	27G	CXB1512-0000- 000N0HM427G		
_	80		N2	1590	1739	2/11	CXB1512-0000- 000N0HN227H	276	CXB1512-0000- 000N0HN227G		
2700 K			K2	1200	1313		CXB1512-0000- 000N0UK227H		CXB1512-0000- 000N0UK227G		
	90	92	K4	1290	1411	27H	CXB1512-0000- 000N0UK427H	27G	CXB1512-0000- 000N0UK427G		
			M2	1380	1510		CXB1512-0000- 000N0UM227H		CXB1512-0000- 000N0UM227G		
2200 K	80		M2	1380	1510			22G	CXB1512-0000- 000N0HM222G		

- Cree maintains a tolerance of ±7% on flux and power measurements, ±0.005 on chromaticity (CCx, CCy) measurements and a tolerance of ±2 on CRI measurements. See the Measurements section (page 26).
- Cree XLamp CXB1512 LED order codes specify only a minimum flux bin and not a maximum. Cree may ship reels in flux bins higher than the minimum specified by the order code without advance notice. Shipments will always adhere to the chromaticity bin restrictions specified by the order code.
- * For 80 CRI minimum LEDs, CRI R9 minimum is 0 with a ±2 tolerance. For 90 CRI minimum LEDs, CRI R9 typical is 60.
- ** Flux values @ 25 °C are calculated and for reference only.

FLUX CHARACTERISTICS, PREMIUM COLOR ORDER CODES AND BINS - 36 V (I_F = 350 mA, T_J = 85 °C)

Fidelity

Nominal	CF	RI*	Minir	num Lumin	ous Flux	Typical Luminous		2-Step		
CCT	Min	Тур	Group	Flux (lm) @ 85 °C	Flux (lm) @ 25 °C**		Group	Order Code		
4000 K	95	98	K4	1290	1411	1407	7 L5A CXB1512-0000-000N0ZK4L5A			
3500 K	95	98	K2	1200	1313	1355	35H	CXB1512-0000-000N0ZK235H		
3000 K	95	98	K2	1200	1313	1303	30H	CXB1512-0000-000N0ZK230H		
2700 K	95	98	J4	1120	1225	1229	9 27H CXB1512-0000-000N0ZJ427H			

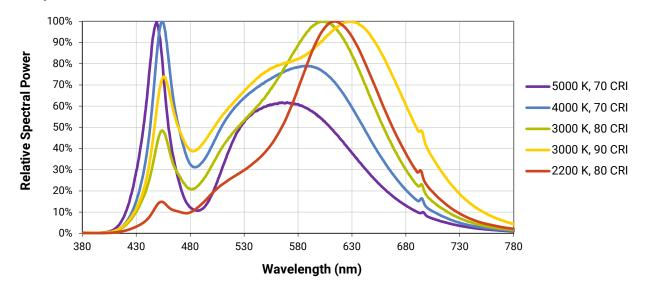
Specialty

Nominal	C	RI	Minir	num Lumin	ous Flux	Typical Luminous			3-Step					
CCT	Min	Тур	Group	Flux (lm) @ 85 °C	Flux (lm) @ 25 °C**	Flux (lm) @ 85 °C	Group	Order Code	Group	Order Code	Group	Order Code		
3100 K	90	92	K4	1290	1411	1502			210	CXB1512-0000- 000N0UK431Q				
3100 K	90	92	M2	1380	1510	1502			31Q	CXB1512-0000- 000N0UM231Q				
	80		M4	1485	1625	1746	L7B	CXB1512-0000- 000N0HM4L7B						
			J4	1120	1225							CXB1512-0000- 000N0UJ430U		
3000 K	90	92	K2	1200	1313	1502			30Q	CXB1512-0000- 000N0UK230Q	30U	CXB1512-0000- 000N0UK230U		
			K4	1290	1411					CXB1512-0000- 000N0UK430Q		CXB1512-0000- 000N0UK430U		
	95	98	J4	1120	1225	1303	L7C	CXB1512-0000- 000N0ZJ4L7C						

- Cree maintains a tolerance of ±7% on flux and power measurements, ±0.005 on chromaticity (CCx, CCy) measurements and a tolerance of ±2 on CRI measurements. See the Measurements section (page 26).
- Cree XLamp CXB1512 LED order codes specify only a minimum flux bin and not a maximum. Cree may ship reels in flux bins higher than the minimum specified by the order code without advance notice. Shipments will always adhere to the chromaticity bin restrictions specified by the order code.
- * For 80 CRI minimum LEDs, CRI R9 minimum is 0 with a ±2 tolerance. For 90 CRI minimum LEDs, CRI R9 typical is 60.
- ** Flux values @ 25 °C are calculated and for reference only.

RELATIVE SPECTRAL POWER DISTRIBUTION, EASYWHITE®

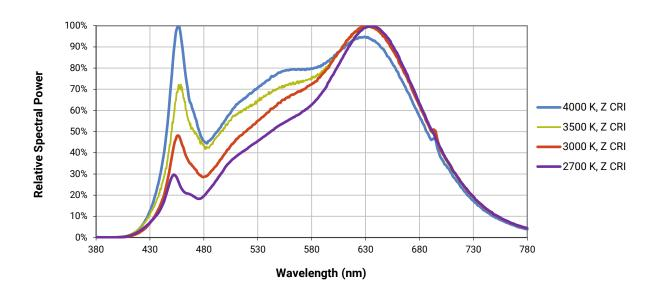
The following graphs are the result of a series of pulsed measurements at 700 mA for the 18-V CXB1512 LED and 350 mA for the 36-V CXB1512 LED and T₁ = 85 °C.



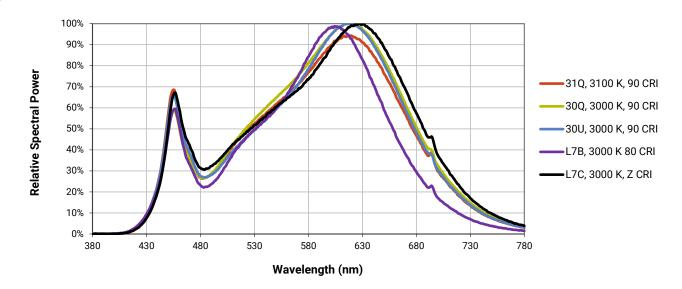
RELATIVE SPECTRAL POWER DISTRIBUTION, PREMIUM COLOR

The following graphs are the result of a series of pulsed measurements at 700 mA for the 18-V CXB1512 LED and 350 mA for the 36-V CXB1512 LED and T_i = 85 $^{\circ}$ C

Fidelity



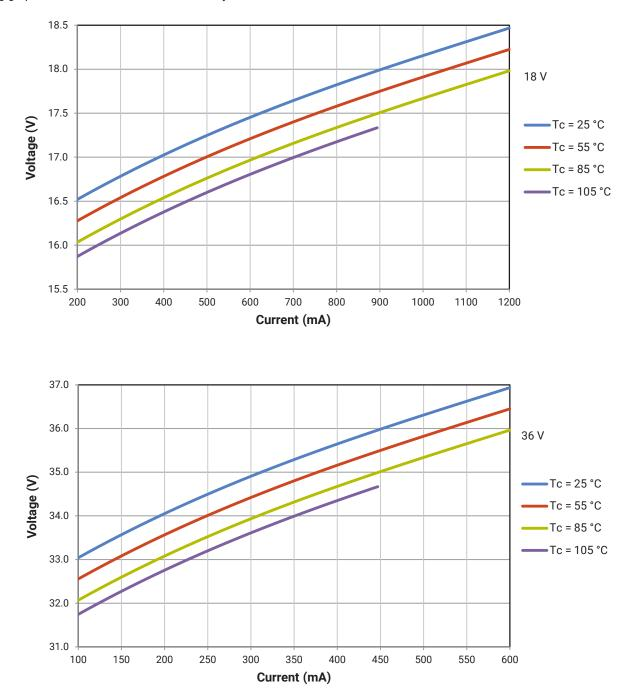
Specialty



CREE 🔶

ELECTRICAL CHARACTERISTICS

The following graphs are the result of a series of steady-state measurements.



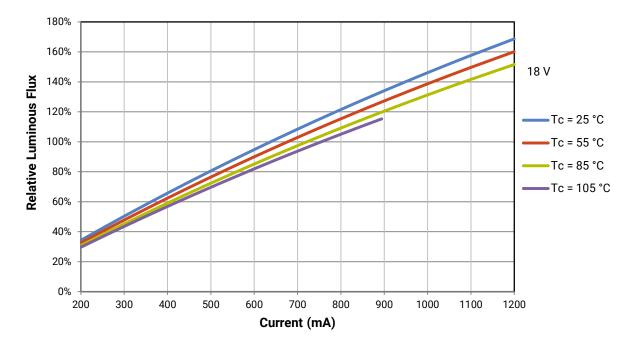


RELATIVE LUMINOUS FLUX

The relative luminous flux values provided below are the ratio of:

- · Measurements of CXB1512 at steady-state operation at the given conditions, divided by
- Flux measured during binning, which is a pulsed measurement at 700 mA at T_J = 85 °C for the 18-V CXB1512 LED.

Using the 18-V CXB1512 LED as an example, at steady-state operation of Tc = 25 °C, $I_F = 800$ mA, the relative luminous flux ratio is 120% in the chart below. A CXB1512 LED that measures 1290 Im during binning will deliver 1548 Im (1290 * 1.2) at steady-state operation of Tc = 25 °C, $I_F = 800$ mA.

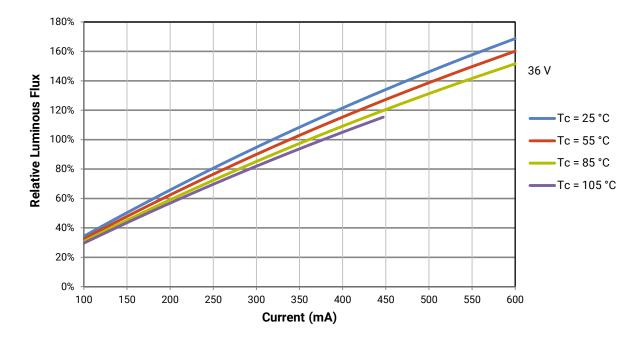


RELATIVE LUMINOUS FLUX - CONTINUED

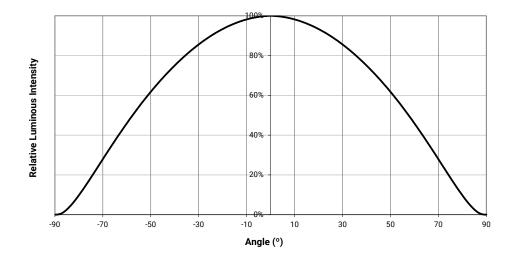
The relative luminous flux values provided below are the ratio of:

- · Measurements of CXB1512 at steady-state operation at the given conditions, divided by
- Flux measured during binning, which is a pulsed measurement at 350 mA at T_J = 85 °C for the 36-V CXB1512 LED.

Using the 36-V CXB1512 LED as an example, at steady-state operation of Tc = 25 °C, $I_F = 400$ mA, the relative luminous flux ratio is 120% in the chart below. A CXB1512 LED that measures 1290 Im during binning will deliver 1548 Im (1290 * 1.2) at steady-state operation of Tc = 25 °C, $I_F = 400$ mA.



TYPICAL SPATIAL DISTRIBUTION



PERFORMANCE GROUPS - BRIGHTNESS (18 V, $I_F = 700 \text{ mA}$; 36 V, $I_F = 350 \text{ mA}$, $T_J = 85 \text{ °C}$)

XLamp CXB1512 LEDs are tested for luminous flux and placed into one of the following bins.

Group Code	Minimum Luminous Flux	Maximum Luminous Flux
J4	1120	1200
K2	1200	1290
K4	1290	1380
M2	1380	1485
M4	1485	1590
N2	1590	1710
N4	1710	1830
P2	1830	1965
P4	1965	2100
Q2	2100	2260



EASYWHITE® PERFORMANCE GROUPS - CHROMATICITY (T_j = 85 °C)

XLamp CXB1512 LEDs are tested for chromaticity and placed into one of the regions defined by the following bounding coordinates.

EasyWhite Color Temperatures – 2-Step				
Code	ССТ	x	у	
	1000 1/	0.3777	0.3739	
40H		0.3797	0.3816	
40H	4000 K	0.3861	0.3855	
		0.3838	0.3777	
		0.4022	0.3858	
35H	3500 K	0.4053	0.3942	
300		0.4125	0.3977	
		0.4091	0.3891	
	3000 K	0.4287	0.3975	
30H		0.4328	0.4064	
3011		0.4390	0.4086	
		0.4347	0.3996	
	2700 K	0.4524	0.4048	
27H		0.4574	0.4140	
2/11		0.4633	0.4154	
		0.4581	0.4062	

EasyWhite Color Temperatures – 3-Step Ellipse						
Bin Code CCT	Center Point		Major Axis	Minor Axis	Rotation Angle	
Bill Code		x	У	а	b	(°)
50G	5000 K	0.3447	0.3553	0.00840	0.00312	65.0
40G	4000 K	0.3818	0.3797	0.00939	0.00402	53.7
35G	3500 K	0.4073	0.3917	0.00927	0.00414	54.0
30G	3000 K	0.4338	0.4030	0.00834	0.00408	53.2
27G	2700 K	0.4577	0.4099	0.00834	0.00420	48.5
22G	2200 K	0.5066	0.4158	0.00980	0.00480	45.5

EasyWhite Color Temperatures – 5-Step Ellipse						
Bin Code CCT	Center Point		Major Axis	Minor Axis	Rotation Angle	
Dill Code		x	у	а	b	(°)
65E	6500 K	0.3123	0.3282	0.01110	0.00550	61.0
57E	5700 K	0.3287	0.3417	0.01230	0.00600	72.0
50E	5000 K	0.3447	0.3553	0.01400	0.00520	65.0
40E	4000 K	0.3818	0.3797	0.01565	0.00670	53.7

PREMIUM COLOR PERFORMANCE GROUPS - CHROMATICITY (T_J = 85 °C)

XLamp CXB1512 LEDs are tested for chromaticity and placed into one of the regions defined by the following bounding coordinates.

Fidelity

EasyWhite Color Temperatures – 2-Step				
Code	Code CCT		у	
	4000 K	0.3764	0.3711	
L5A		0.3784	0.3787	
LJA	4000 K	0.3847	0.3826	
		0.3825	0.3748	
	3500 K	0.4022	0.3858	
35H		0.4053	0.3942	
300		0.4125	0.3977	
		0.4091	0.3891	
	3000 K	0.4287	0.3975	
30H		0.4328	0.4064	
300		0.4390	0.4086	
		0.4347	0.3996	
	2700 K	0.4524	0.4048	
27H		0.4574	0.4140	
2/П		0.4633	0.4154	
		0.4581	0.4062	

Specialty

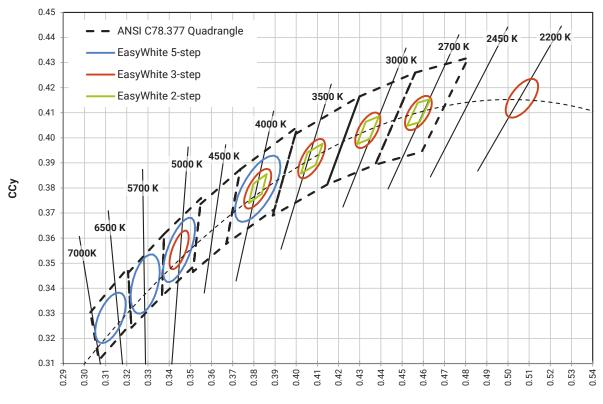
EasyWhite Color Temperatures – 2-Step					
Code	ССТ	x	у		
	3000 K	0.4263	0.3848		
L7B		0.4296	0.3916		
L/B		0.4361	0.3938		
		0.4326	0.3868		
L7C	3000 K	0.4192	0.3754		
		0.4224	0.3823		
		0.4291	0.3847		
		0.4257	0.3777		

EasyWhite Color Temperatures – 3-Step Ellipse						
Bin Code CCT		Center Point		Major Axis	Minor Axis	Rotation Angle
	x	у	а	b	(°)	
31Q	3100 K	0.4236	0.3888	0.00848	0.00455	50.3
30Q	3000 K	0.4305	0.3935	0.00834	0.00408	53.2
30U	3000 K	0.4274	0.3837	0.00834	0.00408	53.2

Copyright © 2015-2020 Cree, Inc. All rights reserved. The information in this document is subject to change without notice. Cree®, the Cree logo, XLamp® and EasyWhite® are registered trademarks of Cree, Inc. UL® and the UR logo are registered trademarks of UL LLC.

CREE 🔶

CREE EASYWHITE® BINS PLOTTED ON THE 1931 CIE COLOR SPACE (T_j = 85 °C)



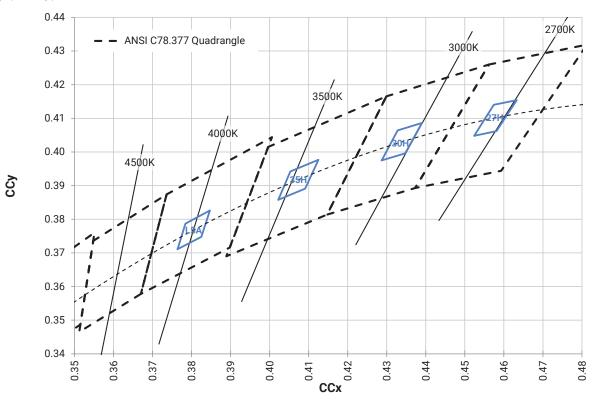
CCx

XLAMP[®] CXB1512 LED

CREE 🔶

CREE PREMIUM COLOR BINS PLOTTED ON THE 1931 CIE COLOR SPACE (T_j = 85 °C)

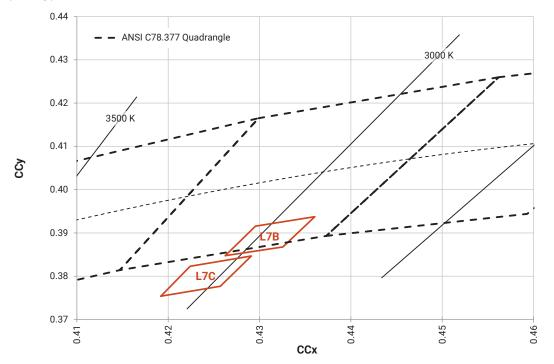
Fidelity (2-step)



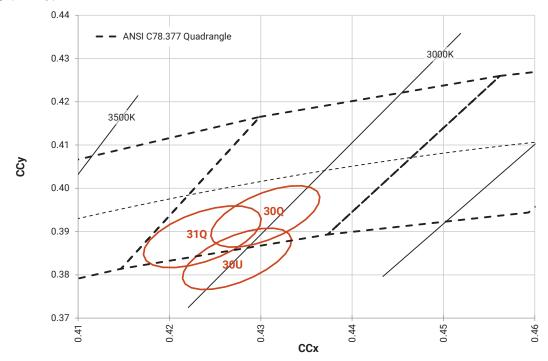
CREE PREMIUM COLOR BINS PLOTTED ON THE 1931 CIE COLOR SPACE (T₁ = 85 °C) - CONTINUED

Speciality (2-step)

CREE 🔶



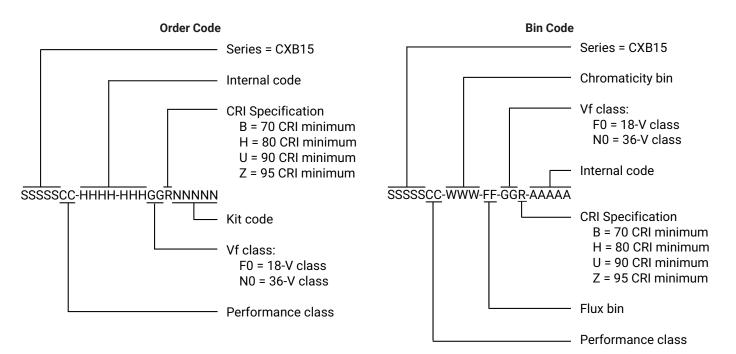
Speciality (3-step)



CREE 🔶

BIN AND ORDER CODE FORMATS

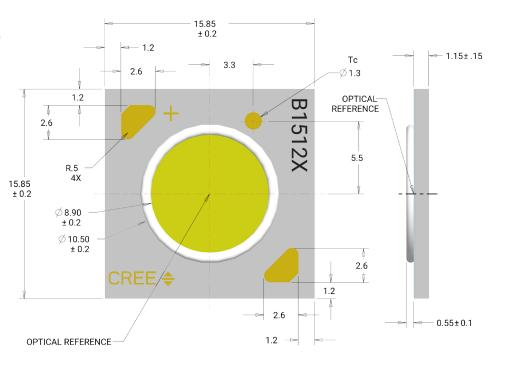
Bin codes and order codes are configured as follows:



MECHANICAL DIMENSIONS

Dimensions are in mm. Tolerances unless otherwise specified: \pm .13 x° \pm 1°

Meaning of B1512X B1512F = 18-V CXB1512 B1512N = 36-V CXB1512

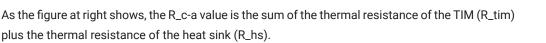


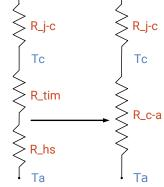
THERMAL DESIGN

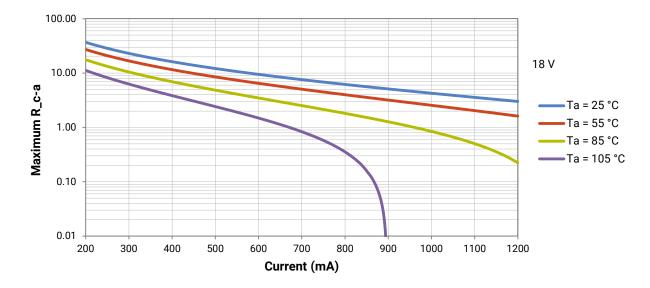
The CXB family of LED arrays can include over a hundred different LED die inside one package, and thus over a hundred different junction temperatures (T_j). Cree has intentionally removed junction-temperature-based operating limits and replaced the commonplace maximum T_j calculations with maximum ratings based on forward current (I_F) and case temperature (Tc). No additional calculations are required to ensure that the CXB LED is being operated within its designed limits. LES temperature measurement provides additional verification of good thermal design. Please refer to page 3 for the Operating Limit specifications.

There is no need to calculate for T_J inside the package, as the thermal management design process, specifically from T_{SP} to ambient (T_a), remains identical to any other LED component. For more information on thermal management of Cree XLamp LEDs, please refer to the Thermal Management application note. For CXB soldering recommendations and more information on thermal interface materials (TIM), LES temperature measurement, and connection methods, please refer to the Cree XLamp CX Family LEDs soldering and handling document. The CX Family LED Design Guide provides basic information on the requirements to use Cree XLamp CXB LEDs successfully in luminaire designs.

To keep the CXB1512 LED at or below the maximum rated Tc, the case to ambient temperature thermal resistance (R_c-a) must be at or below the maximum R_c-a value shown on the following graphs, depending on the operating environment. The y-axis in the graphs is a base 10 logarithmic scale.

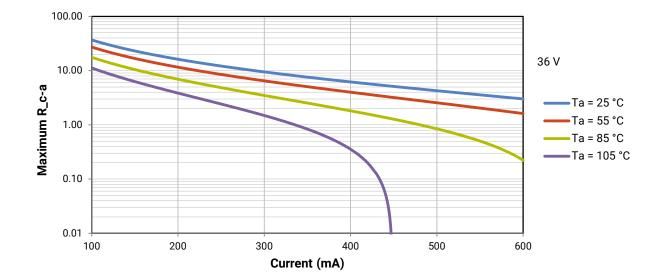








THERMAL DESIGN - CONTINUED



NOTES

Measurements

The luminous flux, radiant power, chromaticity, forward voltage and CRI measurements in this document are binning specifications only and solely represent product measurements as of the date of shipment. These measurements will change over time based on a number of factors that are not within Cree's control and are not intended or provided as operational specifications for the products. Calculated values are provided for informational purposes only and are not intended or provided as specifications.

Pre-Release Qualification Testing

Please read the LED Reliability Overview for details of the qualification process Cree applies to ensure long-term reliability for XLamp LEDs and details of Cree's pre-release qualification testing for XLamp LEDs.

Lumen Maintenance

Cree now uses standardized IES LM-80-08 and TM-21-11 methods for collecting long-term data and extrapolating LED lumen maintenance. For information on the specific LM-80 data sets available for this LED, refer to the public LM-80 results document.

Please read the Long-Term Lumen Maintenance application note for more details on Cree's lumen maintenance testing and forecasting. Please read the Thermal Management application note for details on how thermal design, ambient temperature, and drive current affect the LED junction temperature.

RoHS Compliance

The levels of RoHS restricted materials in this product are below the maximum concentration values (also referred to as the threshold limits) permitted for such substances, or are used in an exempted application, in accordance with EU Directive 2011/65/EC (RoHS2), as implemented January 2, 2013. RoHS Declarations for this product can be obtained from your Cree representative or from the Product Ecology section of the Cree website.

REACh Compliance

REACh substances of very high concern (SVHCs) information is available for this product. Since the European Chemical Agency (ECHA) has published notice of their intent to frequently revise the SVHC listing for the foreseeable future, please contact a Cree representative to insure you get the most up-to-date REACh Declaration. REACh banned substance information (REACh Article 67) is also available upon request.

UL® Recognized Component

This product meets the requirements to be considered a UL Recognized Component with Level 4 enclosure consideration. The LED package or a portion thereof has been investigated as a fire and electrical enclosure per ANSI/UL 8750.

Vision Advisory

WARNING: Do not look at an exposed lamp in operation. Eye injury can result. For more information about LEDs and eye safety, please refer to the LED Eye Safety application note.

PACKAGING

Cree CXB1512 LEDs are packaged in trays of 20. Five trays are sealed in an anti-static bag and placed inside a carton, for a total of 100 LEDs per carton. Each carton contains 100 LEDs from the same performance bin.

Dimensions are in inches. Tolerances: \pm .13 x° \pm 1°

