

date 08/21/2012

page 1 of 4

DESCRIPTION: MEDICAL AC-DC POWER SUPPLY SERIES: ETMA 30W

FEATURES

- up to 30 W power
- universal input (90~264 Vac)
- single regulated output from 5~24V
- over voltage and short circuit protections
- full medical safety approvals
- level V efficiency
- custom designs available





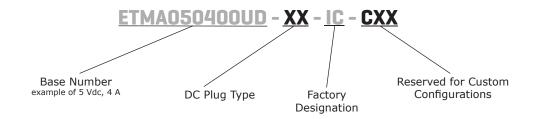




MODEL	output voltage (Vdc)	output current max (A)	output power max (W)	ripple and noise¹ max (mVp-p)	efficiency level
ETMA050400	5	4	20	50	V
ETMA090300	9	3	27	90	V
ETMA120250	12	2.5	30	120	V
ETMA150200	15	2	30	150	V
ETMA180165	18	1.65	30	180	V
ETMA240125	24	1.25	30	240	V

^{1.} at full load, 100 \sim 240 Vac input, 20 MHz bandwidth oscilloscope, each output terminated with a 10 μ F aluminum electrolytic and 0.1 μ F ceramic capacitors.

PART NUMBER KEY



INPUT

parameter	conditions/description	min	typ	max	units
voltage		90		264	Vac
frequency		47		63	Hz
input current				0.6	А
inrush current	at 240 Vac			50	А
no load power consumption				0.3	W

OUTPUT

	Cyp	max	units
	±1		%
	±6		%
	±4		%
	±3		%
±1 ±6 ±4		%	
	±2		%
	16		ms
	70		kHz
	±0.05		%/°C
		±6 ±4 ±3 ±2 ±2 16 70	±6 ±4 ±3 ±2 ±2 16 70

PROTECTIONS

parameter	conditions/description
over voltage protection	TVS component to clamp
short circuit protection	continuous, auto restart

SAFETY & COMPLIANCE

parameter	conditions/description	min	typ	max	units
isolation voltage	input to output			5,656	Vdc
safety approvals	IEC 60601-1, EN 60601-1, UL 60601-1				
EMI/EMC	EN 55011, EN 60601-1-2, EN 61000-3-(2,3)				
MTBF	at 25°C, 115 Vac, per MIL-HDBK-217F	300,000			hours
RoHS compliant	yes				

ENVIRONMENTAL

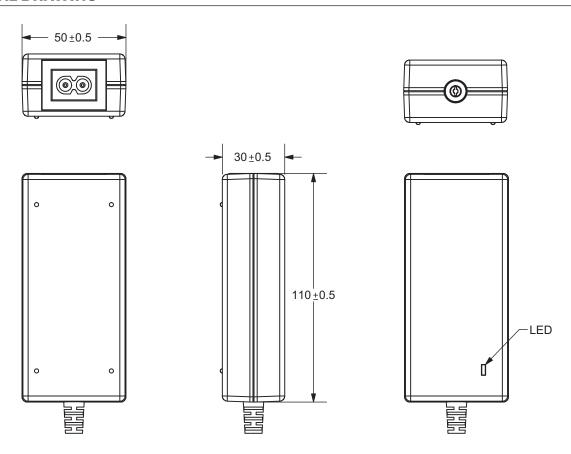
parameter	conditions/description	min	typ	max	units
operating temperature		0		40	°C
storage temperature		-20		85	°C
humidity	non-condensing			93	%

^{1.} measured from 100 \sim 240 Vac, full load 2. measured from 60% to full load and from 60 \sim 20% load (60% $\pm40\%$ load)

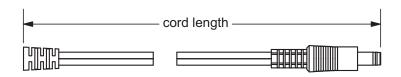
MECHANICAL

parameter	conditions/description	min	typ	max	units
dimensions	4.331 x 1.969 x 1.181 (110 x 50 x 30 mm)				inch
input plug	IEC320 / C8				
weight			220		g

MECHANICAL DRAWING



DC CORD



	Α	В	С	Unit
P5/P5R	5.5	2.1	9.5	mm
P6/P6R	5.5	2.5	9.5	mm

MODEL NO.	CABLE GAUGE	CORD LENGTH
ETMA050400	18 AWG	720 mm ±50
ETMA090300	18 AWG	1,220 mm ±50
ETMA120250	18 AWG	1,800 mm ±50
ETMA150200	18 AWG	1,800 mm ±50
ETMA180165	18 AWG	1,800 mm ±50
ETMA240125	18 AWG	1,800 mm ±50

REVISION HISTORY

rev.	description	date
1.0	initial release	12/02/2011
1.01	updated P7/P7R B dimension	03/23/2012
1.02	V-Infinity branding removed	08/21/2012

The revision history provided is for informational purposes only and is believed to be accurate.



Headquarters 20050 SW 112th Ave. Tualatin, OR 97062 800.275.4899

Fax 503.612.2383 cui.com techsupport@cui.com

This device complies with part 15 of the FCC Rules. Operation is subject to the following two conditions:

- (1) This device may not cause harmful interference, and
- (2) this device must accept any interference received, including interference that may cause undesired operation.

CUI offers a one (1) year limited warranty. Complete warranty information is listed on our website.

CUI reserves the right to make changes to the product at any time without notice. Information provided by CUI is believed to be accurate and reliable. However, no responsibility is assumed by CUI for its use, nor for any infringements of patents or other rights of third parties which may result from its use.

CUI products are not authorized or warranted for use as critical components in equipment that requires an extremely high level of reliability. A critical component is any component of a life support device or system whose failure to perform can be reasonably expected to cause the failure of the life support device or system, or to affect its safety or effectiveness.

Mouser Electronics

Authorized Distributor

Click to View Pricing, Inventory, Delivery & Lifecycle Information:

CUI Inc.:

ETMA240125UD-P5RP-IC ETMA240125UD-P6P-IC ETMA240125UD-P6RP-IC ETMA180165UD-P6P-IC ETMA180165UD-P5P-IC ETMA180165UD-P5P-IC ETMA180165UD-P5RP-IC