

06/20/2017

page 1 of 5

#### **SERIES:** ETMA 200W U **DESCRIPTION: MEDICAL AC-DC POWER SUPPLY**

#### **FEATURES**

- up to 200 W power
- universal input (90~264 Vac)
- single regulated output from 12~48 V
- over voltage, overload and short circuit protections
- medical 60601-1 4th edition safety approvals
- designed for 2 x MOPP applications
- active PFC
- level V efficiency
- custom designs available

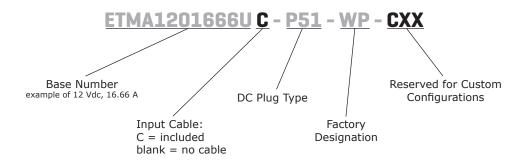




MODEL	output voltage	output current	output power	ripple¹	efficiency level
	(Vdc)	max (A)	max (W)	<b>max</b> (mVp-p)	
ETMA1201666U	12	16.66	200	240	V
ETMA1601250U	16	12.5	200	300	V
ETMA1901053U	19	10.53	200	300	V
ETMA2001000U	20	10	200	300	V
ETMA240833U	24	8.33	200	300	V
ETMA360555U	36	5.55	200	300	V
ETMA480416U	48	4.16	200	300	V

Notes: 1. At full load,  $100 \sim 240$  Vac input, 20 MHz bandwidth oscilloscope, each output terminated with  $10 \, \mu F$  aluminum electrolytic and  $0.1 \, \mu F$  ceramic capacitors.

#### **PART NUMBER KEY**



date 06/20/2017 | page 2 of 5

## **INPUT**

parameter	conditions/description	min	typ	max	units
voltage		90		264	Vac
frequency		47		63	Hz
current	at 90 Vac, 60 Hz			3	А
inrush current	at 230 Vac, cold start			150	А
no load power consumption				0.5	W

## **OUTPUT**

parameter	conditions/description	min	typ	max	units
line regulation			±1		%
load regulation			±5		%
hold-up time	at 115 Vac	16			ms
temperature coefficient			±0.05		%/°C

# **PROTECTIONS**

parameter	conditions/description			
	12 V output	110	133	%
	16, 20 V outputs	110	130	%
over voltage protection	19 V output	111	137	%
	24, 36 V outputs	110	125	%
	48 V output	110	120	%
overload protection	shutdown and auto restart	110	160	%
short circuit protection	continuous, auto restart			

## **SAFETY & COMPLIANCE**

parameter	conditions/description	min	typ	max	units
isolation voltage	input to output for 2 seconds input to frame ground for 2 seconds			5,656 2,121	Vdc Vdc
insulation resistance	input to output, at 500 Vdc input to frame ground, at 500 Vdc	20 20			MΩ MΩ
safety approvals	medical UL/cUL (UL 60601-1), EN 60601-1, I	EC 60601-1 4th edit	ion		
EMI/EMC	FCC 47 CFR Part 18, CE, EN 61000-3-(2, 3), EN 55011, IEC 61000-4-(2, 3, 4, 5, 6, 8, 11)				
leakage current	earth, at 264 Vac enclosure, at 264 Vac		190 10	300 100	μΑ μΑ
MTBF	at 25°C, max. load	140,000			hours
RoHS compliant	yes				

## **ENVIRONMENTAL**

parameter	conditions/description	min	typ	max	units
operating temperature		0		50	°C
storage temperature		-10		70	°C
humidity	non-condensing	20		90	%

CUI Inc | SERIES: ETMA 200W U | DESCRIPTION: MEDICAL AC-DC POWER SUPPLY

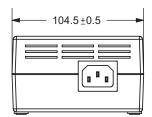
date 06/20/2017 | page 3 of 5

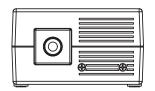
## **MECHANICAL**

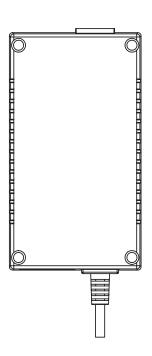
parameter	conditions/description	min	typ	max	units
dimensions	7.42 x 4.11 x 2.36 (188.5 x 104.5 x 60 mm)				inch
input plug	IEC320 / C14				
weight			1.06		kg

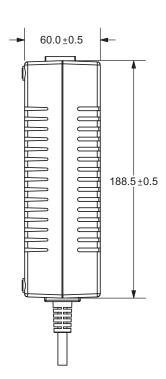
# **MECHANICAL DRAWING**

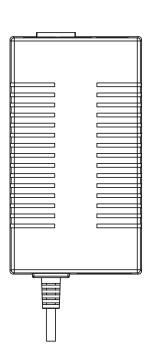
units: mm



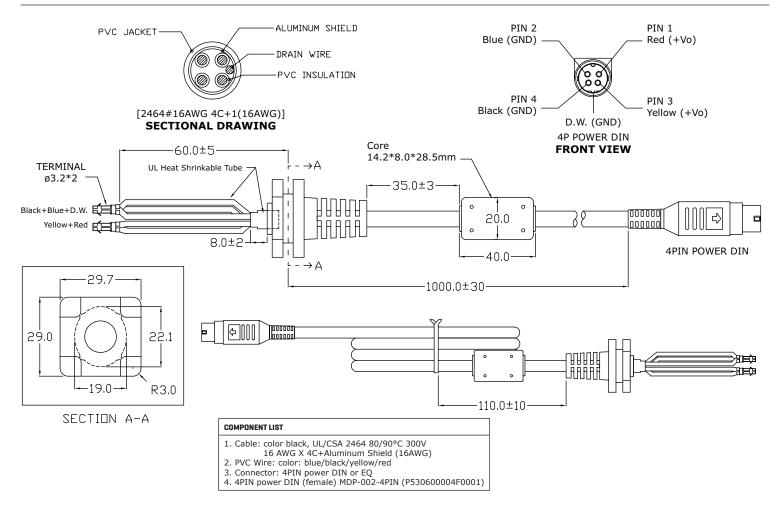




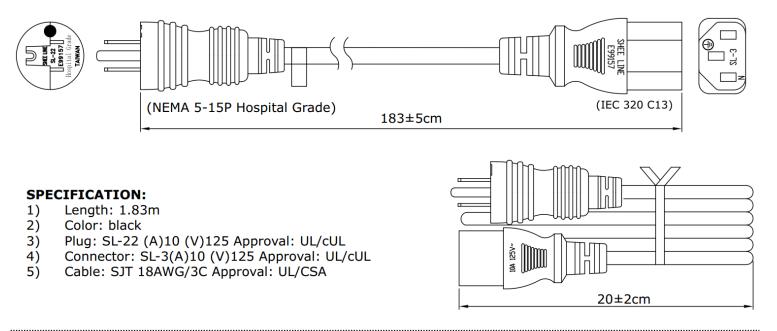




#### DC CORD



#### **AC CORD**



#### **REVISION HISTORY**

rev.	description	date
1.0	initial release	03/05/2012
1.01	V-Infinity branding removed, safety and EMI/EMC data updated	08/13/2012
1.02	replaced TUV approval with Nemko	09/04/2013
1.03	updated to medical 60601-1 4th edition	06/20/2017

The revision history provided is for informational purposes only and is believed to be accurate.



Headquarters 20050 SW 112th Ave. Tualatin, OR 97062 800.275.4899

Fax 503.612.2383 cui.com techsupport@cui.com

This device complies with part 15 of the FCC Rules. Operation is subject to the following two conditions:

- (1) This device may not cause harmful interference, and
- (2) this device must accept any interference received, including interference that may cause undesired operation.

CUI offers a two (2) year limited warranty. Complete warranty information is listed on our website.

CUI reserves the right to make changes to the product at any time without notice. Information provided by CUI is believed to be accurate and reliable. However, no responsibility is assumed by CUI for its use, nor for any infringements of patents or other rights of third parties which may result from its use.

CUI products are not authorized or warranted for use as critical components in equipment that requires an extremely high level of reliability. A critical component is any component of a life support device or system whose failure to perform can be reasonably expected to cause the failure of the life support device or system, or to affect its safety or effectiveness.