

## **SERIES 62H**

# **High Torque, Concentric Shaft**



## **FEATURES**

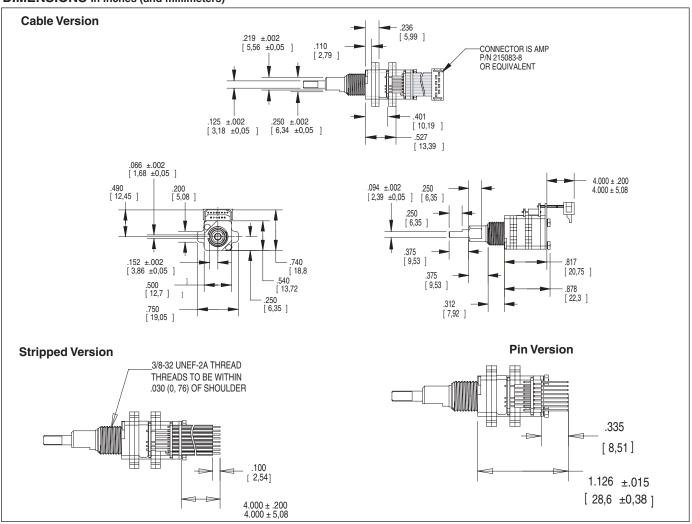
- High Rotational Torque Provides Positive Tactile Feedback
- · Optically Coupled for More than a Million Cycles
- Optional Integral Pushbutton
- Compatible with CMOS, TTL and **HCMOS** Logic
- Available in 8,12 and 16 Detent **Positions**
- · Choice of Cable Length and Terminations

## **APPLICATIONS**

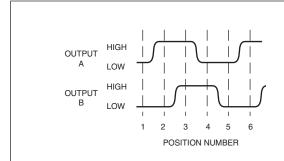
Avionics



## **DIMENSIONS** In inches (and millimeters)



## **WAVEFORM AND TRUTH TABLE**

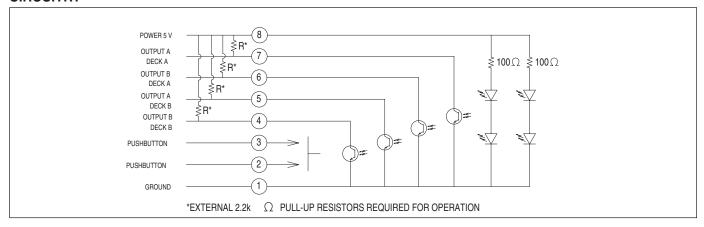


Clockwise Rotation		
Position	Output A	Output B
1		
2	•	
3	•	•
4		•

Indicates logic high; blank indicates logic low. Code repeats every 4 positions.



#### **CIRCUITRY**



## **SPECIFICATIONS**

**Pushbutton Switch Ratings** 

Rating: at 5 Vdc, 10 mA, resistive Contact Resistance: less than 10 ohms

(TTL or CMOS compatible) Pushbutton Life: 3 million actuations

minimum

Voltage Breakdown: 250 Vac between

mutually insulated parts

Contact Bounce: less than 4 mS at make

and less than 10 mS at break Actuation Force: 1100 ±300g Shaft Travel: .020±.010 inch

### **Encoder Ratings**

Coding: 2-bit quadrature coded output Operating Voltage: 5.0 ±.25 Vdc Supply Current: 50 mA maximum@5.0 Vdc

Logic Output Characterisitics: Logic High: 3.0 Vdc minimum Logic Low: 1.0 Vdc maximum

Mechanical Life: 1,000,000 cycles minimum (One cycle is a rotation through all positions

and a full return)

Minimum Sink Current: 2.0 mA for 5 Vdc Power Consumption: 150mW maximum Output: open collector phototransistor Logic Rise and Fall Times: less than 30 mS

maximum

Operating Torque: 5.0 in-oz +/- 1.5 in-oz

initial

Shaft Push Out Force: 45 lbs minimum Mounting Torque: 15 in-lbs maximum Terminal Strength: 15 lbs cable pull-out force

Operating Speed: 100 RPM maximum

## **Environmental Ratings**

Operating Temperature Range: -40°C to 85°C

Storage Temperature Range: -55°C to 100°C Vibration Resistance: Harmonic motion with

amplitude of 15G, within a varied 10 to 2000

Hz frequency for 12 hours Mechanical Shock: Test 1: 100G, 6 mS, half

sine, 12.3 ft/s; Test 2: 100G, 6 mS, sawtooth, 9.7 ft/s

Relative Humidity: 90-95% at 40°C for 96

## **Materials and Finishes**

Code Housing: Reinforced thermoplastic

Shafts: Stainless Steel

Bushing: Zinc casting

Pushbutton Actuator: Zvtel 70G33L Shaft Retaining Rings: Stainless steel

Detent Spring: Stainless steel **Detent Ball:** Stainless steel **Detent Section:** Hiloy 610

Printed Circuit Boards: NEMA grade FR-4

gold over nickel or palladium Terminals: Brass, tin-plated

Mounting Hardware: One brass, nickel-plated nut and stainless steel lockwasher supplied with each switch. (Nut is 0.094 inches thick by

0.433 inches across flats) Rotor: Thermoplastic

Pushbutton Dome: Stainless steel Phototransistor: Planar Silicon NPN Infrared Emitter: Gallium aluminum

arsenide

Flex Cable: 28 AWG, stranded/top coated wire, PVC coated on .050 or .100" centers

(cabled version)

Header Pins: Brass, tin-plated Spacer: Hiloy 610

Shim: Stainless Steel

Backplate/Strain Relief: Stainless steel

Lockwashers: Stainless steel Hex Nuts: Stainless steel Studs: Stainless steel

# ORDERING INFORMATION

