




Security Contacts Product Catalog

INVENTED and DESIGNED to address the undetected breaches of security that could occur when using easily exploitable and fragile reed switch sensors, MAGNASPHERE'S award-winning and patented technology is virtually unbeatable and unbreakable.

For more product information, visit magnasphere.com or call 262-347-0711

Contacts made with Magnasphere Technology are Superior to reed switch contacts

"Most people don't realize how easy it is for an intruder to defeat a reed switch security system contact and evade detection," said Rick Kirschman, President of MAGNASPHERE Corp. "Magnets are the kryptonite to the common reed switch. If a rogue magnet was placed within range of a reed switch contact, an intruder could enter almost any home undetected without triggering an alarm. How safe are you really if your home security system can be defeated with a simple magnet?"



Invented by Dr. Randall Woods, the MAGNASPHERE® high security switch was designed to address the undetected breaches of security that could occur while using reed switch based home security system contacts. "When my neighbor's home got robbed and the alarm didn't go off, I wanted to know why," said Dr. Woods. "I soon discovered the reed switch security flaw and set out to design a more secure switch technology that would do the job that I thought the reed switch contact was supposed to do."

The US Government demanded a more effective countermeasure to protect its highest classified areas. While these Magnasphere defeat resistant HSS devices are now commonly used to detect breaches in high security facilities, their higher cost and large size made them an impractical security solution for most residential applications. Resistant to external magnetic defeat tampering, virtually unbreakable, and contact-weld resistant, MAGNASPHERE's patented "reed switch free" technology provides the absolute highest level of intrusion detection available to any security system owner today. In fact, MAGNASPHERE's MSS series provides the same level of external magnetic defeat protection found in the Federal Government's most secure installations, but at a fraction of the cost and size.

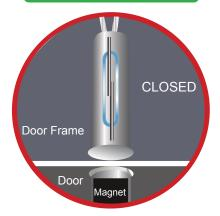
Reed vs.MAGNASPHERE®



Security contacts are made with a decades-old technology called the Reed switch.

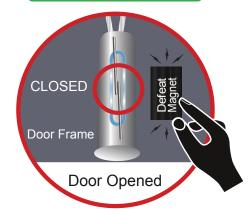
Reed switches have three inherent weaknesses when used in security contacts: (1) Easily defeated with magnets, (2) Prone to permanent contact weld failure (from lightning and power surges), and (3) fragile (made mostly of glass, they are subject to damage even when packaged as security contacts).

SECURE: NO ALARM



Reed contacts operate on magnetic fields. Most contacts are Closed in the secure position (Closed Loop) when the door is closed and the magnet is near the switch.

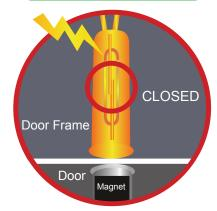
FAILED: NO ALARM



Introducing a defeat magnet OUTSIDE the door will keep the reed contacts closed, allowing an intruder to enter without alerting the security system. They FAIL SECURE.

Reed switch contacts are globally magnetic: they will respond to the strongest magnetic field anywhere around the contact — not solely to the door magnet. When compromised, reed contacts will still send secure signals.

NO ALARM



When closed reed contacts are exposed to power surges such as lightning strikes, they are prone to permanent contact welding.

FAILED: NO ALARM



Once contacts have welded closed, they remain in that state though the door is open. They FAIL SECURE.

Reed contacts operate by magnetic induction, so they are not attracted to the door magnet.

Reed vs. MAGNASPHERE®

The patented, award-winning MAGNASPHERE switch technology was designed as a security device which over comes the deficiencies of reed contacts. The MAGNASPHERE

switch is (1) Resistant to magnetic defeat and tamper,(2) Resistant to permanent contact welding from lightning and power surges, and (3) Robust, all metal welded construction is virtually unbreakable.

SECURE: NO ALARM



MAGNASPHERE security sensors' magnet ball contact is open in the secure position (Open Loop) when the door is closed and the door magnet is near the switch.



MAGNASPHERE's contact is a spherical magnet and operates in a defined activation zone directed toward the door magnet.

A defeat magnet introduced OUTSIDE the door will have no effect on the ball contact. When the door is opened, the contact will close, and the SYSTEM WILL ALARM.



NO ALARM



MAGNASPHERE Security Sensors are highly resistant to contact welding from power surges and lightning strikes.





Because the magnet ball contact will not weld, when the door is opened the contact will close and the SYSTEM WILL ALARM.



Underwriters Laboratories Testing Criteria UL-634 Connectors and Switches for Use with Burgular-Alarm Systems

There are 40 standards that must be met to achieve listing to UL-634, which covers basic contacts, including Balanced Magnetic Switches, defined by UL-634 Section 3, Glossary, as: 3.2 BALANCED MAGNETIC SWITCH (BMS) - A switch that is constructed in such a manner or that includes additional components that increase resistance to magnetic, electrical and mechanical tampering or defeat.

It should be noted that while devices made with BMS provide "higher security" than standard contacts, they are not considered HIGH SECURITY CONTACTS until criteria listed below is met.

In addition, there are 8 testing criteria that must be met to achieve UL-634 Level 1 HIGH SECURITY. They are included in these categories:

- Mechanical Protection Against Tampering
- Electrical Protection Against Tampering
- Compromise Test Mechanical and Mercury Switches
- Compromise Test Magnetic Switches
- Compromise Test Enclosures
- Detection Test Measures Activation Distances

Beyond the UL-634 Level 1 listing, there are 8 additional requirements that must be met to achieve UL-634 Level 2 HIGH SECURITY:

- Made with Balanced Magnetic Switches (BMS)
- Nuisance Alarm Test
- Cover or Enclosure Tamper Test (When Applicable)
- Magnet Assembly Cover Removal Alarm Test (When Applicable)
- Switch Assembly Removal Tamper Test (When Applicable)
- Foreign Magnetic Field Tamper Alarm Test
- Foreign Magnetic Field Compromise Tests
- Extended Endurance Test



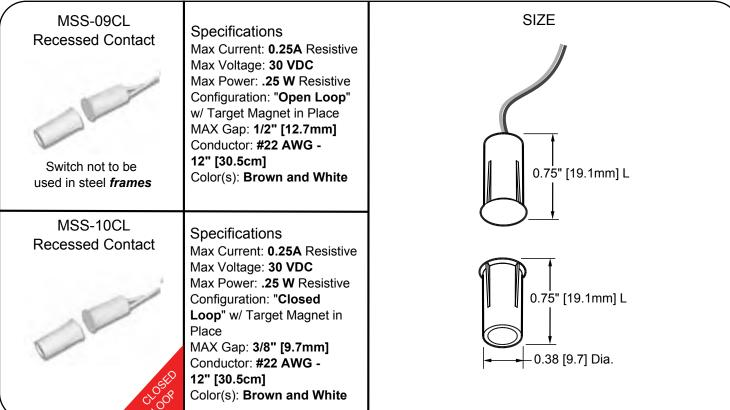


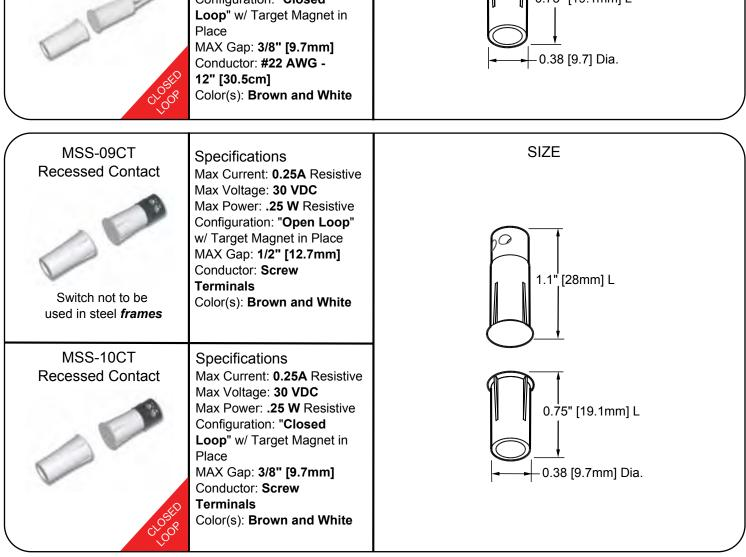
CATALOG						
INDEX						
Page #	Description					
7 to 12	MAGNASPHERE MSS Contacts (Surface Mount and Recessed/Concealed)	<u></u> (€				
13	MSS-300C Series Multi-Switch Contacts (Recessed/Concealed)	<u>®</u> -(€				
14	Resistor-Embedded Models of MSS-300C-Series	<u>®</u> -(€				
15	MSS-300S Series Multi-Switch Contacts (Surface Mount)	<u>®</u> -(€				
16	Resistor-Embedded Models of MSS-300S Seriess	<u>®</u> -(€				
17	MSS-RFS Series Wireless Surface Mount Contact FCC ID: 2ABB2 IC:11817A-RFS					
18	MSS-RFS Accessories					
19	HS L1.5 Level 1 High Security Contacts (Surface Mount)	<u></u> €				
20	HS L1.5 Accessories					
21	HS L1.5 Replacement Pack					
22 to 23	HSS L2S Level 2 High Security Contacts (Single Alarm Contact, Surface Mount)	® (€				
24 to 25	HSS L2D Level 2 High Security Contacts (Dual Alarm Contacts, Surface Mount)	<u>®</u> -(€				
26 to 30	HSS L2S/D 800 Series Level 2 High Security Contacts (Conduit Fitting)	<u>®</u> -(€				
31 to 33	HSS Accessories and Replacement Packs					
34 to 35	HSS L2C and L2C-ANSI Level 2 High Security Contacts (Recessed/Concealed)	™ (€				
36 to 38	L2C Accessories and Replacement Packs					
39 to 40	Roll Up Door Bracket Kits and Overhead Door Brackets (OHD)					
41	T3-B-LS Omnidirectional and T1-AB-JS Unidirectional Tilt / Disturbance Switches	CE				
42	Tilt Switch and Disturbance Switch – Accessories					
43	How To Order Magnasphere Contacts With Longer Than Standard Armored Cabl	e/Leads				
44	Links to Product Fact Sheets, Install instructions / Accessories and A&E Specifica	ntions				

c Uster Uster

Magnasphere MSS Contacts

Available Part Numbers





CUL US C €

Magnasphere MSS Contacts

Available Part Numbers

MSS-19CL Recessed Contact



Specifications

Max Current: **0.25A** Resistive Max Voltage: **30 VDC**Max Power: **.25 W** Resistive Configuration: "**Open Loop**" w/ Target Magnet in Place MAX Gap: **1/2"** [**12.7mm**] Conductor: **#22 AWG** -

12" [30.5cm]

Color(s): Brown, Grey and

White

MSS-20CL Recessed Contact



Specifications

Max Current: **0.25A** Resistive Max Voltage: **30 VDC** Max Power: **.25 W** Resistive Configuration: "Closed Loop" w/ Target Magnet in

Place

MAX Gap: 3/8" [9.7mm] Conductor: #22 AWG -

12" [30.5cm]

Color(s): Brown, Grey and

White

0.88" [22.4mm] L 0.88" [22.4mm] L 0.75 [19.1mm] Dia.

MSS-19CT Recessed Contact



Specifications

Max Current: **0.25A** Resistive Max Voltage: **30 VDC** Max Power: **.25 W** Resistive Configuration: "**Open Loop**" w/ Target Magnet in Place MAX Gap: **1/2"** [**12.7mm**] Conductor: **Screw**

Terminals

Color(s): Brown, Grey and

White

MSS-20CT Recessed Contact



Specifications

Max Current: **0.25A** Resistive Max Voltage: **30 VDC** Max Power: **.25 W** Resistive Configuration: "Closed Loop" w/ Target Magnet in

Place

MAX Gap: 3/8" [9.7mm]

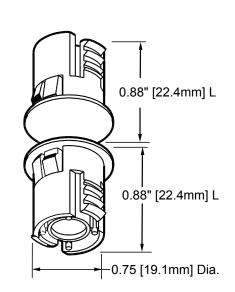
Conductor: Screw

Terminals

Color(s): Brown, Grey and

White

SIZE



www.MAGNASPHERE.com

CUL US C €

Magnasphere MSS Contacts

	.	art Numbers	LISTED
MSS-19C Recessed Contact	SIZE 3/4" Dia. x .88" L [20mm Dia. x 21mm L]	MAX Gap 1/2" [12.7mm]	Magnasphere Electrical Specifications Max Current: 0.25A Resistive Max Voltage: 30 VDC Max Power: .25 W Resistive Configuration: "Open Loop" w/ Target Magnet in Place
917	Dia.	Color(s) White	#22 AWG 12" [30.5cm] Leads
MSS-25C Recessed Contact	SIZE 1" Dia. x 1.2" L [25mm Dia. x 30mm L]	MAX Gap 1/2" [12.7mm]	Magnasphere Electrical Specifications Max Current: 0.25A Resistive Max Voltage: 30 VDC Max Power: .25 W Resistive Configuration: "Open Loop" w/ Target Magnet in Place
		Color(s) White	#22 AWG 12" [30.5cm] Leads
MSS-25CL Recessed Contact	Specifications Max Current: 0.25A Resistive Max Voltage: 30 VDC Max Power: .25 W Resistive Configuration: "Open Loop" w/ Target Magnet in Place MAX Gap: 1/2" [12.7mm] Conductor: #22 AWG - 12" [30.5cm] Color(s): Brown, Grey and White	0.88" [22.4mm] L 0.88" [22.4mm] L 1 [25.4mm] Dia.	
MSS-26CL Recessed Contact	Specifications Max Current: 0.25A Resistive Max Voltage: 30 VDC Max Power: .25 W Resistive Configuration: "Closed Loop" w/ Target Magnet in Place MAX Gap: 3/8" [9.7mm]		

© MAGNASPHERE CORP. www.MAGNASPHERE.com

MAX Gap: 3/8" [9.7mm] Conductor: #22 AWG -

Color(s): Brown, Grey and

12" [30.5cm]

White

c Usten Us C €

Magnasphere MSS Contacts

Available Part Numbers

MSS-K22 Surface Mount Contact



Specifications

Max Current: 0.25A Resistive Max Voltage: 30 VDC Max Power: .25 W Resistive Configuration: "Open Loop" w/ Target Magnet in Place MAX Gap: 1/2" [12.7mm] Conductor: Screw

Terminals

Color(s): Brown, Grey and

White

MSS-K24 Surface Mount Contact



Specifications

Max Current: **0.25A** Resistive Max Voltage: **30 VDC** Max Power: **.25 W** Resistive Configuration: "Closed Loop" w/ Target Magnet in

Place

MAX Gap: 3/8" [9.7mm] Conductor: Screw

Terminals

Color(s): Brown, Grey and

White

0.5" [12.7mm] W

SIZE

MSS-K22S Surface Mount Contact



Specifications

Max Current: 0.25A Resistive
Max Voltage: 30 VDC
Max Power: .25 W Resistive
Configuration: "Open Loop"
w/ Target Magnet in Place
MAX Gap: 1/2" [12.7mm]
Conductor: #22 AWG 12" [30.5cm] Leads

Color(s): **Brown, Grey and White**

MSS-K24S Surface Mount Contact



Specifications

Max Current: **0.25A** Resistive Max Voltage: **30 VDC** Max Power: **.25 W** Resistive Configuration: "Closed Loop" w/ Target Magnet in

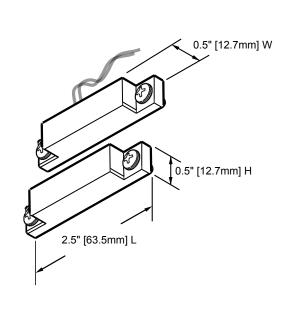
Place

MAX Gap: 3/8" [9.7mm] Conductor: #22 AWG -12" [30.5cm] Leads Color(s): Brown, Grey and

White



2.5" [63.5mm] L





Magnasphere MSS Contacts

Available Part Numbers

MSS-53SL Surface Mount Contact



Specifications

Max Current: 0.25A Resistive
Max Voltage: 30 VDC
Max Power: .25 W Resistive
Configuration: "Open Loop"
w/ Target Magnet in Place
MAX Gap: 1/2" [12.7mm]
Conductor: 12" Jacketed

Leads

Color(s): Brown, Grey and

White

MSS-54SL Surface Mount Contact



Specifications

Max Current: **0.25A** Resistive Max Voltage: **30 VDC** Max Power: **.25 W** Resistive Configuration: "Closed Loop" w/ Target Magnet in

Place

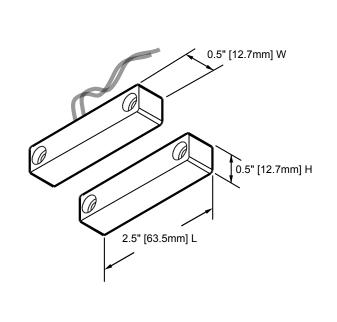
MAX Gap: 3/8" [9.7mm] Conductor: 12" Jacketed

Leads

Color(s): Brown, Grey and

White



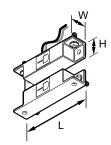


MSS-63S Surface Mount Contact



SIZE

2.5"L x .55"W x .55"H [64mm L x 14mm W x 14mm H]



MAX Gap

1/2" [12.7mm]

Color(s)

Brown and White

Magnasphere

Electrical Specifications

Max Current: **0.25A** Resistive Max Voltage: **30 VDC** Max Power: **.25 W** Resistive Configuration: "**Open Loop**" w/ Target Magnet in Place

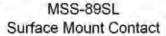
#22 AWG

12" [30.5cm] Leads

Magnasphere MSS Contacts

Available Part Numbers







Specifications

Max Current: 0.25A Resistive

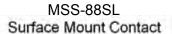
Max Voltage: 30 VDC
Max Power: .25 W Resistive
Configuration: "Open Loop"
w/ Target Magnet in Place
MAX Gap: 1/2" [12.7mm]

Leads

Color(s): Brown, Grey and

Conductor: 12" Jacketed

White





Specifications

Max Current: 0.25A Resistive Max Voltage: 30 VDC

Max Power: .25 W Resistive Configuration: "Closed Loop" w/ Target Magnet in

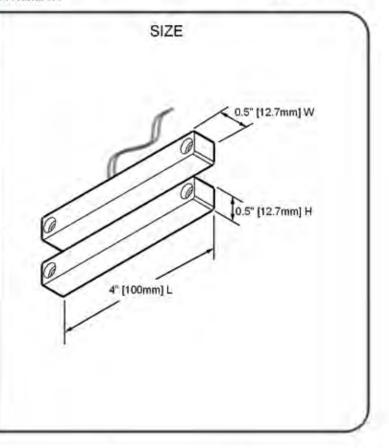
Place

MAX Gap: 3/8" [9.7mm] Conductor: 12" Jacketed

Leads

Color(s): Brown, Grey and

White



4" Overhead Door Contacts Available in Jacketed and Armored Leads

LOOP

MSS-105S (60" Jacketed Leads)

MSS-105S-C18-L2 (18" Armored Cable)

MSS-105S-C36-L3.5 (36" Armored Cable)

Specifications

Max Current: 0.25A Resistive Max Voltage: 30 VDC Max Power: .25 W Resistive Configuration: "Open Loop" w/ Target Magnet in Place

MAX Gap: 1/2" [12.7mm] Conductor: 22 AWG Color(s): Grey

CLOSED LOOP

MSS-106S (60" Jacketed Leads)

MSS-106S-C18-L2 (18" Armored Cable)

MSS-106S-C36-L3.5 (36" Armored Cable)

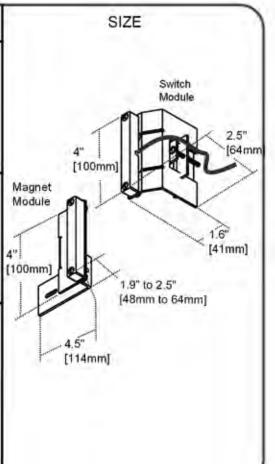
Specifications
Max Current: 0.25A Resistive
Max Voltage: 30 VDC
Max Power: .25 W Resistive
Configuration: "Closed Loop" w/
Target Magnet in Place
MAX Gap: 3/8" [9,7mm]
Conductor: 22 AWG

Jacketed Leads Model



Color(s): Grey
Armored Cable Model

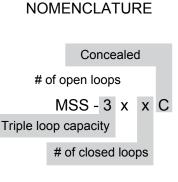


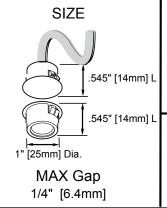


CUL) US CE

Magnasphere MSS-300C Series (Recessed)







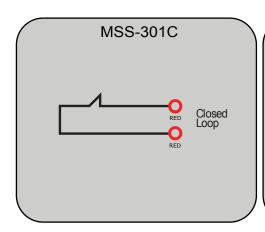
Magnasphere Electrical Specifications Max Current: 0.25A Resistive Max Voltage: 30 VDC Max Power: .25 W Resistive

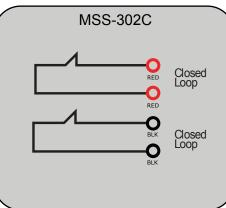
Leads: 22 AWG 12" [30.5cm] Housing Color: Black or White (specify color when

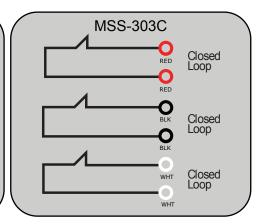
ordering)

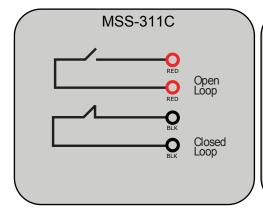
NOTE: CONTACT STATE SHOWN WITH TARGET MAGNET IN PLACE

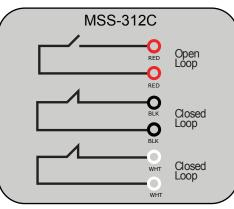
Available Part Numbers

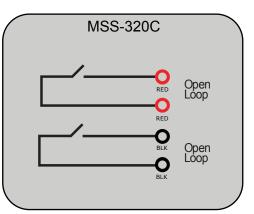


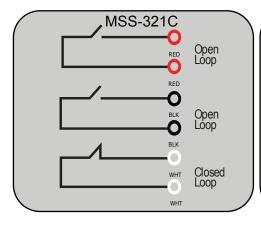


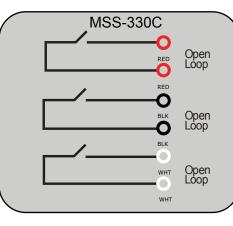


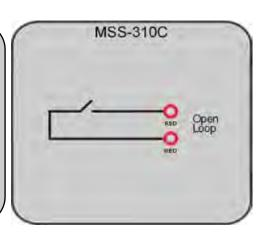








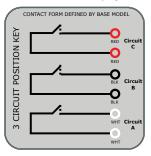


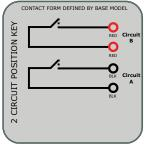


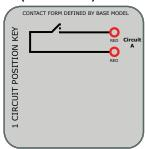


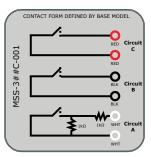
Resistor-Embedded Models of MSS-300C-Series

End-Of-Line Resistor Standard Models (-### suffix)

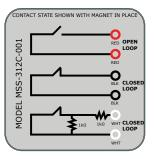


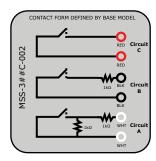






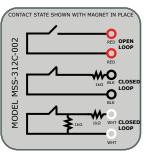
MSS-3##C-001: Series & Parallel 1k resistors on circuit A. One instance shown at right:

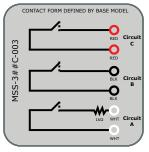




MSS-3##C-002: Series & Parallel 1k resistors on circuit A,

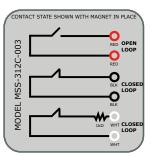
resistors on circuit A, Series 1k resistor on Circuit B. One instance shown at right:

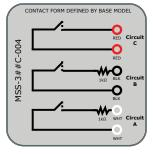




MSS-3##C-003:

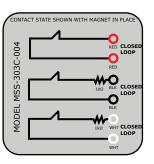
Series 1k resistor on Circuit A. One instance shown at right:





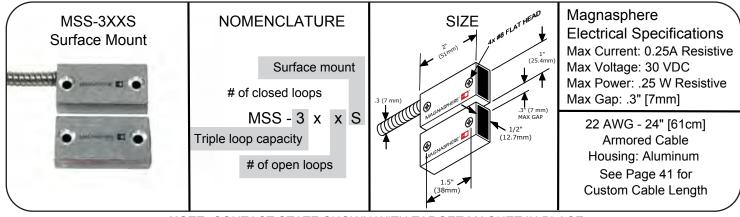
MSS-3##C-004:

Series 1k resistor on Circuit A and on Circuit B. One instance shown at right:

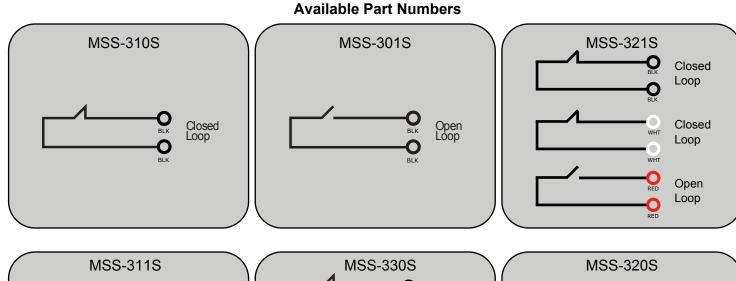


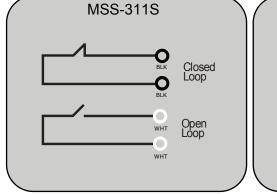
CUL) US CE

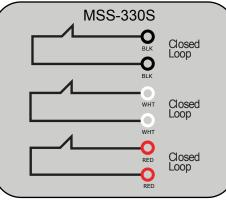
Magnasphere MSS-300S Series (Surface Mount)

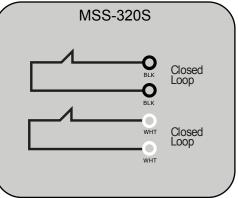


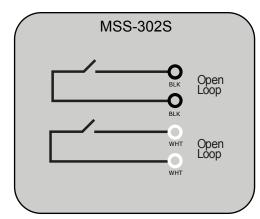
NOTE: CONTACT STATE SHOWN WITH TARGET MAGNET IN PLACE

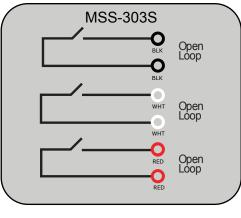


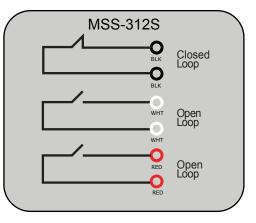








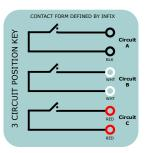


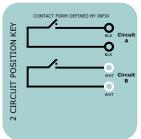


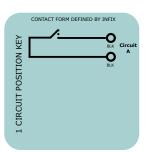


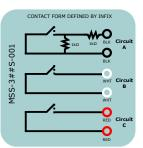
Surface MSS 300 Series

End-Of-Line Resistor Standard Models (-### suffix)

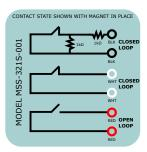


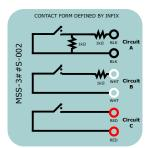






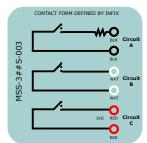
MSS-3##S-001: Series & Parallel 1k resistors on circuit A. One instance shown at right:





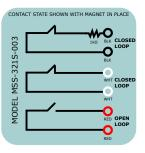
MSS-3##S-002: Series & Parallel 1k resistors on circuit A, Series 1k resistor on

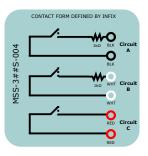
MODEL MSS-321S-002 Circuit B. One instance shown at right:



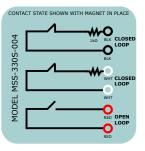
MSS-3##S-003:

Series 1k resistor on Circuit A. One instance shown at right:



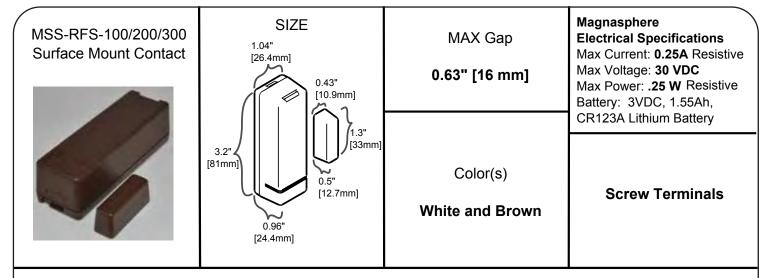


MSS-3##S-004: Series 1k resistor on Circuit A and on Circuit B. One instance shown at right:



For End-Of-Line Resistor Custom Models Contact Magnasphere Corp.

Magnasphere MSS-RFS Series Wireless Surface Mount Contact



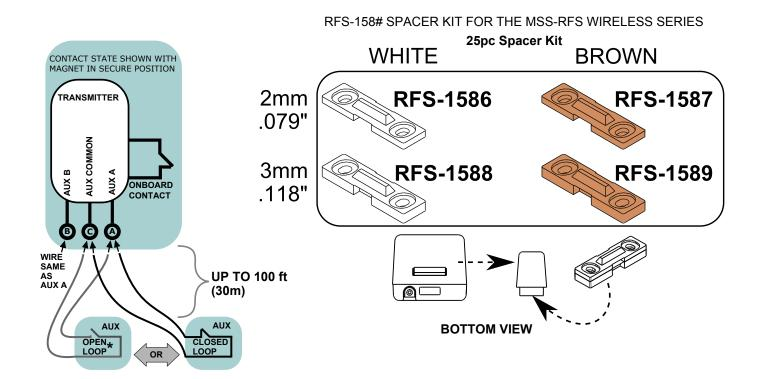
COMPATIBLE WITH THESE OEM* FORMATS:

MSS-RFS-100 = UTC - INTERLOGIX / ITI / ELK

MSS-RFS-200 = HONEYWELL

MSS-RFS-300 = 2 GIG

*UTC, Interlogix and ITI are registered trademarks of United Technologies Corporation, Elk is a registered trademark of Elk Products, Inc., Honeywell is a registered trademark of Honeywell International, Inc., 2 GIG is a registered trademark of Nortek, Inc.



Accessories

Available Part Numbers

MSS Series

P/N: 1605

DESCRIPTION: Channel Magnet for Aluminum Doors

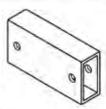
QTY: 1



P/N: 1595

DESCRIPTION: 1/2" Thick, Spacer for MSS-300S

QTY: 1

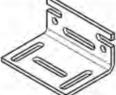


P/N: 1643

DESCRIPTION: MSS300S 1"x1.5"L Bracket (.093" thk) w/ Threaded Holes

QTY: 1





P/N: 1694

DESCRIPTION: MSS-300C Extended Reach / Gap Magnet Module

Increases the switch operation gap to 5/8" (.63")

QTY: 1





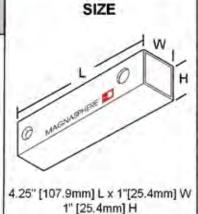
Note: Images are NOT to scale.





Magnasphere UL-634 Level 1





Magnasphere General Information

Each Circuit/Contact

Housing: Aluminum Wire Lead Type; Solid Color-Coded Lead Wires,

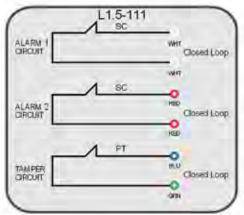
22 AWG

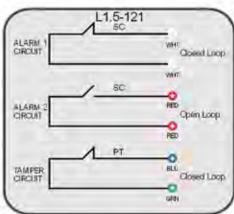
Max Current: 0.25 A Resistive

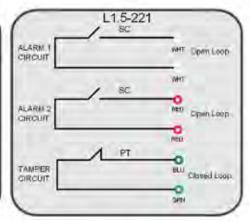
Max Voltage: 30 VDC Max Power: 0.250 W

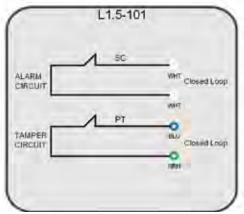
Max Gap: .25"

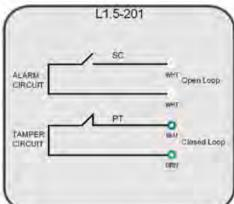
NOTE: CONTACT STATE SHOWN WITH TARGET MAGNET IN PLACE Available Part Numbers











SC = Secure Contact
PT = Pry Tamper

Wire Lead Type: 22Gauge (AWG),
18" [46cm] Armored Cable (Std.),
(See Page 41 for Custom
Cable Length)

Legend / Notes

Accessories **Available Part Numbers** HSL-1.5 P/N: 1250 P/N: 1251 KIT: Removal Tamper Magnet KIT: Removal Tamper Cap QTY: 3pcs QTY: 5pcs P/N: 1270 P/N: 1524 KIT: 1/16" Spacers for HSL-1.5 KIT: 1/8" Out-Swing Spacer for HS-L1.5 QTY: 4pcs (For use with narrow door stops.) QTY: 1pc P/N: 1618 P/N: 1612 KIT: L1.5 L-Bracket KIT: Z Bracket QTY: 1 QTY: 1 P/N: 1615 P/N: 1616 KIT: 1" x 1" Aluminum Spacer KIT: L1.5 Extended L-Bracket Kit QTY: 1 QTY: 1 Orthographic Front View Orthographic Back View P/N: 1600 KIT: Bracket for HSL1.5 Direct Replacment to 2700 Series QTY: 1 Note: Images are **NOT** to scale.

INSTALLER COMPONENTS FOR HSL-1.5 SERIES REPLACEMENT KIT P/N: 1542 Description (Note: Images are NOT to scale) Pry-tamper Plugs (Plastic) / Qty: 2 Pry-tamper Magnet (Dia. 3/8" x 1/2" Length) / Qty: 1 Plastic Spacers (1/16" Thk.) / Qty: 2 Poly Bag / Qty:1



Magnasphere UL 634 Level 2 High Security Contacts (Surface Mount)

HSS-L2S (Single Alarm Contact) UL634 Level 2



Magnasphere General Information
Aluminum Case: Silver-Gray Anodized

Wire Lead Type: Solid Color-Coded Lead Wires, 22 AWG

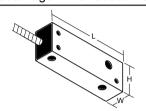
Max Current: 0.25 A Resistive

Max Voltage: 30 VDC Max Power: 0.250 W

Operating Temperature: -40° C to +80°C

Max Gap: 3/16" (Note: .125" Gap for UL634 Level 2 Installation)

See Page 41 for Custom Cable Length



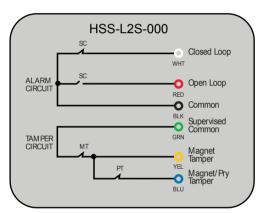
SIZE

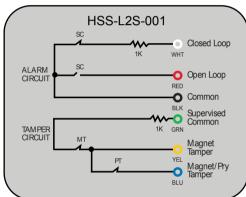
4.25"L x 1"W x 1.5"H

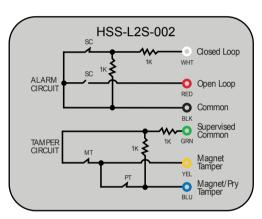
[107.9mm L x 25.4mm W x 38.1mm H]

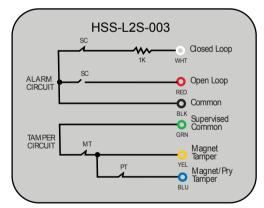
NOTE: CONTACT STATE SHOWN WITH TARGET MAGNET IN PLACE

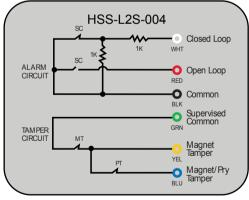
Available Part Numbers

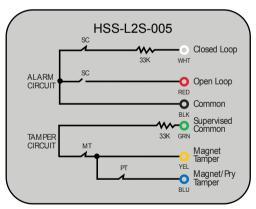


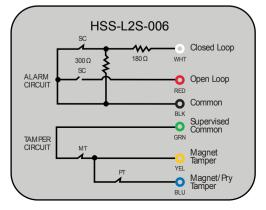


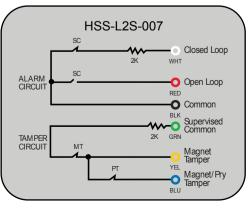












Legend / Notes

SC = Secure Contact

MT = Magnet Tamper

PT = Pry Tamper

##K = Resistor

36" [91cm] Armored Cable (Std.), (See Page 41 for Custom

Cable Length)

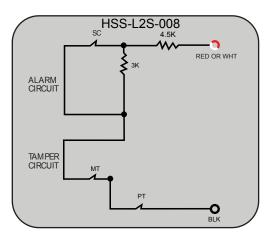


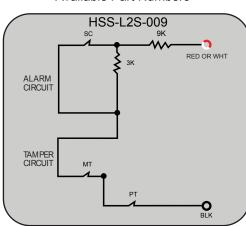
Magnasphere HSS-L2S (Single Alarm Contact) Continued

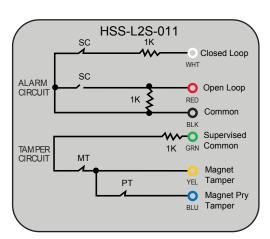
UL 634 Level 2 High Security Contacts (Surface Mount)

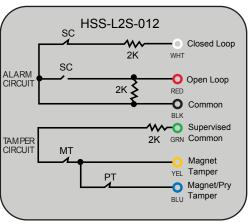
NOTE: CONTACT STATE SHOWN WITH TARGET MAGNET IN PLACE

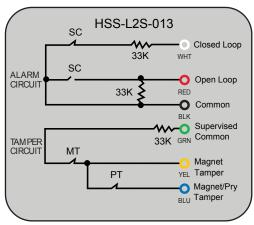
Available Part Numbers

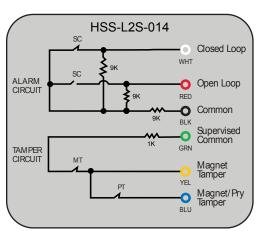












L2S-017 WE-1K-J1-LS-J2-MT-PT-BK:J1-1K-J2

HSS-L2S-017
SC 1K

ALARM CIRCUIT

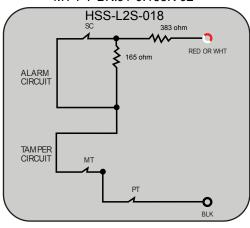
TAMPER CIRCUIT

MT

PT

BLK

L2S-018-RD/WE-0.383K-J1-LS-J2-MT-PT-BK:J1-0.165K-J2



Legend

SC = Secure Contact MT = Magnet Tamper PT = Pry Tamper ##K= Resistor

36" [91cm] armored cable (Std.), (See Page 41 for Custom Cable Length)



Magnasphere UL 634 Level 2 High Security Contacts (Surface Mount)

HSS-L2D (Dual Alarm Contacts) UL634 Level 2



Magnasphere General Information
Aluminum Case: Silver-Gray Anodized

Wire Lead Type: Solid Color-Coded Lead Wires, 22 AWG/AC 36" STD

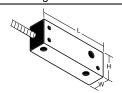
Max Current: 0.25 A Resistive

Max Voltage: 30 VDC Max Power: 0.250 W

Operating Temperature: -40° C to +80°C

Max Gap: 3/16" (Note: .125" Gap for UL634 Level 2 Installation)

See Page 41 for Custom Cable Length



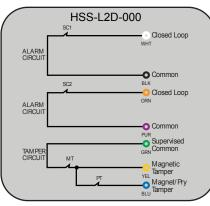
SIZE

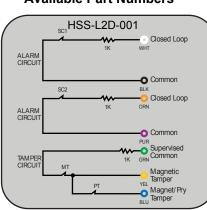
4.25"L x 1"W x 1.5"H

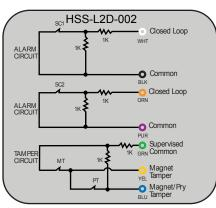
[107.9mm L x 25.4mm W x 38.1mm H]

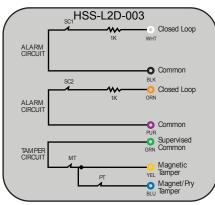
NOTE: CONTACT STATE SHOWN WITH TARGET MAGNET IN PLACE

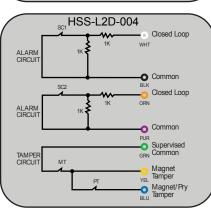
Available Part Numbers

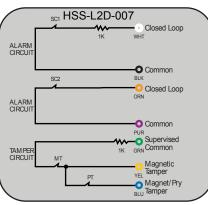


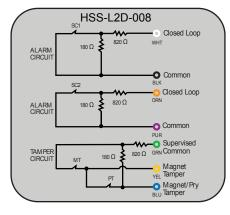


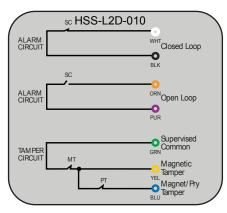












Legend / Notes

SC = Secure Contact
MT = Magnet Tamper
PT = Pry Tamper
##K = Resistor

36" [91cm] Armored Cable (Std.),
(See Page 41 for Custom
Cable Length)

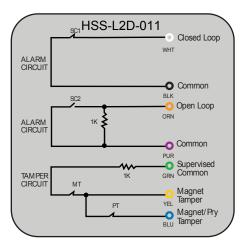


Magnasphere HSS-L2D (Dual Alarm Contacts) Continued

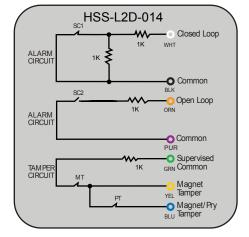
UL 634 Level 2 High Security Contacts (Surface Mount)

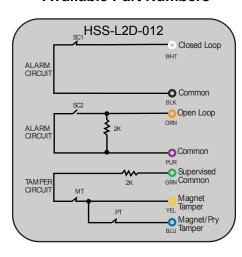
NOTE: CONTACT STATE SHOWN WITH TARGET MAGNET IN PLACE

Available Part Numbers

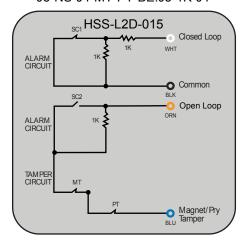


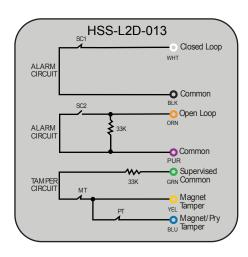
L2D-014-WE-1K-J1-LS-J2-BK:J1-1K-J2:OE-1K-LS-PE:GN-1K-MT-J3-YW:J3-PT-BE





L2D-015 WE-1K-J1-LS-J2-BK:J1-1K-J2:OE-J3-NS-J4-MT-PT-BE:J3-1K-J4





Legend

SC = Secure Contact

MT = Magnet Tamper

PT = Pry Tamper

##K = Resistor

36" [91cm] Armored Cable (Std.), (See Page 41 for Custom Cable Length)



Magnasphere UL 634 Level 2 High Security Contacts (Surface Mount w/ Conduit Fitting)



Magnasphere General Information
Aluminum Case: Silver-Gray Anodized

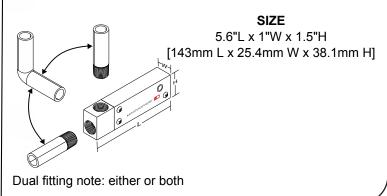
Wire Lead Type: Solid Color-Coded Lead Wires, 22 AWG, 36"

Max Current: 0.25 A Resistive

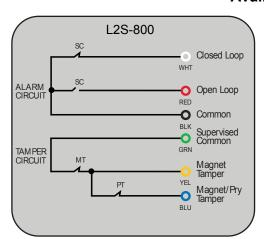
Max Voltage: 30 VDC Max Power: 0.250 W

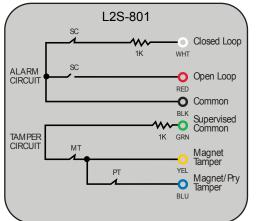
Operating Temperature: -40° C to +80°C

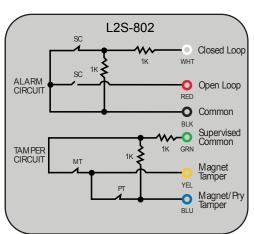
Max Gap: 3/16" (Note: .125" Gap for UL634 Level 2 Installation)

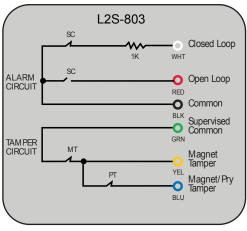


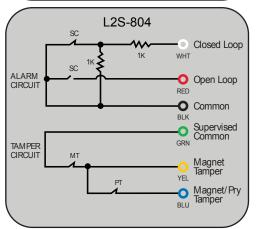
Available in all L2D / L2S Schematic Variants











Legend / Notes

SC = Secure Contact
MT = Magnet Tamper
PT = Pry Tamper
##K = Resistor

36" [91cm] Leads (Std.)

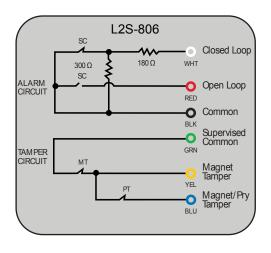


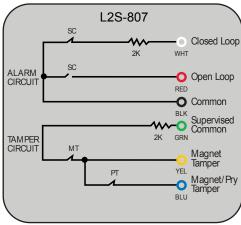
Magnasphere L2S-800 (Single Alarm Contact) Continued

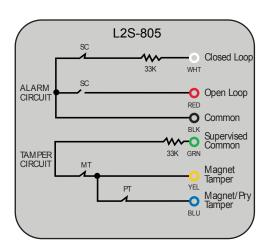
UL 634 Level 2 High Security Contacts (Surface Mount)

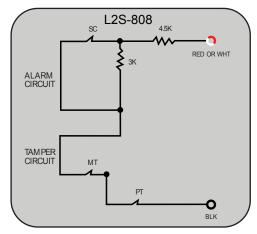
NOTE: CONTACT STATE SHOWN WITH TARGET MAGNET IN PLACE

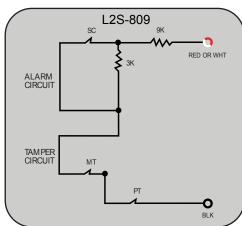
Available Part Numbers

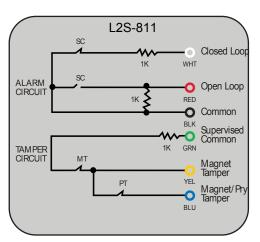


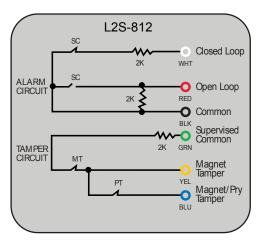


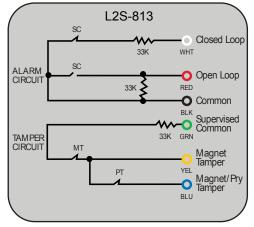


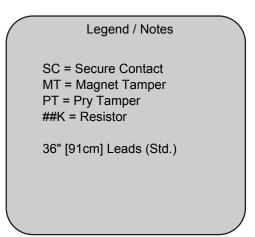














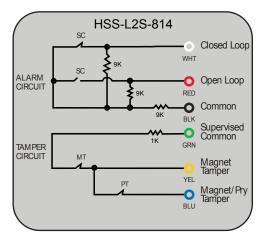
Magnasphere L2S-800 (Single Alarm Contact) Continued

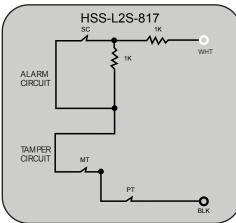
UL 634 Level 2 High Security Contacts (Surface Mount)

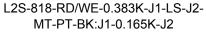
NOTE: CONTACT STATE SHOWN WITH TARGET MAGNET IN PLACE

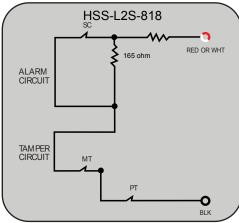
Available Part Numbers

L2S-817 WE-1K-J1-LS-J2-MT-PT-BK:J1-1K-J2









Legend

SC = Secure Contact

MT = Magnet Tamper

PT = Pry Tamper

##K= Resistor

36" [91cm] armored cable (Std.), (See Page 41 for Custom Cable Length)



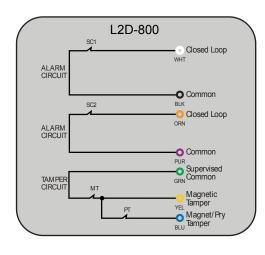


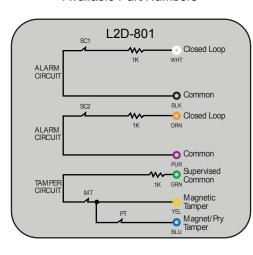
Magnasphere L2D-800 (Dual Alarm Contacts)

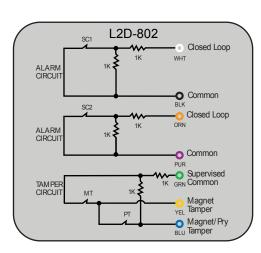
UL 634 Level 2 High Security Contacts (Surface Mount)

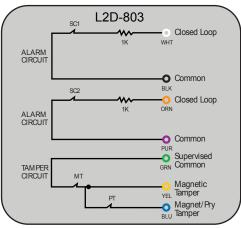
NOTE: CONTACT STATE SHOWN WITH TARGET MAGNET IN PLACE

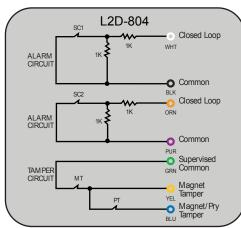
Available Part Numbers

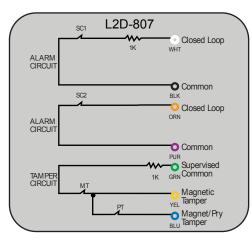


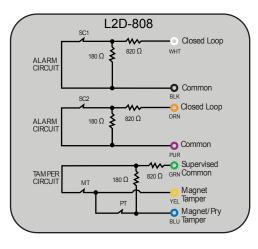


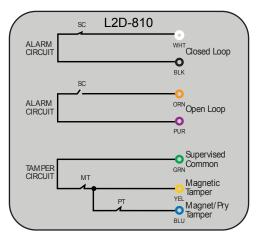












Legend / Notes

SC = Secure Contact
MT = Magnet Tamper
PT = Pry Tamper
##K = Resistor

36" [91cm] Leads (Std.)

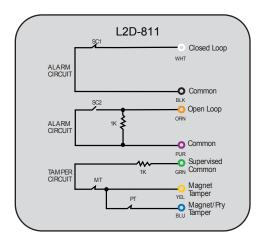


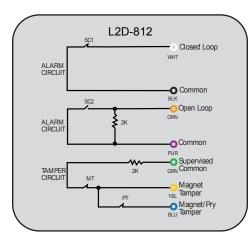
Magnasphere L2D-800 (Dual Alarm Contacts) Continued

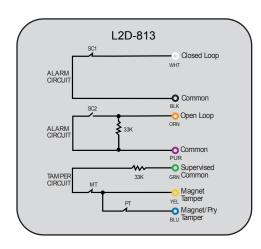
UL 634 Level 2 High Security Contacts (Surface Mount)

NOTE: CONTACT STATE SHOWN WITH TARGET MAGNET IN PLACE

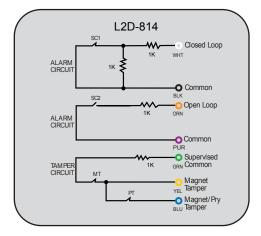
Available Part Numbers

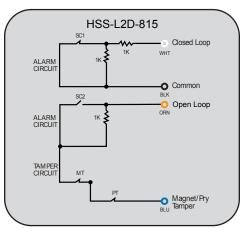


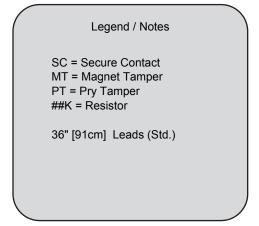




L2D-815 WE-1K-J1-LS-J2-BK:J1-1K-J2:OE-J3-NS-J4-MT-PT-BE:J3-1K-J4







Accessories

Available Part Numbers

HSS

P/N: 1250

KIT: Removal Tamper Magnet

QTY: 3pcs



P/N: 1251

KIT: Removal Tamper Cap

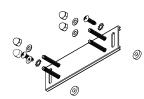
QTY: 5pcs



P/N: 1229

KIT: Adjustable Magnet Bracket

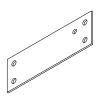
QTY: 1



P/N: SP062

KIT: HSS Plastic Shims

QTY: 10pcs



P/N: HSS-1565

KIT: HSS Series Calibration Magnet Spacer

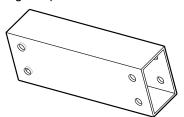
QTY: 10 pcs



P/N: 1102

KIT: HSS Magnet Housing 1" Spacer

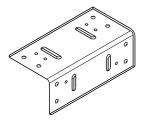
QTY: 1

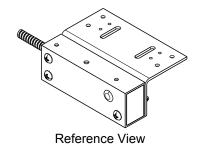


P/N: 1625

KIT: HSS L-Bracket

QTY: 1

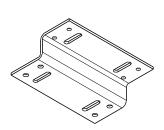


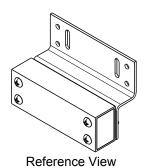


P/N: 1620

KIT: HSS Z-Bracket

QTY: 1





Note: Images are **NOT** to scale.

INSTALLER COMPONENTS FOR HSS L2X-0XX SERIES

REPLACEMENT KIT P/N: 1528

Description (Note: Images are **NOT** to scale)

#10 x 2" Length / Screws / Type F / Qty: 7



#6 x 1" Length / Screws / Type F / Qty: 2



#8-32 x 7/16" Length / SS Set Screw / Qty: 1



Calibration Magnet Spacer (Metal) / Qty: 1



Pry-tamper Plugs (Plastic) / Qty: 2



Pry-tamper Magnet (Dia. 3/8" x 1/2" Length) / Qty: 1



Plastic Spacers (1/16" Thk.) / Qty: 2



Poly Bag / Qty:1

INSTALLER COMPONENTS FOR HSS L2X-8XX SERIES

REPLACEMENT KIT P/N: HSS-1543

Description (Note: Images are **NOT** to scale)

#10 x 2" Length / Screws / Type F / Qty: 7



#6 x 1" Length / Screws / Type F / Qty: 2



Pry-tamper Plugs (Plastic) / Qty: 2



Pry-tamper Magnet (Dia. 3/8" x 1/2" Length) / Qty: 1



Plastic Spacers (1/16" Thk.) / Qty: 2



1/2" NPT Plug / Qty: 1




Poly Bag / Qty:1



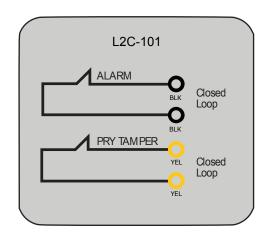


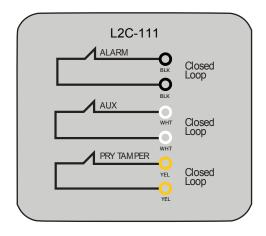
Magnasphere UL 634 Level 2 High Security Contacts (Recessed/Concealed)



NOTE: CONTACT STATE SHOWN WITH TARGET MAGNET IN PLACE

Available Part Numbers

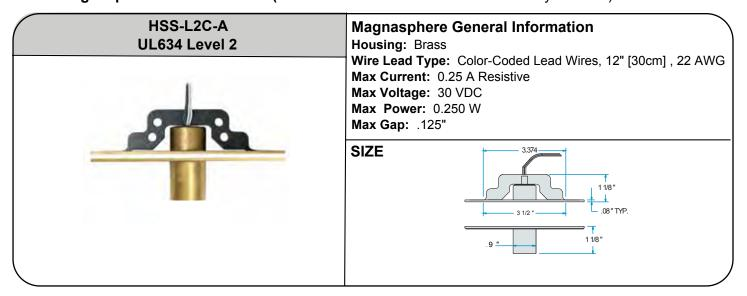






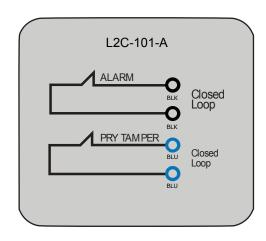


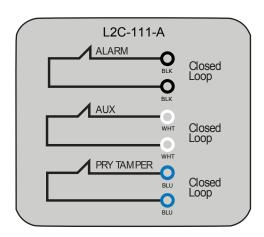
Magnasphere UL 634 Level 2 (Recessed/Concealed: Fits to an ANSI style cutout)



NOTE: CONTACT STATE SHOWN WITH TARGET MAGNET IN PLACE

Available Part Numbers







AccessoriesAvailable Part Numbers

L2C-XXX & L2C-ANSI

P/N: 1222

KIT: 1/32" Spacers for L2C-XXX Magnet Module

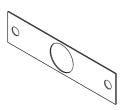
QTY: 10pcs



P/N: 1367

KIT: L2C ANSI 1/32" spacer

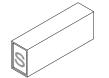
QTY: 10pcs



P/N: 1384

KIT: L2C Series Pry Tamper Test Magnet

QTY: 1



P/N: 1640

KIT: Mounting Tab Kit for one L2C-A Switch

Module - For Retrofit ANSI Cutout

QTY: 2pcs

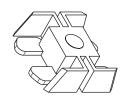


P/N: 1710

KIT: L2C-XXX Removal

tamper magnet caps

QTY: 3pcs



Magnetic South Pole at Face

Note: Images are **NOT** to scale.

INSTALLER COMPONENTS FOR HSS L2C				
REPLACEMENT KIT P/N: HSS-1544				
Description (Note: Images are NOT to scale)				
Tamper Bracket (Plastic) / Qty: 1				
Plastic Spacer (1/32" Thk.) / Qty: 3	[000]			
#10 x 1" Length / Phillips Undercut Flathead Screw / Qty: 2				

Poly Bag / Qty:1

INSTALLER COMPONENTS FOR HSS L2C-A

REPLACEMENT KIT P/N: HSS-1545

Description (Note: Images are **NOT** to scale)

#8-32 x 3/8" Length / SS Phillips Undercut Flathead Screws (Tamper Bracket) / **Qty: 2**



Plastic Spacer (1/32" Thk.) / Qty: 3



#8-32 x 1/2" Length / Brass Slotted Flathead Screw (Switch and Magnet) / **Qty:4**



Poly Bag / Qty: 1

Overhead Door Brackets (OHD)

Available Part Numbers

Over Head Rail Mount Brackets (OHD) for HSL-1.5 (Level 1)

P/N: HS-OHD-111

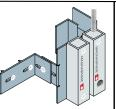
KIT: HS-L1.5-111 mounted on HS-1271

QTY: 1 pc(s)

P/N: HS-OHD-121

KIT: HS-L1.5-121 mounted on HS-1271

QTY: 1 pc(s)



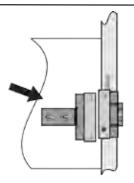
P/N: 1271

KIT: Overhead Door Rail Mount Bracket for HS-L1.5

QTY: 1 pc(s)



Assembled Representation * for HSL-1.5 Over Head Rail Mount Bracket For reference only, see page 42 for link to HS-L1.5 installation instructions.





Over Head Rail Mount Brackets (OHD) for HSS (Level 2)

P/N: HSS-1670

KIT: Over Head Rail Mount Bracket Kit

(OHD) for HSS (Level 2) - Right Side

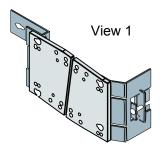
QTY: 1 pc(s)

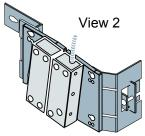
P/N: HSS-1671

KIT: Over Head Rail Mount Bracket Kit

(OHD) for HSS (Level 2) - Left side

QTY: 1 pc(s)





HSS Security Module Set NOT Included

P/N: HSS - 1670 - L2S/D - XXX

KIT: Overhead Door Bracket w/ HSS-L2 - Right Side *

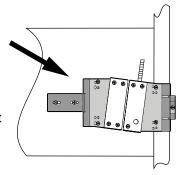
QTY: 1 pc(s)


P/N: HSS - 1671 - L2S/D - XXX

KIT: Overhead Door Bracket w/ HSS-L2 - Left Side *

QTY: 1 pc(s)

Assembled Representation * for HSS Over Head Rail Mount Bracket Kit For reference only, see page 42 for link to HSS-L2 installation instructions.





Notes: 1. Images are **NOT** to scale.

2. *Interior Reference Point

Roll Up Door Bracket Kit

Available Part Numbers

Roll-up Door Contact (HSL-1.5) Level 1 (Brackets w/ contacts pre-mounted)

P/N: HS1452-L1.5-111 & -121

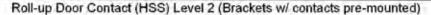
KIT: Roll Up Door Bracket w/HSL1.5 - Right Side*

QTY: 1 Set

P/N: HS1453-L1.5-111 & -121

KIT: Roll Up Door Bracket w/HSL1.5 - Left Side*

QTY: 1 Set



P/N: HSS-1450-L2S/D-XXX

KIT: Roll Up Door Bracket w/HSS L2 - Right Side*

QTY: 1 Set

P/N: HSS-1451-L2S/D-XXX

KIT: Roll Up Door Bracket w/HSS L2 - Left Side*

QTY: 1 Set

Roll-up Door Bracket Set for HSL1.5 and HSS (Brackets Only)

P/N: 1450

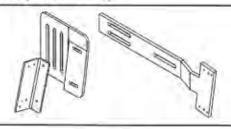
KIT: Roll Up Door Bracket Set for HSS or HSL1.5 - Right Side*

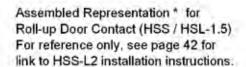
QTY: 1 Set

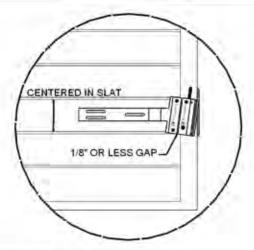
P/N: 1451

KIT: Roll Up Door Bracket Set for HSS or HSL1.5 - Left Side*

QTY: 1 Set



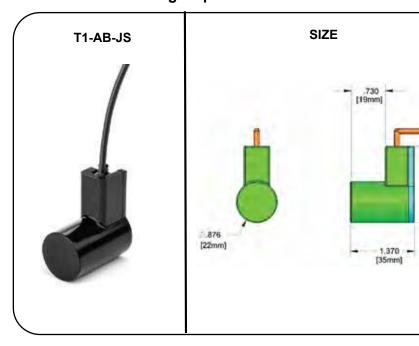




Notes: 1. Images are NOT to scale. 2. *Interior Reference Point

Magnasphere T1-AB-JS Unidirectional Tilt / Disturbance Switch

(E



Mechanical and Electrical

Specifications

Poles and Circuits: SPST (ON/OFF)

Max Current: **0.25A** Max Voltage: **30 VDC** Resistive

Max Power: .25 W

Mechanical Life: 1 Million Operations (Typical)

Angles of Operation: ON = 180° (+/- 4°) OFF= 180° (+/- 4°)

Color(s)

1.628 [118mm]

Black ABS

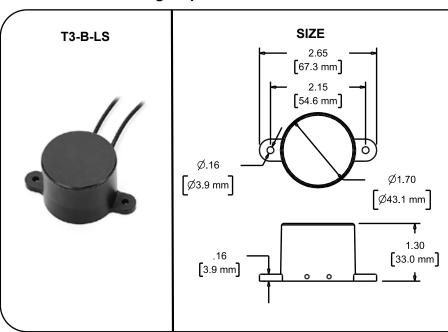
(Flame Rated: 94HB min)

Wire Leads

JACKETED 22/2 ASG 0.11" OD x12"

Magnasphere T3-B-LS Omnidirectional Tilt / Disturbance Switch





Mechanical and Electrical Specifications

Poles and Circuits: SPST (ON/OFF)

Max Current: **0.25A** Max Voltage: **30 VDC** Resistive

Max Power: .24 W

Mechanical Life: 1 Million Operations (Typical)

Angles of Operation:

11° above horizontal typical actuation. 6° above horizontal typical return.

Color(s)

Black ABS

(Flame Rated: 94HB min)

Wire Leads

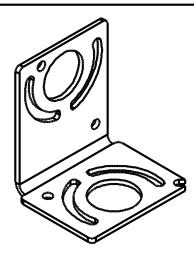
12" [30.5cm] - 2x 20 AWG Stranded,

Black SXL Insulated

L Bracket for use with T1-AB-JS Unidirectional Tilt Switch and T3-B-LS Omni-Directional Tilt / Disturbance Switch Qty:1

P/N: 1608

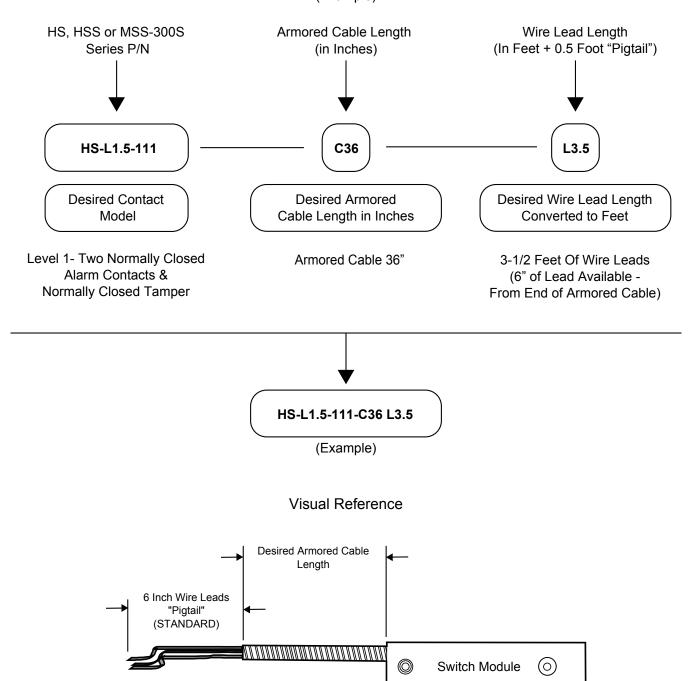
Description (Note: Image(s) are NOT to scale)





How To Order Magnasphere Contacts With Longer Than Standard Armored Cable/Leads Max Armored Cable Length 10'

(Example)



Note: Same ordering convention applies to HSS, HSL1.5 and MSS-3XXS contacts.



Links to Product Fact Sheets, Install instructions / Accessories and A&E Specifications



http://magnasphere.com/documents/