POWER SUPPLIES

LED DRIVER POWER SUPPLY SWITCHING POWER SUPPLY



POWER SUPPLIES

Contents

				02	
		Outdoor Use		PU 012 constant current / voltage output	
				MU 050 constant current output	
			Other Types	MU 081A085CQ38	LED Driver - General Series - Outdoor Use - Other Types
LED Driver				MR16 Triac Dimming Spotlight LED Driver (Installed) 40 OA006N030AQ-L - Triac dimming LED Bulbslight Driver 42 OA010A043AQD Triac dimming LED Bulbslight Driver 44 OA019A070AQD Triac dimming Driver 46 OF007/014/018 Serie Lighting Tube Driver Constant Current Output 48 OF012/018/024/036 High Bay Light Driver 50 PE016A023AQ Non-isolated Lamp Built-in Driver 52 PE012 Series - Constant Current Output 54 PE040 Series - Constant Current Output 56 PF012 Series - Constant Current Output 58 PF020/030 Series - Constant Current Output 60 PF040/050 Series - Constant Current Output 62	
				MU 050A105AQI0 (DALI, 1ch)	
				PU030A120AQI0 (DALI,1ch) 88 PU030A120AQI3 (0-10V,1ch) 90 MU030A120AQI0 (DALI,1ch) 92 MU030A120AQI3 (0-10V,1ch) 94 MU030A120AQI02 (DALI,1ch) 96 MU030A120AQI32 (0-10V,1ch) 98	
				MU035AxxxAQI1 100 MU050AxxxAQI1 102 MU060AxxxAQI1 104 MU075AxxxAQI1 106 MU100AxxxAQI1 108 MU150AxxxAQI1 110 MU200AxxxAQI1 112	
				MF 50 N series 114 MF 100 A series 116 MF 150 A series 118 MF 320 A series 120 MF 300A5AG - for led screen displays 122	General Power Supplies - MF Series

Numbering System of Power Supplies

		М	metal case
		Р	plastic case
①	ti	0	open frame
(1)	case option	В	brick (module)
		U	"U" case
		L	"L" case
		Α	85~127 VAC
		E	175~264 VAC
2	input voltage range	F	85~264 VAC
		S	115VAC / 230VAC switch selectable
		U	90~305 VAC
3	rated output power*1	-	rated output power in integer value
	PFC function	Α	active PFC
4		Р	passive PFC
		N	PFC not available
(5)	rated output voltage/current of main circuit * 2	-	rated output voltage/current of main circuit in integer value
		Α	1 output
		В	2 output
6	number of output channels	С	3 output
		D	4 output
		E ~	E~ by analogy
		G	general series
		Р	LED driver series - constant voltage
	ture of neuron cumply	Q	LED driver series - constant current
7	type of power supply	s	ODM (original design manufacturer) series
		D	DIN rail series
		Т	telecommunication series
8	mode of output channels combination *3	-	mode of output channels combination
9	options (suffix) * 4	-	specific function or special tagging

Note:

- * 1 Series model output power value or powergrade; the LED driver series 3-digit mark.
- *2 In the LED driver series, the 3 digit "XXX" are used to represent the output voltage(V) or output current(mA). eg: The output voltage of 48V is labeled as "048", and the output current of 350mA is labeled as "350".
- *3 Output combined mode
- 3.1 Single Output: default value of "0" and can be omitted. "0-9, J-Z" represents a different output specifications. eg: "PU040A070AQ-L" is the LED drivers, PU040A Series, output 38W/700 mA/27-54VDC "PU040A070AQ1-L" is the LED drivers, PU040A Series, output 30W700 mA/18-36VDC
- 3.2 Multiple Output: "0" for same output voltage and current (and can be omitted). "0-9, J-Z" for different output specifications.

- *4 Power supplies that have the same output power, voltage, current, but have different optional features are designated with different suffixes to distinguish the specific S.P.S. models. There may be several suffixes separated by "/", in sequence.
 - 4.1 The first group is fixed to the definition of terminal types.
 - 4.2 Typical options:
 - V vertical terminal block
 - H horizontal terminal block
 - C connector
 - L wiring type
 - RC remote (ON/OFF) control
 - RS remote sensing
 - M motor (application)
 - F fan (cooling)
 - LT long life
 - AT over temperature protection (OTP); automatic recovery
 - HC OCP type: hiccup mode, automatic recovery
 - PF power failure signal output function
 - PC parallel connection
 - PV programable voltage

- General Seri - Outdoor Use

LED Driver

- Outdoor Use - MU Series

LED Driver
- General Serie
- Outdoor Use

- General Serie - Indoor Use

LED Driver
- Intelligent Serie
- 50W Intelligent Serie

LED Driver
- Intelligent Serie
- 30W Intelligent Serie

LED Driver
- Programmable Serie

General Power Supplie - MF Series

LED Driver

General SerieOutdoor Use

LED Driver
- General Series
- Outdoor Use

- General Series
- Outdoor Use
- Other Types

LED Driver - General Serie: - Indoor Use

ED Driver
Intelligent Series
50W Intelligent Series

LED Driver
- Intelligent Series

LED Driver
- Programmable Serie
- Clock Control Series

General Power Supplies - MF Series

PU012 Series - Constant Current / Voltage Output

Features

Input voltage range: 90-305VAC
 High efficiency: 85% typical
 Active PFC: 0.97 typical

• IP66 compliant

• Protections: OVP, OCP, SCP

• Comply with UL8750, UL1310, IEC61347-1, IEC61347-2-13

• UL/CE

• 5-year warranty



 $85\times36\times23mm$

Electrical Specifications

Input voltage range 90~305VAC	
Frequency	47~63Hz
Power factor	0.97 at 110VAC; 0.94 at 220VAC (typical)
Inrush current	15A MAX (25℃ at 220VAC, cold start)
Input current	0.18A MAX at 110VAC; 0.1A MAX at 220VAC
Efficiency	85% (typical) at 220VAC maximum load
Maximum power	12W
Line regulation	± 3%
Load regulation	± 3%
Leakage current	0.3mA MAX
Hold-up time	Half cycle
Protections	Over voltage, over current, short circuit

Environmental Specifications

Operating temperature	-30℃ ~ +60℃
Storage temperature	-40℃ ~ +85℃
Maximum case temperature	90℃
Humidity	5% ~ 100%RH
Cooling method	Convection
Isolation voltage	Input / output 3750VAC
Vibration	5-55Hz/2g, 30minutes
MTBF	300,000 hours full load at 25°C ambient
Life time	50,000 hours at 50°C ambient
Reference dimension (L × W × H)	85 × 36 × 23 (mm)

CUL	UL8750, UL935, UL1012, UL1310,CSA-C22.2 No. 107.1, CSA-C22.2 NO. 223-M91 Class 2			
CE	EN 61347-1, EN61347-2-13			
Conducted emissions	FCC Part15 / EN55015 Class B			
Radiated emissions	FCC Part15 / EN55015 Class B			
Harmonic current emissions	EN61000-3-2			
Voltage fluctuations and flicker	EN61000-3-3			
Electrostatic discharge	EN61000-4-2			
RFE field susceptibility	EN61000-4-3			
Electrical fast transient	EN61000-4-4			
Conducted radio frequency	EN61000-4-6			
Power frequency magnetic field test	EN61000-4-8			
Voltage dips	EN61000-4-11			
Electromagnetic immunity	EN61547			

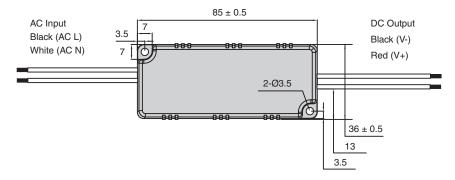
Model Specifications - constant current

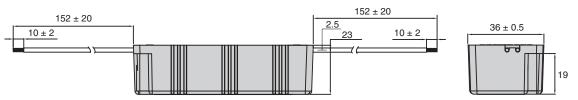
Part Number	Output Current	Output Voltage	Current Accuracy	Efficiency (typical)	
Fait Number	Output Guirent		Current Accuracy	110VAC	220VAC
PU012A025AQ	250mA	24-48VDC	± 3%	85%	85%
PU012A030AQ	300mA	18-36VDC	± 3%	83%	83%
PU012A035AQ	350mA	18-36VDC	± 3%	84%	84%
PU012A050AQ	500mA	12-24VDC	± 3%	83%	83%
PU012A070AQ	700mA	8-16VDC	± 3%	81%	81%
PU012A080AQ	800mA	8-16VDC	± 3%	82%	82%
PU012A100AQ	1000mA	6-12VDC	± 3%	80%	80%

Model Specifications - constant voltage

Part Number	Output Voltage	MAX Output Current	Voltage Accuracy	Efficiency (typical)	
Fait Number	Output voltage		Voltage Accuracy	110VAC	220VAC
PU012A048AP	48VDC	250mA	± 5%	85%	85%
PU012A036AP	36VDC	350mA	± 5%	84%	84%
PU012A024AP	24VDC	500mA	± 5%	83%	83%
PU012A016AP	16VDC	800mA	± 5%	82%	82%
PU012A012AP	12VDC	1000mA	± 5%	80%	80%

Mechanical Outline (unit: mm)





LED Driver - General Series - Outdoor Use

LED Driver
- General Series
- Outdoor Use

- General Series
- Outdoor Use
- Other Types

LED Driver - General Series - Indoor Use

LED Driver
Intelligent Series

LED Driver
Intelligent Series

LED Driver
- Programmable Serie
- Clock Control Series

General Power Supplies - MF Series

PU025 Series - Constant Current

Features

Input voltage range: 90-305VAC
 High efficiency: 87% typical
 Active PFC: 0.97 typical

IP66 compliant

Protections: OVP, OLP, SCP
 Comply with UL8750, UL1310, UL1012, IEC61347-1, IEC61347-2-13

• UL/CE

• 5-year warranty



Electrical Specifications

Input voltage range	90~305VAC
Frequency	47~63Hz
Power factor	0.99 at 110VAC; 0.97 at 220VAC (typical)
Inrush current	15A MAX (25°C at 230VAC, cold start)
Input current	0.4A MAX at 110VAC; 0.2A MAX at 220VAC
Efficiency	88% (typical) at 220VAC maximum load
Maximum power	25W
Line regulation	± 3%
Load regulation	± 3%
Leakage current	0.5mA MAX (at 277VAC 50Hz input)
Hold-up time	Half cycle
Protections	Over voltage, over Load, short circuit

Environmental Specifications

Operating temperature	-30℃ ~ +60℃
Storage temperature	-40℃ ~ +85℃
Maximum case temperature	90℃
Humidity	5% ~ 100%RH
Cooling method	Convection
Isolation voltage	Input / output 3750VAC
Vibration	5-55Hz/2g, 30minutes
MTBF	300,000 hours full load at 25℃ ambient
Life time	50,000 hours at 40°C ambient

CUL	UL8750, UL935, UL1012, UL1310 Class 2, CSA-C22.2 No. 107.1, CSA-C22.2 NO. 223-M91 Class 2
CE	EN 61347-1, EN61347-2-13
Conducted emissions	FCC Part15 / EN55015 Class B
Radiated emissions	FCC Part15 / EN55015 Class B
Harmonic current emissions	EN61000-3-2
Voltage fluctuations and flicker	EN61000-3-3
Electrostatic discharge	EN61000-4-2
RFE field susceptibility	EN61000-4-3
Electrical fast transient	EN61000-4-4
Surge immunity test	EN61000-4-5
Conducted radio frequency	EN61000-4-6
Power frequency magnetic field test	EN61000-4-8
Voltage dips	EN61000-4-11
Electromagnetic immunity	EN61547

Model Specifications - constant current

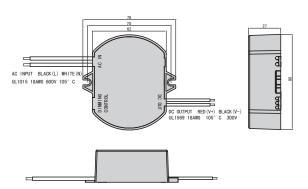
Part Number	Output Current	Output Voltage	Current Accuracy	Efficiency (typical)	
Fait Nullibei	Output Current	Output voltage	Current Accuracy	110VAC	220VAC
PU025A035AQ	350mA	24-72VDC	± 5%	87.0%	88.0%
PU025A045AQ	450mA	19-56VDC	± 5%	87.0%	88.0%
PU025A062AQ	620mA	13-41VDC	± 5%	86.0%	87.0%
PU025A070AQ	700mA	12-36VDC	± 5%	85.0%	86.0%
PU025A085AQ	850mA	10-30VDC	± 5%	85.0%	86.0%
PU025A105AQ	1050mA	8-24VDC	± 5%	84.0%	85.0%
PU025A125AQ	1250mA	7-20VDC	± 5%	84.0%	85.0%
PU025A140AQ	1400mA	6-18VDC	± 5%	83.0%	84.0%
PU025A156AQ	1560mA	6-16VDC	± 5%	82.0%	83.0%
PU025A175AQ	1750mA	5-15VDC	± 5%	81.0%	82.0%
PU025A208AQ	2080mA	4-12VDC	± 5%	81.0%	82.0%

■ Model Specifications - dimming control

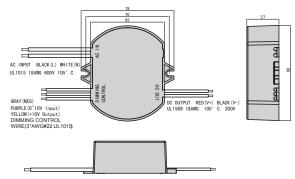
Part Number	Output Current	Output Valtage	Current Accuracy	Efficiency (typical)	
Fart Number	Output Current Output Voltage		Gurrent Accuracy	110VAC	220VAC
PU025A035AQD	350mA	24-72VDC	± 5%	85.0%	86.0%
PU025A045AQD	450mA	19-56VDC	± 5%	85.0%	86.0%
PU025A062AQD	620mA	13-41VDC	± 5%	84.0%	85.0%
PU025A070AQD	700mA	12-36VDC	± 5%	83.0%	84.0%
PU025A085AQD	850mA	10-30VDC	± 5%	83.0%	84.0%
PU025A105AQD	1050mA	8-24VDC	± 5%	82.0%	83.0%
PU025A125AQD	1250mA	7-20VDC	± 5%	82.0%	83.0%
PU025A140AQD	1400mA	6-18VDC	± 5%	81.0%	82.0%
PU025A156AQD	1560mA	6-16VDC	± 5%	80.0%	81.0%
PU025A175AQD	1750mA	5-15VDC	± 5%	79.0%	80.0%
PU025A208AQD	2080mA	4-12VDC	± 5%	79.0%	80.0%

Mechanical Outline (unit: mm)

Constant Current



Constant Current with Dimming Control



LED Driver

- General Series - Outdoor Use

LED Driver
- General Series
- Outdoor Use
- MII Series

- General Series
- Outdoor Use
- Other Types

LED Driver - General Serie: - Indoor Use

LED Driver
- Intelligent Series

LED Driver
Intelligent Series

LED Driver
- Programmable Series

General Power Supplies - MF Series

PU040 Series - Constant Current / Voltage Output & Dimming Control

Features

Input voltage range: 90-305VAC
High efficiency: 88% typical
Active PFC: 0.97 typical

• IP66 compliant

• Protections: OVP, OCP, SCP

• Comply with UL8750, UL1310, IEC61347-1, IEC61347-2-13

• UL/CE

• Dimming control: 0 ~ 10VDC

• 5-year warranty



 $95\times70\times32mm$

Electrical Specifications

Input voltage range	90~305 VAC	
Frequency	47~63Hz	
Power factor	0.97 at 110VAC; 0.92 at 220VAC (typical)	
Inrush current	15A MAX (25℃ at 220VAC, cold start)	
Input current	0.5A MAX at 110VAC; 0.25A MAX at 220VAC	
Efficiency	88% (typical) at 220VAC maximum load	
Maximum power	40W	
Line regulation	± 3%	
Load regulation	± 3%	
Leakage current	0.3mA MAX	
Hold-up time	Half cycle	
Protections	Over voltage, over current, short circuit	

Environmental Specifications

Operating temperature	-30℃ ~ +60℃		
Storage temperature	-40℃ ~ +85℃		
Maximum case temperature	90℃		
Humidity	5% ~ 100%RH		
Cooling method	Convection		
Isolation voltage	Input / output 3750VAC		
Vibration	5-55Hz/2g, 30minutes		
MTBF	300,000 hours full load at 25°C ambient		
Life time	50,000 hours at 50°C ambient		
Reference dimension (L × W × H)	95 × 70 × 32 (mm)		

CUL	UL8750, UL935, UL1012, UL1310,CSA-C22.2 No. 107.1, CSA-C22.2 NO. 223-M91 Class 2		
CE	EN 61347-1, EN61347-2-13		
Conducted emissions	FCC Part15 / EN55015 Class B		
Radiated emissions	FCC Part15 / EN55015 Class B		
Harmonic current emissions	EN61000-3-2		
Voltage fluctuations and flicker	EN61000-3-3		
Electrostatic discharge	EN61000-4-2		
RFE field susceptibility	EN61000-4-3		
Electrical fast transient	EN61000-4-4		
Conducted radio frequency	EN61000-4-6		
Power frequency magnetic field test	EN61000-4-8		
Voltage dips	EN61000-4-11		
Electromagnetic immunity	EN61547		

Model Specifications - constant current

Part Number	Output Current	nt Output Voltage	Current Accuracy	Efficiency (typical)	
Part Number	Output Gurrent	Output voitage		110VAC	220VAC
PU040A035AQ	350mA	38-114VDC	± 5%	87%	88%
PU040A045AQ	450mA	30-89VDC	± 5%	87%	88%
PU040A070AQ	700mA	18-54VDC	± 5%	86%	87%
PU040A090AQ	900mA	18-45VDC	± 5%	86%	87%
PU040A105AQ	1050mA	12-36VDC	± 5%	86%	87%
PU040A120AQ	1200mA	11-33VDC	± 5%	86%	87%
PU040A140AQ	1400mA	10-29VDC	± 5%	86%	87%
PU040A166AQ	1660mA	8-24VDC	± 5%	85%	86%
PU040A182AQ	1820mA	12-22VDC	± 5%	85%	86%
PU040A200AQ	2000mA	10-20VDC	± 5%	84%	85%
PU040A222AQ	2220mA	6-18VDC	± 5%	84%	85%
PU040A333AQ	3330mA	4-12VDC	± 5%	83%	84%

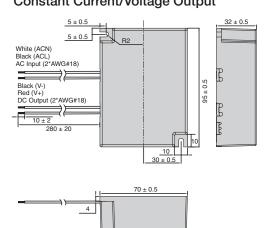
Model Specifications - constant voltage

Part Number	Output Voltage MAX Output Current	MAY Output Courses	Valtage Assument	Efficiency (typical)	
Fart Number		Voltage Accuracy	110VAC	220VAC	
PU040A048AP	48VDC	830mA	± 5%	86%	87%
PU040A036AP	36VDC	1100mA	± 5%	86%	87%
PU040A024AP	24VDC	1670mA	± 5%	85%	86%
PU040A018AP	18VDC	2220mA	± 5%	84%	85%
PU040A012AP	12VDC	3330mA	± 5%	83%	84%
PU040A009AP	9VDC	4450mA	± 5%	82%	83%

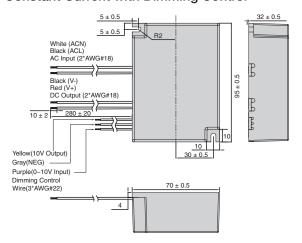
■ Model Specifications - dimming control (0~10V)

Part Number	Output Current	Output Current Output Voltage	Current Assums	Efficiency (typical)	
Part Number	Output Current		Current Accuracy	110VAC	220VAC
PU040A035AQD	350mA	38-114VDC	± 5%	87%	88%
PU040A045AQD	450mA	30-89VDC	± 5%	87%	88%
PU040A070AQD	700mA	18-54VDC	± 5%	86%	87%
PU040A090AQD	900mA	18-45VDC	± 5%	86%	87%
PU040A105AQD	1050mA	12-36VDC	± 5%	86%	87%
PU040A120AQD	1200mA	11-33VDC	± 5%	86%	87%
PU040A140AQD	1400mA	10-29VDC	± 5%	86%	87%
PU040A166AQD	1660mA	8-24VDC	± 5%	85%	86%
PU040A182AQD	1820mA	12-22VDC	± 5%	85%	86%
PU040A200AQD	2000mA	10-20VDC	± 5%	84%	85%
PU040A222AQD	2220mA	6-18VDC	± 5%	84%	85%
PU040A333AQD	3330mA	4-12VDC	± 5%	83%	84%

Mechanical Outline (unit: mm) Constant Current/Voltage Output



Constant Current with Dimming Control



LED Driver - General Serie - Outdoor Use - Other Types

LED Driver - General Serie - Indoor Use

ED Driver Intelligent Ser 50W Intelligent Se

LED Driver - Intelligent Seri - 30W Intelligent Ser

LED Driver
- Programmable Ser
- Clock Control Serie

General Power Suppli - MF Series

LED Driver
- General Series
- Outdoor Use
- PU Series

ED Driver

- General Series
- MU Series
- LED Driver
 General Series
 Outdoor Use
- LED Driver - General Serie - Indoor Use

LED Driver
- Intelligent Series

LED Driver
- Intelligent Series

LED Driver
- Programmable Series

General Power Supplies - MF Series

MU050A Series - Constant Current Output

Features

Input voltage range: 90-305VAC
High efficiency: 92% typical
Active PFC: 0.98 typical

• Lightning protection

• IP67 compliant

• Protections: OVP, SCP, OTP, OLP

 Comply with UL8750, UL1310/UL1012, IEC61347-1, IEC61347-2-13

• UL/CE

• 5-year warranty



 $193\times42.5\times34.5mm$

Electrical Specifications

Input voltage range	90~305VAC	
Frequency	47~63Hz	
Power factor	0.98 at 110VAC; 0.94 at 220VAC (typical)	
Inrush current	15A MAX (25℃, at 220 VAC, cold start)	
Input current	0.7A MAX at 110VAC; 0.35A MAX at 220VAC	
Efficiency	92% (typical) at 220 VAC maximum load	
Maximum power	50W	
Line regulation	±3%	
Load regulation	± 3%	
Leakage current	0.5mA MAX	
Protections	Over voltage, short circuit, over temperature, over load	

Environmental Specifications

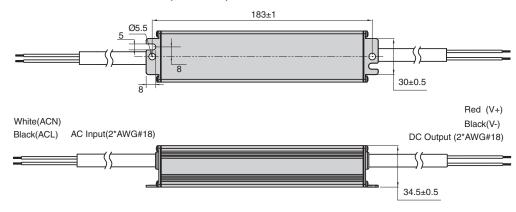
Operating temperature	-30℃ ~ +60℃		
Storage temperature	-40℃ ~ +85℃		
Maximum case temperature	90℃		
Humidity	5% ~ 100%RH		
Cooling method	Convection		
Isolation voltage	Input / output 3750VAC		
MTBF	300,000 hours at full load and 25°C ambient		
Life time	50,000 hours at 50°C ambient		
Reference dimension(L × W × H)	193 × 42.5 × 34.5 (mm)		


CUL	UL8750, UL935, UL1012, UL1310, CSA-C22.2 No. 107.1, CSA-C22.2 NO. 223-M91 Class 2		
CE	EN 61347-1, EN61347-2-13		
Conducted emissions	FCC Part15 / EN55015 Class B		
Radiated emissions	FCC Part15 / EN55015 Class B		
Harmonic current emissions	EN61000-3-2		
Voltage fluctuations and flicker	EN61000-3-3		
Electrostatic discharge	EN61000-4-2		
RFE field susceptibility	EN61000-4-3		
Electrical fast transient	EN61000-4-4		
Surge immunity test	EN61000-4-5		
Conducted radio frequency	EN61000-4-6		
Power frequency magnetic field test	EN61000-4-8		
Voltage dips	EN61000-4-11		
Electromagnetic immunity	EN61547		

Model Specifications - constant current

Part Number	Output Current Output Voltage	Output Voltage	Current Accuracy	Efficiency (typical)	
Fait Number		Output voltage		110VAC	220VAC
MU050A035AQ	350mA	71-142VDC	± 5%	91%	92%
MU050A045AQ	450mA	55-111VDC	± 5%	91%	92%
MU050A070AQ	700mA	36-72VDC	± 5%	90%	91%
MU050A105AQ	1050mA	24-48VDC	± 5%	90%	91%
MU050A119AQ	1190mA	21-42VDC	± 5%	89%	90%
MU050A140AQ	1400mA	18-36VDC	± 5%	89%	90%
MU050A210AQ	2100mA	12-24VDC	± 5%	87.5%	88.5%
MU050A277AQ	2770mA	9-18VDC	± 5%	86.5%	87.5%
MU050A300AQ	3000mA	6-12VDC	± 5%	83.5%	84.5%

Mechanical Outline (unit: mm)





General Power Supplie MF Series

LED Driver
- General Series
- Outdoor Use

LED Driver

- General Serie: - Outdoor Use
- MU Series
- General Series
 Outdoor Use
 Other Types
- LED Driver - General Serie - Indoor Use

LED Driver
- Intelligent Series

LED Driver
Intelligent Series

LED Driver
- Programmable Serie

General
Power Supplies
- MF Series

MU050A Series - Constant Voltage Output

Features

Input voltage range: 90-305VAC
High efficiency: 91% typical
Active PFC: 0.98 typical

Lightning protection

• IP67 compliant

• Protections: OVP, SCP, OTP, OLP

• Comply with UL8750, UL1310/UL1012, IEC61347-1, IEC61347-2-13

• UL/CE

• 5-year warranty



 $193\times42.5\times34.5mm$

Electrical Specifications

Input voltage range	90~305VAC	
Frequency	47~63Hz	
Power factor	0.98 at 110VAC; 0.94 at 220VAC (typical)	
Inrush current	15A MAX (25℃ at 220VAC, cold start)	
Input current	0.7A MAX at 110VAC; 0.35A MAX at 220VAC	
Efficiency	91% (typical) at 220VAC maximum Load	
Maximum power	50W	
Line regulation	±3%	
Load regulation	± 3%	
Leakage current	0.5mA MAX	
Protections	Over Voltage, Short Circuit, Over Temperature, Over Load	

Environmental Specifications

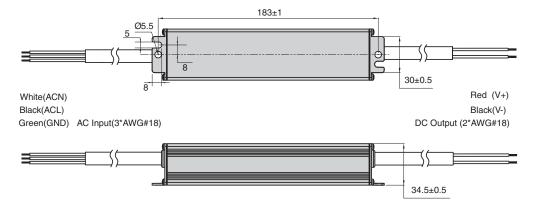
Operating temperature	-30℃ ~ +60℃
Storage temperature	-40℃ ~ +85℃
Maximum case temperature	90℃
Humidity	5% ~ 100%RH
Cooling method	Convection
Isolation voltage	Input / output 3750VAC
MTBF	300,000 hours at full load and 25°C ambient
Life time	50,000 hours at 50°C ambient
Reference dimension (L x W x H)	193 × 42.5 × 34.5 (mm)


UL8750, UL935, UL1012, UL1310,CSA-C22.2 No. 107.1, CSA-C22.2 NO. 223-M91 Class 2		
EN 61347-1, EN61347-2-13		
FCC Part15 / EN55015 Class B		
FCC Part15 / EN55015 Class B		
EN61000-3-2		
EN61000-3-3		
EN61000-4-2		
EN61000-4-3		
EN61000-4-4		
EN61000-4-5		
EN61000-4-6		
EN61000-4-8		
EN61000-4-11		
EN61547		

Model Specifications - Constant Voltage

Part Number	Output Voltage	oltage Max Output Current	Voltage Accuracy	Efficiency	y (typical)
Fait Number			Voltage Accuracy	110VAC	220VAC
MU050A012AP	12VDC	4200mA	± 5%	84%	85%
MU050A018AP	18VDC	2780mA	± 5%	86.5%	87.5%
MU050A024AP	24VDC	2100mA	± 5%	87.5%	88.5%
MU050A036AP	36VDC	1400mA	± 5%	89%	90%
MU050A048AP	48VDC	1050mA	± 5%	90%	91%

Mechanical Outline (unit: mm)





LED Driver

General Series

Outdoor Use

PU Series

LED Driver - General Serie

LED Driver
- General Series
- Outdoor Use

LED Driver - General Serie - Indoor Use

LED Driver
- Intelligent Series

LED Driver
- Intelligent Series

LED Driver
- Programmable Serie

General Power Supplies - MF Series

MU060A Series - Constant Current Output & Dimming Control

Features

Input voltage range: 90-305VAC
 High efficiency: 91% typical
 Active PFC: 0.99 typical

Lightning protectionIP67 compliant


• Protections: OVP, SCP, OTP

• Comply with UL8750, UL1310/UL1012, IEC61347-1, IEC61347-2-13

• UL/CE

• Dimming control: 0 ~ 10 VDC

• 5-year warranty



 $177\times67.5\times37mm$

Electrical Specifications

Input voltage range	90~305VAC		
Frequency	47~63Hz		
Power factor	0.99 at 110VAC; 0.95 at 220VAC (typical)		
Inrush current	50A MAX (25℃ at 220VAC, cold start)		
Input current	0.8A MAX at 110VAC; 0.36A MAX at 220VAC		
Efficiency	91% (typical) at 220VAC maximum load		
Maximum power	60W		
Line regulation	±1%		
Load regulation	± 3%		
Leakage current	1mA MAX		
Protections	Over voltage, short circuit, over temperature		

Environmental Specifications

Operating temperature	-30℃ ~ +70℃		
Storage temperature	-40℃ ~ +85℃		
Maximum case temperature	90℃		
Humidity	5% ~ 100%RH		
Cooling method	Convection		
Isolation voltage	Input/output 3000VAC		
MTBF	300,000 hours full load at 25°C ambient		
Life time	50,000 hours at 50℃ ambient		
Reference dimension (L x W xH)	177 × 67.5 × 37 (mm)		

CUL	UL8750, UL935, UL1012, UL1310,CSA-C22.2 No. 107.1, CSA-C22.2 NO. 223-M91 Class 2		
CE	EN 61347-1, EN61347-2-13		
Conducted emissions	FCC Part15 / EN55015 Class B		
Radiated emissions	FCC Part15 / EN55015 Class B		
Harmonic current emissions	EN61000-3-2		
Voltage fluctuations and flicker	EN61000-3-3		
Electrostatic discharge	EN61000-4-2		
RFE field susceptibility	EN61000-4-3		
Electrical fast transient	EN61000-4-4		
Surge immunity test	EN61000-4-5		
Conducted radio frequency	EN61000-4-6		
Power frequency magnetic field test	EN61000-4-8		
Voltage dips	EN61000-4-11		
Electromagnetic immunity	EN61547		

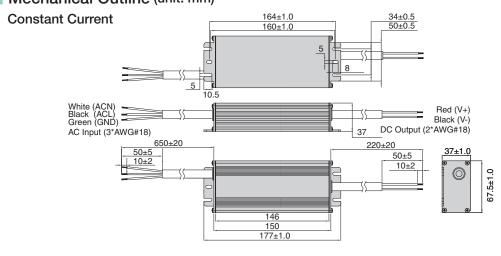
■ Model Specifications - constant current

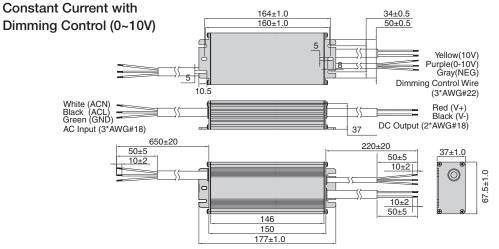
Part Number	Part Number Output Current Output Voltage	Output Voltage	Current Accuracy Efficier		ncy (typical)	
Fart Number	Output Gurrent	Output voltage	Current Accuracy	110VAC	220VAC	
MU060A035AQ	350mA	86-170VDC	± 5%	89%	91%	
MU060A045AQ	450mA	67-134VDC	± 5%	89%	91%	
MU060A070AQ	700mA	43-86VDC	± 5%	88%	90%	
MU060A105AQ	1050mA	29-58VDC	± 5%	88%	90%	
MU060A140AQ	1400mA	21-43VDC	± 5%	88%	90%	
MU060A170AQ	1700mA	18-36VDC	± 5%	88%	90%	
MU060A230AQ	2300mA	13-27VDC	± 5%	87%	89%	
MU060A330AQ	3300mA	9-18VDC	± 5%	86%	88%	
MU060A500AQ	5000mA	6-12VDC	± 5%	85%	87%	

■ Model Specifications - dimming control (0~10V)

Part Number	Output Current	cout Current Output Voltage	Current Accuracy	Efficienc	y (typical)
Part Number	Output Current	Output Voltage	Gurrent Accuracy	110VAC	220VAC
MU060A035AQD	350mA	86-170VDC	± 5%	89%	91%
MU060A045AQD	450mA	67-134VDC	± 5%	89%	91%
MU060A070AQD	700mA	43-86VDC	± 5%	88%	90%
MU060A105AQD	1050mA	29-58VDC	± 5%	88%	90%
MU060A140AQD	1400mA	21-43VDC	± 5%	88%	90%
MU060A170AQD	1700mA	18-36VDC	± 5%	88%	90%
MU060A230AQD	2300mA	13-27VDC	± 5%	87%	89%
MU060A330AQD	3300mA	9-18VDC	± 5%	86%	88%
MU060A500AQD	5000mA	6-12VDC	± 5%	85%	87%

Mechanical Outline (unit: mm)





LED Driver
- General Series
- Outdoor Use
- PU Series

LED Driver

- General Serie: - Outdoor Use
- MII Sorios
- LED Driver
 General Series
 Outdoor Use
- LED Driver
 General Serie
 Indoor Use

LED Driver
- Intelligent Series

LED Driver
Intelligent Series

LED Driver
- Programmable Serie
- Clock Control Serie

General Power Supplies - MF Series

MU060A Series - Constant Voltage Output

Features

Input voltage range: 90-305VAC
High efficiency: 91.5% typical
Active PFC: 0.99 typical


Lightning protection

• IP67 compliant

Protections: OVP, OCP, SCP, OTP
 Comply with UL8750, UL1310/UL1012, IEC61347-1, IEC61347-2-13

• UL/CE

• 5-year warranty



190 × 67.5 × 37mm

Electrical Specifications

Input voltage range	90~305VAC		
Frequency	47~63Hz		
Power factor	0.99 at 110VAC; 0.95 at 220VAC (typical)		
Inrush current	50A MAX (25℃ at 220VAC, cold start)		
Input current	0.8A MAX at 110VAC; 0.38A MAX at 220VAC		
Efficiency	91.5% (typical) at 220VAC maximum load		
Maximum power	60W		
Line regulation	±1%		
Load regulation	± 2%		
Leakage current	1mA MAX		
Protections	Over voltage, over current, short circuit, over temperature		

Environmental Specifications

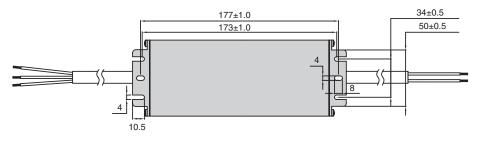
Operating temperature	-30℃ ~ +70℃		
Storage temperature	-40℃ ~ +85℃		
Maximum case temperature	90℃		
Humidity	5% ~ 100%RH		
Cooling method	Convection		
Isolation voltage	Input/output 3000VAC		
MTBF	300,000 hours full load at 25°C ambient		
Life time	50,000 hours at 50°C ambient		
Reference Dimension (L x W x H)	190 × 67.5 × 37 (mm)		

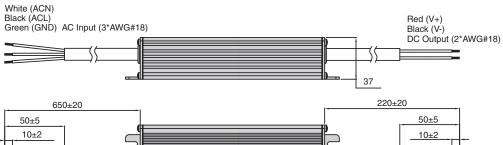
UL8750, UL935, UL1012, UL1310,CSA-C22.2 No. 107.1, CSA-C22.2 NO. 223-M91 Class		
EN 61347-1, EN61347-2-13		
FCC Part15 / EN55015 Class B		
FCC Part15 / EN55015 Class B		
EN61000-3-2		
EN61000-3-3		
EN61000-4-2		
EN61000-4-3		
EN61000-4-4		
EN61000-4-5		
EN61000-4-6		
EN61000-4-8		
EN61000-4-11		
EN61547		

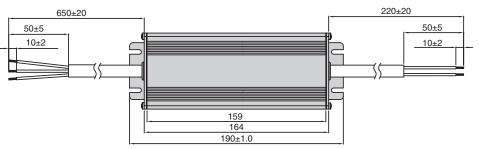
Model Specifications - Constant Voltage


Part Number	Part Number Output Voltage MAX Output Current	Voltago Acquiracy	Efficiency (typical)		
Fart Number	Output voltage	WAX Output Current	Voltage Accuracy	110VAC	220VAC
MU060A012AP	12VDC	5000mA	± 5%	87.5%	89.5%
MU060A024AP	24VDC	2500mA	± 5%	89.5%	91.5%
MU060A036AP	36VDC	1670mA	± 5%	89.5%	91.5%
MU060A042AP	42VDC	1430mA	± 5%	89.5%	91.5%
MU060A048AP	48VDC	1250mA	± 5%	89.5%	91.5%
MU060A054AP	54VDC	1110mA	± 5%	89.5%	91.5%
MU060A081AP	81VDC	740mA	± 5%	89.5%	91.5%
MU060A105AP	105VDC	570mA	± 5%	89.5%	91.5%

Mechanical Outline (unit: mm)









Number

LED Driver
- General Series
- Outdoor Use

LED Driver

- Outdoor Use

LED Driver - General Serie

LED Driver - General Serie - Indoor Use

LED Driver - Intelligent Seri - 50W Intelligent Ser

LED Driver
- Intelligent Serie
- 30W Intelligent Serie

LED Driver
- Programmable Ser

General Power Supplie MF Series

LED Driver
General Series
Outdoor Use
PU Series

LED Driver - General Serie

LED Driver
- General Series

LED Driver - General Serie - Indoor Use

LED Driver
- Intelligent Series

LED Driver
Intelligent Series

LED Driver
- Programmable Series

General
Power Supplies
- MF Series

MU075A Series - Constant Current Output & Dimming Control

Features

Input voltage range: 90-305VAC
High efficiency: 92% typical
Active PFC: 0.99 typical

• Lightning protection

• IP67 compliant

• Protections: OVP, SCP, OTP

• Comply with UL8750, UL1310/UL1012, IEC61347-1, IEC61347-2-13

• UL/CE

• Dimming control: 0 ~ 10VDC

• 5-year warranty



177 × 67.5 × 37mm

Electrical Specifications

Input voltage range	90~305VAC		
Frequency	47~63Hz		
Power factor	0.99 at 110VAC; 0.96 at 220VAC (typical)		
Inrush current	50A MAX (25℃ at 220VAC, cold start)		
Input current	0.9A MAX at 110VAC; 0.42A MAX at 220VAC		
Efficiency	92% (typical) at 220VAC maximum load		
Maximum power	75W		
Line regulation	±1%		
Load regulation	±3%		
Leakage current	1mA MAX		
Protections	Over voltage, short circuit, over temperature		

Environmental Specifications

Operating temperature	-35℃ ~ +70℃		
Storage temperature	-40℃ ~ +85℃		
Maximum case temperature	90℃		
Humidity	5% ~ 100%RH		
Cooling method	Convection		
Isolation voltage	Input / output 3000VAC		
MTBF	300,000 hours full load at 25°C ambient		
Life time	50,000 hours at 50℃ ambient		
Reference dimension (L x W x H)	177 × 67.5 × 37 (mm)		

CUL	UL8750, UL935, UL1012, UL1310,CSA-C22.2 No. 107.1, CSA-C22.2 NO. 223-M91 Class 2			
CE	EN 61347-1, EN61347-2-13			
Conducted emissions	FCC Part15 / EN55015 Class B			
Radiated emissions	FCC Part15 / EN55015 Class B			
Harmonic current emissions	EN61000-3-2			
Voltage fluctuations and flicker	EN61000-3-3			
Electrostatic discharge	EN61000-4-2			
RFE field susceptibility	EN61000-4-3			
Electrical fast transient	EN61000-4-4			
Surge immunity test	EN61000-4-5			
Conducted radio frequency	EN61000-4-6			
Power frequency magnetic field test	EN61000-4-8			
Voltage dips	EN61000-4-11			
Electromagnetic immunity	EN61547			

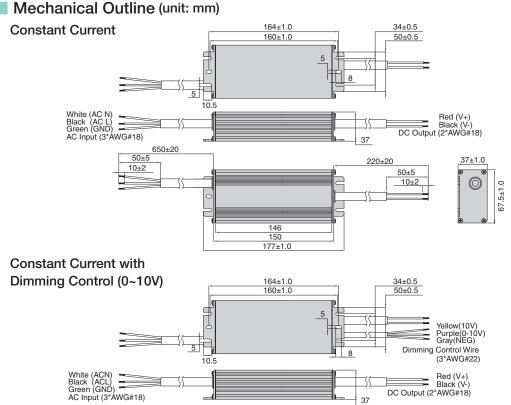
Model Specifications - Constant Current

Part Number	Output Current	Output Voltage	Current Accuracy	Efficiency (typical)	
Fait Number	Output Current Output voltage	Output voltage		110VAC	220VAC
MU075A035AQ	350mA	107-214VDC	± 5%	90%	92%
MU075A045AQ	450mA	83-166VDC	± 5%	90%	92%
MU075A070AQ	700mA	54-108VDC	± 5%	89%	91%
MU075A105AQ	1050mA	36-72VDC	± 5%	88%	90%
MU075A140AQ	1400mA	27-54VDC	± 5%	88%	90%
MU075A210AQ	2100mA	18-36VDC	± 5%	87%	89%
MU075A280AQ	2800mA	13-27VDC	± 5%	87%	89%
MU075A375AQ	3750mA	10-20VDC	± 5%	86%	88%
MU075A500AQ	5000mA	7-15VDC	± 5%	86%	88%

■ Model Specifications - Dimming Control (0~10V)

Part Number	Output Current	Output Voltage	Current Acquirecy	Efficiency (typical)	
Fart Number	Output Current Output Voltage	Current Accuracy	110VAC	220VAC	
MU075A035AQD	350mA	107-214VDC	± 5%	90%	92%
MU075A045AQD	450mA	83-166VDC	± 5%	90%	92%
MU075A070AQD	700mA	54-108VDC	± 5%	89%	91%
MU075A105AQD	1050mA	36-72VDC	± 5%	88%	90%
MU075A140AQD	1400mA	27-54VDC	± 5%	88%	90%
MU075A210AQD	2100mA	18-36VDC	± 5%	87%	89%
MU075A280AQD	2800mA	13-27VDC	± 5%	87%	89%
MU075A375AQD	3750mA	10-20VDC	± 5%	86%	88%
MU075A500AQD	5000mA	7-15VDC	± 5%	84%	86%

Mechanical Outline (unit: mm)



146 150

177±1.0

650±20

10±2

37

50±5

10±2 50±5

220±20

37±1.0

67.5±1.0

LED Driver
- General Series
- Outdoor Use

LED Driver

- General Series - Outdoor Use
- MU Series
- General Series
 Outdoor Use
 Other Types
- LED Driver - General Serie - Indoor Use

LED Driver
- Intelligent Series

LED Driver
- Intelligent Series

LED Driver
- Programmable Serie

General Power Supplies - MF Series

MU075A Series - Constant Voltage Output

Features

Input voltage range: 90-305VAC
High efficiency: 92% typical
Active PFC: 0.99 typical

Lightning protection

• IP67 compliant

Protections: OVP, OCP, SCP, OTPComply with UL8750, UL1310/UL1012, IEC61347-1,

IEC61347-2-13

- UL/CE
- 5-year warranty



190 × 67.5 × 37mm

Electrical Specifications

Input voltage range	90~305VAC		
Frequency	47~63Hz		
Power factor	0.99 at 110VAC; 0.95 at 220VAC (typical)		
Inrush current	50A MAX (25℃ at 220VAC, cold start)		
Input current	0.9A MAX at 110VAC; 0.45A MAX at 220VAC		
Efficiency	92% (typical) at 220VAC maximum load		
Maximum power	75W		
Line regulation	±1%		
Load regulation	± 2%		
Leakage current	1mA MAX		
Protections	Over voltage, over current, short circuit, over temperature		

Environmental Specifications

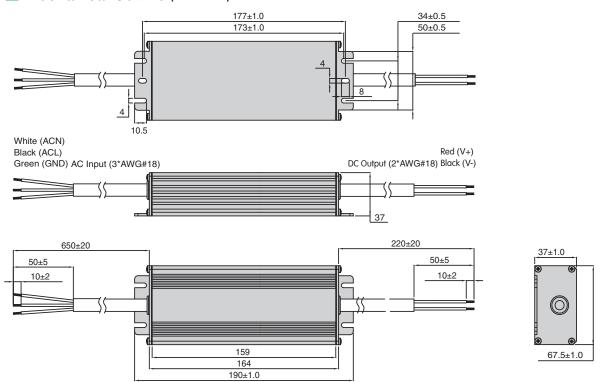
Operating temperature	-35℃ ~ +70℃		
Storage temperature	-40℃ ~ +85℃		
Maximum case temperature	90℃		
Humidity	5% ~ 100%RH		
Cooling method	Convection		
Isolation voltage	Input / output 3000VAC		
MTBF	300,000 hours full load at 25℃ ambient		
Life time	50,000 hours at 50℃ ambient		
Reference Dimension (L x W x H)	190 × 67.5 × 37 (mm)		

CUL	UL8750, UL935, UL1012, UL1310,CSA-C22.2 No. 107.1, CSA-C22.2 NO. 223-M91 Class 2			
CE	EN 61347-1, EN61347-2-13			
Conducted emissions	FCC Part15 / EN55015 Class B			
Radiated emissions	FCC Part15 / EN55015 Class B			
Harmonic current emissions	EN61000-3-2			
Voltage fluctuations and flicker	EN61000-3-3			
Electrostatic discharge	EN61000-4-2			
RFE field susceptibility	EN61000-4-3			
Electrical fast transient	EN61000-4-4			
Surge immunity test	EN61000-4-5			
Conducted radio frequency	EN61000-4-6			
Power frequency magnetic field test	EN61000-4-8			
Voltage dips	EN61000-4-11			
Electromagnetic immunity	EN61547			
Liectromagnetic inimunity	LN01047			

Model Specifications - Constant Voltage

Part Number	Output Voltage	Output Voltage MAX Output Current	Voltage Accuracy	Efficiency (typical)	
Fait Number	Output voltage			110VAC	220VAC
MU075A012AP	12VDC	6.25A	± 5%	88%	90%
MU075A024AP	24VDC	3.13A	± 5%	90%	92%
MU075A036AP	36VDC	2.08A	± 5%	90%	92%
MU075A042AP	42VDC	1.79A	± 5%	90%	92%
MU075A048AP	48VDC	1.56A	± 5%	90%	92%
MU075A054AP	54VDC	1.39A	± 5%	90%	92%
MU075A081AP	81VDC	0.93A	± 5%	90%	92%
MU075A105AP	105VDC	0.71A	± 5%	90%	92%

Mechanical Outline (unit: mm)



LED Driver
- General Series
- Outdoor Use

LED Driver

LED Driver
- General Series
- Outdoor Use

LED Driver - General Serie - Indoor Use

LED Driver
- Intelligent Series

LED Driver
Intelligent Series

LED Driver
- Programmable Series

General Power Supplies - MF Series

MU096A Series - Constant Current Output & Dimming Control

Features

Input voltage range: 90-305VAC
 High efficiency: 90% typical
 Active PFC: 0.99 typical

Lightning protectionIP67 compliant

• Protections: OVP, SCP, OTP

 Comply with UL8750, UL1310/UL1012, IEC61347-1, IEC61347-2-13

• UL/CE

• Dimming control: 0 ~ 10VDC

• 5-year warranty



 $201\times67.5\times37mm$

Electrical Specifications

Input voltage range	90~305VAC		
Frequency	47~63Hz		
Power factor	0.99 at 110VAC; 0.96 at 220VAC		
Inrush current	50A MAX (25℃ at 220VAC, cold start)		
Input current	1.2A MAX at 110VAC; 0.6A MAX at 220VAC		
Efficiency	up to 90%		
Maximum power	96W		
Line regulation	±1%		
Load regulation	±3%		
Leakage current	1mA MAX		
Protections	Over voltage, short circuit, over temperature		

Environmental Specifications

Operating temperature	-35℃ ~ +70℃		
Storage temperature	-40℃ ~ +85℃		
Maximum case temperature	90℃		
Humidity	5% ~ 100%RH		
Cooling method	Convection		
Isolation voltage	Input / output 3000VAC		
MTBF	300,000 hours full load at 25℃ ambient		
Life time	50,000 hours at 50 ℃ ambient		
Reference dimension (L x W x H)	201 × 67.5 × 37 (mm)		

CUL	UL8750, UL935, UL1012, UL1310 Class 2, CSA-C22.2 No.107.1 CSA-C22.2 No.223-M91 Class 2
CE	EN 61347-1, EN61347-2-13
Conducted emissions	FCC Part15 / EN55015 Class B
Radiated emissions	FCC Part15 / EN55015 Class B
Harmonic current emissions	EN61000-3-2
Voltage fluctuations and flicker	EN61000-3-3
Electrostatic discharge	EN61000-4-2
RFE field susceptibility	EN61000-4-3
Electrical fast transient	EN61000-4-4
Surge immunity test	EN61000-4-5
Conducted radio frequency	EN61000-4-6
Power frequency magnetic field test	EN61000-4-8
Voltage dips	EN61000-4-11
Electromagnetic immunity	EN61547

Model Specifications - Constant Current

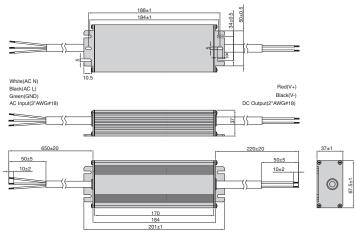
Part Number	Output Current	Output Voltage	Current Accuracy	Efficiency (typical)	
Fart Number	Output Current Output Voltage	Output voltage		110VAC	220VAC
MU096A175AQ	1750mA	55V	± 5%	88%	90%
MU096A210AQ	2100mA	46V	± 5%	87%	89%
MU096A245AQ	2450mA	39V	± 5%	87%	89%
MU096A280AQ	2800mA	34V	± 5%	87%	89%
MU096A315AQ	3150mA	30.5V	± 5%	86%	88%
MU096A357AQ	3570mA	27V	± 5%	86%	88%
MU096A420AQ	4200mA	23V	± 5%	86%	88%

■ Model Specifications - Dimming Control (0~10V)

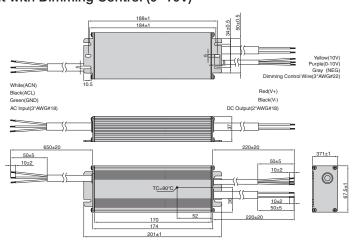
Part Number	Output Current Output Voltage	Outrout Valtage	Current Accuracy	Efficiency (typical)	
Fart Number		Current Accuracy	110VAC	220VAC	
MU096A175AQD	1750mA	55V	± 5%	88%	90%
MU096A210AQD	2100mA	46V	± 5%	87%	89%
MU096A245AQD	2450mA	39V	± 5%	87%	89%
MU096A280AQD	2800mA	34V	± 5%	87%	89%
MU096A315AQD	3150mA	30.5V	± 5%	86%	88%
MU096A357AQD	3570mA	27V	± 5%	86%	88%
MU096A420AQD	4200mA	23V	± 5%	86%	88%

Mechanical Outline (unit: mm)

Constant Current



Constant Current with Dimming Control (0~10V)



LED Driver

General Series

Outdoor Use

PU Series

LED Driver

- General Series
 Outdoor Use
- MIL Corico
- LED Driver
 General Series
 Outdoor Use

LED Driver
- General Serie
- Indoor Use

LED Driver
- Intelligent Series

LED Driver
Intelligent Series

LED Driver
- Programmable Serie
- Clock Control Serie

General Power Supplies - MF Series

MU096A Series - Constant Voltage Output

Features

Input voltage range: 90-305VAC
High efficiency: up to 90%
Active PFC: 0.99 typical

Lightning protectionIP67 compliant

• Protections: OVP, OCP, SCP, OTP

• Comply with UL8750, UL1310/UL1012, IEC61347-1, IEC61347-2-13

• UL/CE

• 5-year warranty



 $201\times67.5\times37mm$

Electrical Specifications

Input voltage range	90~305VAC	
Frequency	47~63Hz	
Power factor	0.99 at 110VAC; 0.96 at 220VAC	
Inrush current	50A MAX (25℃ at 220VAC, cold start)	
Input current	1.2A MAX at 110VAC; 0.6A MAX at 220VAC	
Efficiency	up to 90%	
Maximum power	96W	
Line regulation	±1%	
Load regulation	± 2%	
Leakage current	1mA MAX	
Protections	Over voltage, over current, short circuit, over temperature	

Environmental Specifications

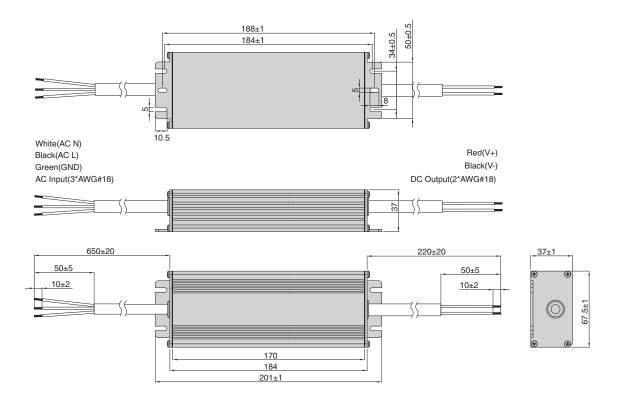
Operating temperature	-35℃ ~ +70℃	
Storage temperature	-40℃ ~ +85℃	
Maximum case temperature	90℃	
Humidity	5% ~ 100%RH	
Cooling method	Convection	
Isolation voltage	Input / output 3000VAC	
MTBF	300,000 hours full load at 25℃ ambient	
Life time	50,000 hours at 50°C ambient	
Reference Dimension (L x W x H)	201 × 67.5 × 37 (mm)	

CUL	UL8750, UL935, UL1012, UL1310 Class 2, CSA-C22.2 No.107.1 CSA-C22.2 No.223-M91 Class 2
CE	EN 61347-1, EN61347-2-13
Conducted emissions	FCC Part15 / EN55015 Class B
Radiated emissions	FCC Part15 / EN55015 Class B
Harmonic current emissions	EN61000-3-2
Voltage fluctuations and flicker	EN61000-3-3
Electrostatic discharge	EN61000-4-2
RFE field susceptibility	EN61000-4-3
Electrical fast transient	EN61000-4-4
Surge immunity test	EN61000-4-5
Conducted radio frequency	EN61000-4-6
Power frequency magnetic field test	EN61000-4-8
Voltage dips	EN61000-4-11
Electromagnetic immunity	EN61547

Model Specifications - Constant Voltage

Part Number	Output Voltage MAX Output Current	MAY Output Current	Voltage Acquirecy	Efficiency (typical)	
Fait Number		Voltage Accuracy	110VAC	220VAC	
MU096A024AP	24 VDC	4.0A	± 5%	86%	88%
MU096A028AP	28VDC	3.4A	± 5%	86%	88%
MU096A036AP	36 VDC	2.66A	± 5%	87%	89%
MU096A042AP	42 VDC	2.25A	± 5%	87%	89%
MU096A048AP	48 VDC	2.0A	± 5%	87%	89%
MU096A054AP	54 VDC	1.77A	± 5%	88%	90%

Mechanical Outline (unit: mm)



ED Driver
General Series
Outdoor Use

LED Driver General Serie

LED Driver
- General Series
- Outdoor Use

LED Driver - General Serie - Indoor Use

LED Driver
- Intelligent Series

LED Driver
- Intelligent Series

LED Driver
- Programmable Seri

General Power Supplies - MF Series

MU100A Series - Constant Current Output & Dimming Control

Features

Input voltage range: 90-305VAC
 High efficiency: 92% typical
 Active PFC: 0.99 typical

Lightning protectionIP67 compliant

• Protections: OVP, SCP, OTP

 Comply with UL8750,UL1012,CSA-C22.2 No. 107.1, IEC61347-1,IEC61347-2-13

• UL/CE

• Dimming Control: 0 ~ 10VDC

• 5-year warranty



221 × 67.5 × 37mm

Electrical Specifications

Input voltage range	90~305VAC	
Frequency	47~63Hz	
Power factor	0.99 at 110VAC; 0.96 at 220VAC (typical)	
Inrush current	65 A MAX (25℃, at 220VAC, cold start)	
Input current	1.3A MAX at 110VAC; 0.6A MAX at 220VAC	
Efficiency	92% (typical) at 220VAC maximum load	
Maximum power	100W	
Line regulation	±1%	
Load regulation	± 3%	
Leakage current	1mA MAX	
Protections	Over voltage, short circuit, over temperature	

Environmental Specifications

Operating temperature	-35℃ ~ +70℃	
Storage temperature	-40°C ~ +85°C	
Maximum case temperature	90℃	
Humidity	5% ~ 100%RH	
Cooling method	Convection	
Isolation voltage	Input / output 3000VAC	
MTBF	300,000 hours full load at 25℃ ambient	
Life time	50,000 hours at 50 °C ambient	
Reference Dimension (L x W x H)	221 × 67.5 × 37(mm)	

CUL	UL8750,UL1012,CSA-C22.2 No. 107.1	
CE	EN 61347-1, EN61347-2-13	
Conducted emissions	FCC Part15 / EN55015 Class B	
Radiated emissions	FCC Part15 / EN55015 Class B	
Harmonic current emissions	EN61000-3-2	
Voltage fluctuations and flicker	EN61000-3-3	
Electrostatic discharge	EN61000-4-2	
RFE field susceptibility	EN61000-4-3	
Electrical fast transient	EN61000-4-4	
Surge immunity test	EN61000-4-5	
Conducted radio frequency	EN61000-4-6	
Power frequency magnetic field test	EN61000-4-8	
Voltage dips	EN61000-4-11	
Electromagnetic immunity	EN61547	

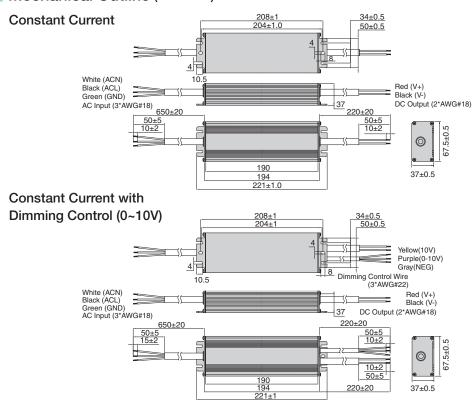
Model Specifications - Constant Current

Part Number	Output Current	Output Voltage	Current Accuracy	Efficiency (typical)	
Fait Number	Output Guitein	Output Guirent Output Voltage	Current Accuracy	110VAC	220VAC
MU100A035AQ	350mA	172-286VDC	± 5%	90%	92%
MU100A045AQ	450mA	132-222VDC	± 5%	90%	92%
MU100A070AQ	700mA	86-143VDC	± 5%	89%	91%
MU100A105AQ	1050mA	57-95VDC	± 5%	89%	91%
MU100A140AQ	1400mA	43-71VDC	± 5%	89%	91%
MU100A175AQ	1750mA	34-57VDC	± 5%	89%	91%
MU100A210AQ	2100mA	29-48VDC	± 5%	89%	91%
MU100A245AQ	2450mA	25-41VDC	± 5%	89%	91%
MU100A280AQ	2800mA	22-36VDC	± 5%	88%	90%
MU100A315AQ	3150mA	19-32VDC	± 5%	88%	90%
MU100A357AQ	3570mA	17-28VDC	± 5%	88%	90%
MU100A420AQ	4200mA	14-24VDC	± 5%	88%	90%

■ Model Specifications - Dimming Control (0~10V)

Part Number	Output Current	Output Voltage	Output Voltage Current Accuracy	Efficiency (typical)	
Fait Number	Output Gurrent		Current Accuracy	110VAC	220VAC
MU100A035AQD	350mA	172-286VDC	± 5%	90%	92%
MU100A045AQD	450mA	132-222VDC	± 5%	90%	92%
MU100A070AQD	700mA	86-143VDC	± 5%	89%	91%
MU100A105AQD	1050mA	57-95VDC	± 5%	89%	91%
MU100A140AQD	1400mA	43-71VDC	± 5%	89%	91%
MU100A175AQD	1750mA	34-57VDC	± 5%	89%	91%
MU100A210AQD	2100mA	29-48VDC	± 5%	89%	91%
MU100A245AQD	2450mA	25-41VDC	± 5%	89%	91%
MU100A280AQD	2800mA	22-36VDC	± 5%	88%	90%
MU100A315AQD	3150mA	19-32VDC	± 5%	88%	90%
MU100A357AQD	3570mA	17-28VDC	± 5%	88%	90%
MU100A420AQD	4200mA	14-24VDC	± 5%	88%	90%

Mechanical Outline (unit: mm)



LED Driver
- General Series
- Outdoor Use

LED Driver

- General Serie - Outdoor Use
- MIL Carios
- LED Driver
 General Series
 Outdoor Use

LED Driver
- General Serie
- Indoor Use

LED Driver
- Intelligent Series

LED Driver
Intelligent Series

LED Driver
- Programmable Serie
- Clock Control Series

General Power Supplies - MF Series

MU100A Series - Constant Voltage Output

Features

Input voltage range: 90-305VAC
High efficiency: 93% typical
Active PFC: 0.99 typical

Lightning protectionIP67 compliant

 Protections: OVP, OCP, SCP, OTP
 Comply with UL8750,UL1012,CSA-C22.2 No. 107.1, IEC61347-1,IEC61347-2-13

• UL/CE

• 5-year warranty



 $221\times67.5\times37mm$

Electrical Specifications

Input voltage range	90~305VAC	
Frequency	47~63Hz	
Power factor	0.99 at 110VAC; 0.95 at 220VAC (typical)	
Inrush current	65A MAX (25℃, at 220VAC, cold start)	
Input current	1.2A MAX at 110 VAC; 0.6A MAX at 220VAC	
Efficiency	93% (typical) at 220VAC maximum load	
Maximum power	100W	
Line regulation	± 1%	
Load regulation	± 2%	
Leakage current	1mA MAX	
Protections	Over voltage, over current, short circuit, over temperature	

Environmental Specifications

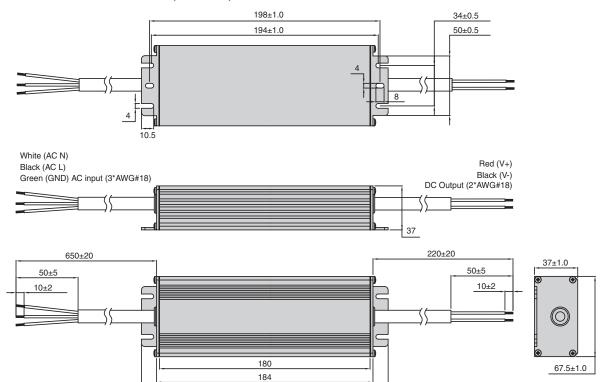
Operating temperature	-35℃ ~ +70℃	
Storage temperature	-40℃ ~ +85℃	
Maximum case temperature	90℃	
Humidity	5% ~ 100%RH	
Cooling method	Convection	
Isolation voltage	Input / output 3000VAC	
MTBF	300,000 hours full load at 25℃ ambient	
Life time	50,000 hours at 50°C ambient	
Reference dimension (L x W x H)	211 × 67.5 × 37 (mm)	

CUL	UL8750,UL1012,CSA-C22.2 No. 107.1
CE	EN 61347-1, EN61347-2-13
Conducted emissions	FCC Part15 / EN55015 Class B
Radiated emissions	FCC Part15 / EN55015 Class B
Harmonic current emissions	EN61000-3-2
Voltage fluctuations and flicker	EN61000-3-3
Electrostatic discharge	EN61000-4-2
RFE field susceptibility	EN61000-4-3
Electrical fast transient	EN61000-4-4
Surge immunity test	EN61000-4-5
Conducted radio frequency	EN61000-4-6
Power frequency magnetic field test	EN61000-4-8
Voltage dips	EN61000-4-11
Electromagnetic immunity	EN61547

Model Specifications - constant voltage

Part Number	Output Voltage MAX Outpu	MAX Output Current	Output Current Voltage Accuracy	Efficiency (typical)	
Part Number	Output voltage	WAX Output Current	voltage Accuracy	110VAC	220VAC
MU100A012AP	12VDC	8.33A	± 5%	89%	91%
MU100A024AP	24VDC	4.17A	± 5%	90%	92%
MU100A036AP	36VDC	2.77A	± 5%	90%	92%
MU100A042AP	42VDC	2.38A	± 5%	90%	92%
MU100A048AP	48VDC	2.08A	± 5%	90%	92%
MU100A054AP	54VDC	1.85A	± 5%	90%	92%
MU100A081AP	81VDC	1.23A	± 5%	91%	93%
MU100A105AP	105VDC	0.95A	± 5%	91%	93%

Mechanical Outline (unit: mm)



221±1.0

ED Driver
General Series
Outdoor Use
PU Series

LED Driver - General Serie

LED Driver
- General Series
- Outdoor Use

LED Driver
- General Serie
- Indoor Use

LED Driver
- Intelligent Series

LED Driver - Intelligent Series - 30W Intelligent Series

LED Driver
- Programmable Serie

General Power Supplies - MF Series

MU150A Series - Constant Current Output & Dimming Control

Features

Input voltage range: 90-305VAC
High efficiency: 92% typical
Active PFC: 0.99 typical

Lightning protectionIP67 compliant

• Protections: OVP, SCP, OTP

 Comply with UL8750,UL1012,CSA-C22.2 No. 107.1, IEC61347-1,IEC61347-2-13

• UL/CE

• Dimming control: 0 ~ 10VDC

• 5-year warranty



 $205\times86\times43mm$

Electrical Specifications

Input voltage range	90~305VAC		
Frequency	47~63Hz		
Power factor	0.99 at 110VAC; 0.96 at 220VAC (typical)		
Inrush current	65A MAX (25℃ at 220VAC, cold start)		
Input current	1.8A MAX at 110VAC; 0.9A MAX at 220VAC		
Efficiency	92% (typical) at 220VAC maximum load		
Maximum power	150 W		
Line regulation	±1%		
Load regulation	±3%		
Leakage current	1mA MAX		
Protections	Over voltage, short circuit, over temperature		

Environmental Specifications

Operating temperature	-35℃ ~ +70℃		
Storage temperature	-40℃ ~ +85℃		
Maximum case temperature	90℃		
Humidity	5% ~ 100%RH		
Cooling method	Convection		
Isolation voltage	Input / output 3000VAC		
MTBF	300,000 hours full load at 25°C ambient		
Life time	50,000 hours at 50°C ambient		
Reference dimension (L x W x H)	205 × 86 × 43 (mm)		

CUL	UL8750,UL1012,CSA-C22.2 No. 107.1		
CE	EN 61347-1, EN61347-2-13		
Conducted emissions	FCC Part15 / EN55015 Class B		
Radiated emissions	FCC Part15 / EN55015 Class B		
Harmonic current emissions	EN61000-3-2		
Voltage fluctuations and flicker	EN61000-3-3		
Electrostatic discharge	EN61000-4-2		
RFE field susceptibility	EN61000-4-3		
Electrical fast transient	EN61000-4-4		
Surge immunity test	EN61000-4-5		
Conducted radio frequency	EN61000-4-6		
Power frequency magnetic field test	EN61000-4-8		
Voltage dips	EN61000-4-11		
Electromagnetic immunity	EN61547		

Model Specifications - Constant Current

Part Number	Output Current	Output Current Output Voltage	Current Accuracy	Efficiency (typical)	
Part Number	Output Current			110VAC	220VAC
MU150A035AQ	350mA	256-428VDC	± 5%	90%	92%
MU150A045AQ	450mA	200-333VDC	± 5%	90%	92%
MU150A070AQ	700mA	128-214VDC	± 5%	90%	92%
MU150A105AQ	1050mA	85-142VDC	± 5%	90%	92%
MU150A140AQ	1400mA	64-107VDC	± 5%	89%	91%
MU150A175AQ	1750mA	51-85VDC	± 5%	89%	91%
MU150A210AQ	2100mA	42-71VDC	± 5%	89%	91%
MU150A245AQ	2450mA	36-61VDC	± 5%	89%	91%
MU150A280AQ	2800mA	31-53VDC	± 5%	89%	91%
MU150A315AQ	3150mA	28-47VDC	± 5%	89%	91%
MU150A350AQ	3500mA	25-42VDC	± 5%	88%	90%
MU150A420AQ	4200mA	21-35VDC	± 5%	88%	90%
MU150A490AQ	4900mA	18-30VDC	± 5%	88%	90%
MU150A595AQ	5950mA	15-25VDC	± 5%	88%	90%

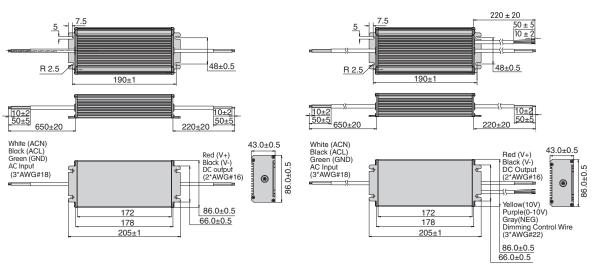
■ Model Specifications - Dimming Control (0~10V)

Part Number	Output Current	Output Voltage	Output Voltage Current Accuracy	Current Accuracy	Efficiency (typical)	
Fart Number	Output Current	Output voitage	Gurrent Accuracy	110VAC	220VAC	
MU150A035AQD	350mA	256-428VDC	± 5%	90%	92%	
MU150A045AQD	450mA	200-333VDC	± 5%	90%	92%	
MU150A070AQD	700mA	128-214VDC	± 5%	90%	92%	
MU150A105AQD	1050mA	85-142VDC	± 5%	90%	92%	
MU150A140AQD	1400mA	64-107VDC	± 5%	89%	91%	
MU150A175AQD	1750mA	51-85VDC	± 5%	89%	91%	
MU150A210AQD	2100mA	42-71VDC	± 5%	89%	91%	
MU150A245AQD	2450mA	36-61VDC	± 5%	89%	91%	
MU150A280AQD	2800mA	31-53VDC	± 5%	89%	91%	
MU150A315AQD	3150mA	28-47VDC	± 5%	89%	91%	
MU150A350AQD	3500mA	25-42VDC	± 5%	88%	90%	
MU150A420AQD	4200mA	21-35VDC	± 5%	88%	90%	
MU150A490AQD	4900mA	18-30VDC	± 5%	88%	90%	
MU150A595AQD	5950mA	15-25VDC	± 5%	88%	90%	

Mechanical Outline (unit: mm)

Constanct Current

Constant Current with Dimming Control (0~10V)



LED Driver
- General Series
- Outdoor Use
- PU Series

LED Driver

- General Serie - Outdoor Use
- MIL Carios
- LED Driver
 General Series
 Outdoor Use

LED Driver
- General Serie
- Indoor Use

ED Driver
Intelligent Series

LED Driver
Intelligent Series

LED Driver
- Programmable Series
- Clock Control Series

General Power Supplies - MF Series

MU150A Series - Constant Voltage Output

Features

Input voltage range: 90-305VAC
High efficiency: 93% typical
Active PFC: 0.99 typical

Lightning protectionIP67 compliant

 Protections: OVP, OCP, SCP, OTP
 Comply with UL8750,UL1012,CSA-C22.2 No. 107.1, IEC61347-1,IEC61347-2-13

• UL/CE

• 5-year warranty



 $205 \times 86 \times 43$ mm

Electrical Specifications

Input voltage range	90~305VAC		
Frequency	47~63Hz		
Power factor	0.99 at 110VAC; 0.96 at 220VAC (typical)		
Inrush current	65A MAX (25℃ at 220VAC, cold start)		
Input current	1.8A MAX at 110VAC; 0.9A MAX at 220VAC		
Efficiency	93% (typical) at 220VAC maximum load		
Maximum power	150W		
Line regulation	±1%		
Load regulation	± 2%		
Leakage current	1mA MAX		
Protections	Over voltage, over current, short circuit, over temperature		

Environmental Specifications

Operating temperature	-35℃ ~ +70℃		
Storage temperature	-40℃ ~ +85℃		
Maximum case temperature	90℃		
Humidity	5% ~ 100%RH		
Cooling method	convection		
Isolation voltage	Input / output 3000VAC		
MTBF	300,000 hours full load at 25℃ ambient		
Life time	50,000 hours at 50°C ambient		
Reference dimension (L x W x H)	205 × 86 × 43 (mm)		

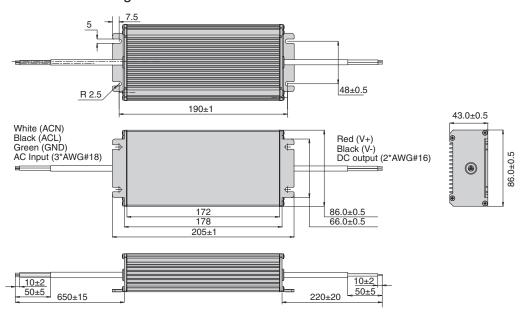
CUL	UL8750,UL1012,CSA-C22.2 No. 107.1		
CE	EN 61347-1, EN61347-2-13		
Conducted emissions	FCC Part15 / EN55015 Class B		
Radiated emissions	FCC Part15 / EN55015 Class B		
Harmonic current emissions	EN61000-3-2		
Voltage fluctuations and flicker	EN61000-3-3		
Electrostatic discharge	EN61000-4-2		
RFE field susceptibility	EN61000-4-3		
Electrical fast transient	EN61000-4-4		
Surge immunity test	EN61000-4-5		
Conducted radio frequency	EN61000-4-6		
Power frequency magnetic field test	EN61000-4-8		
Voltage dips	EN61000-4-11		
Electromagnetic immunity	EN61547		

Model Specifications - Constant Voltage

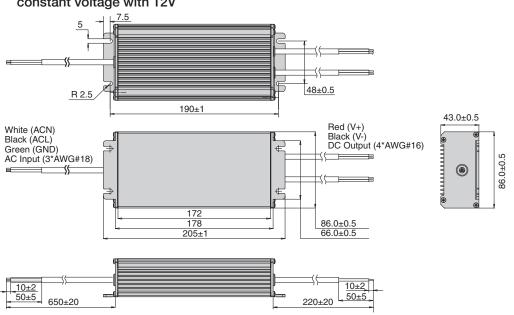
Part Number	Output Voltage MAX Output Curren	MAX Output Current	Voltage Accuracy	Efficiency (typical)	
Fart Number	Output voltage	WAX Output Current		110VAC	220VAC
MU150A012AP	12VDC	12.50A	± 5%	90%	92%
MU150A024AP	24VDC	6.25A	± 5%	91%	93%
MU150A036AP	36VDC	4.17A	± 5%	91%	93%
MU150A042AP	42VDC	3.57A	± 5%	91%	93%
MU150A048AP	48VDC	3.13A	± 5%	91%	93%
MU150A054AP	54VDC	2.78A	± 5%	91%	93%
MU150A081AP	81VDC	1.85A	± 5%	91%	93%
MU150A105AP	105VDC	1.42A	± 5%	91%	93%

■ Mechanical Outline (unit: mm)

Constanct Voltage



constant voltage with 12V



LED Driver
- General Series
- Outdoor Use

LED Driver

- Outdoor Use - MU Series

LED Driver
- General Series
- Outdoor Use
- Other Types

LED Driver - General Serie - Indoor Use

LED Driver
- Intelligent Serie:
- 50W Intelligent Serie

LED Driver
- Intelligent Series
- 30W Intelligent Series

LED Driver
- Programmable Series
- Clock Control Series

General Power Supplies - MF Series

MU200A Series - constant current output & dimming control

Features

input voltage range: 90-305 VAC
high efficiency: 92% typical
active PFC: 0.99 typical

• lightning protection (EN61000-4-5 Level IV)

• IP67 compliant

• protection: OVP, SCP, OTP

 Comply with UL8750,UL1012,CSA-C22.2 No. 107.1, IEC61347-1,IEC61347-2-13

• UL/CE

• dimming control: 0 ~ 10 VDC

• 5-year warranty



223 × 95 × 46mm

Electrical Specifications

Input voltage range	90~305 VAC		
Frequency	47~63 Hz		
Power factor	0.99 at 110VAC 0.95 at 220VAC (typical)		
Inrush current	65A MAX (25℃, at 220VAC, cold start)		
Input current	2.4A MAX at 110VAC 1.2A MAX at 220VAC		
Efficiency	92% (typical) at 220VAC maximum load		
Maximum power	200W		
Line regulation	±1%		
Load regulation	± 3%		
Leakage current	1mA MAX		
Protection	over voltage, short circuit: auto recovery; over temperature		

Environmental Specifications

Operating temperature	-35℃ ~ +70℃			
Storage temperature	-40℃ ~ +85℃			
Maximum case temperature	90℃			
Humidity	5% ~ 100%RH			
Cooling method	convection			
Isolation voltage	input / output 3000VAC			
MTBF	350,000 hours full load at 25°C ambient			
Life time	100,000 hours at 25°C ambient			
Dimension (L x W x H)	223 × 95 × 46 (mm)			

CUL	UL 8750, UL1012				
	· ·				
CE	EN 61347-1, EN61347-2-13				
Conducted emissions	FCC Level B / EN55015				
Radiated emissions	FCC Level B / EN55015				
Harmonic current emissions	EN61000-3-2				
Voltage fluctuations and flicker	EN61000-3-3				
Electrostatic discharge	EN61000-4-2				
RFE field susceptibility	EN61000-4-3				
Electrical fast transient	EN61000-4-4				
Surge immunity test	EN61000-4-5				
Conducted radio frequency	EN61000-4-6				
Power frequency magnetic field test	EN61000-4-8				
Voltage dips	EN61000-4-11				
Electromagnetic immunity	EN61547				

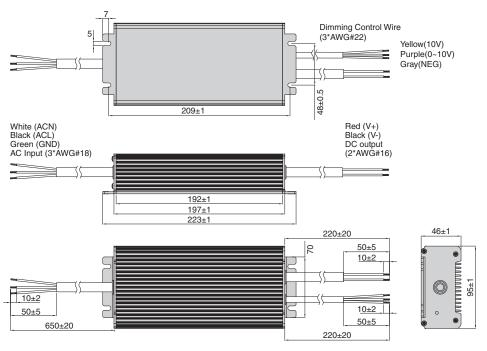
Model Specifications - constant current

part number	output current	output voltage	current accuracy	efficiency (typical)	
				110VAC	220VAC
MU200A045AQ	450 mA	266-444VDC	± 3%	90%	92%
MU200A070AQ	700 mA	171-285VDC	± 3%	90%	92%
MU200A105AQ	1050 mA	114-190VDC	± 3%	90%	92%
MU200A140AQ	1400 mA	85-142VDC	± 3%	90%	92%
MU200A175AQ	1750 mA	68-114VDC	± 3%	89%	91%
MU200A210AQ	2100 mA	57-95VDC	± 3%	89%	91%
MU200A245AQ	2450 mA	48-81VDC	± 3%	89%	91%
MU200A280AQ	2800 mA	42-71VDC	± 3%	89%	91%
MU200A315AQ	3150 mA	38-63VDC	± 3%	89%	91%
MU200A350AQ	3500 mA	34-57VDC	± 3%	89%	91%
MU200A420AQ	4200 mA	28-47VDC	± 3%	88%	90%
MU200A490AQ	4900 mA	24-40VDC	± 3%	88%	90%
MU200A560AQ	5600 mA	21-35VDC	± 3%	88%	90%
MU200A630AQ	6300 mA	15-25VDC	± 3%	88%	90%

■ Model Specifications - dimming control (0~10V)

part number	output current	output voltage	current accuracy	efficiency (typical)	
				110VAC	220VAC
MU200A045AQD	450 mA	266-444VDC	± 3%	90%	92%
MU200A070AQD	700 mA	171-285VDC	± 3%	90%	92%
MU200A105AQD	1050 mA	114-190VDC	± 3%	90%	92%
MU200A140AQD	1400 mA	85-142VDC	± 3%	90%	92%
MU200A175AQD	1750 mA	68-114VDC	± 3%	89%	91%
MU200A210AQD	2100 mA	57-95VDC	± 3%	89%	91%
MU200A245AQD	2450 mA	48-81VDC	± 3%	89%	91%
MU200A280AQD	2800 mA	42-71VDC	± 3%	89%	91%
MU200A315AQD	3150 mA	38-63VDC	± 3%	89%	91%
MU200A350AQD	3500 mA	34-57VDC	± 3%	89%	91%
MU200A420AQD	4200 mA	28-47VDC	± 3%	88%	90%
MU200A490AQD	4900 mA	24-40VDC	± 3%	88%	90%
MU200A560AQD	5600 mA	21-35VDC	± 3%	88%	90%
MU200A630AQD	6300 mA	15-25VDC	± 3%	88%	90%

Mechanical Outline (unit: mm)



LED Driver
- General Series
- Outdoor Use

LED Driver - General Serie

LED Driver - General Series

LED Driver - General Serie - Indoor Use

LED Driver
- Intelligent Series
- 50W Intelligent Series

LED Driver
- Intelligent Series

LED Driver
- Programmable Serie

General Power Supplies - MF Series

MU200A Series - constant voltage output

Features

input voltage range: 90-305 VAC
high efficiency: 93% typical
active PFC: 0.99 typical

• lightning protection (EN61000-4-5 Level IV)

IP67 compliant

• protection: OVP, OCP, SCP, OTP

• Comply with UL8750,UL1012,CSA-C22.2 No. 107.1, IEC61347-1,IEC61347-2-13

• UL/CE

• 5-year warranty



223 × 95 × 46mm

Electrical Specifications

Input voltage range	90~305 VAC	
Frequency	47~63 Hz	
Power factor	0.99 at 110 VAC 0.95 at 220 VAC (typical)	
Inrush current	65A MAX (25℃, at 220VAC, cold start)	
Input current	2.3A MAX at 110 VAC 1.1A MAX at 220 VAC	
Efficiency	93% (typical) at 220 VAC maximum load	
Maximum power	200W	
Line regulation	±1%	
Load regulation	± 2%	
Leakage current	1mA MAX	
Protection	over voltage, over current, short circuit: auto recovery; over temperature	

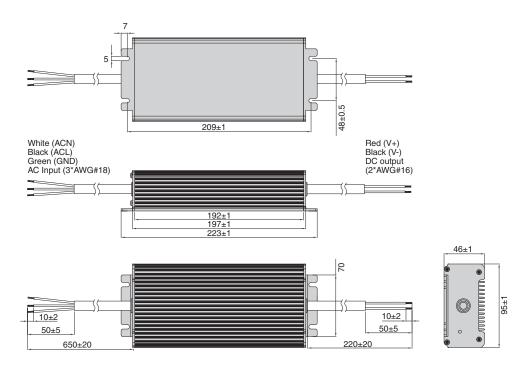
Environmental Specifications

-35℃ ~ +70℃		
-40℃ ~ +85℃		
90℃		
5% ~ 100%RH		
convection		
input / output 3000VAC		
300,000 hours full load at 25°C ambient		
100,000 hours at 25℃ ambient		
223 × 95 × 46 (mm)		

CUL	UL 8750, UL1012
CE	EN 61347-1, EN61347-2-13
Conducted emissions	FCC Level B / EN55015
Radiated emissions	FCC Level B / EN55015
Harmonic current emissions	EN61000-3-2
Voltage fluctuations and flicker	EN61000-3-3
Electrostatic discharge	EN61000-4-2
RFE field susceptibility	EN61000-4-3
Electrical fast transient	EN61000-4-4
Surge immunity test	EN61000-4-5
Conducted radio frequency	EN61000-4-6
Power frequency magnetic field test	EN61000-4-8
Voltage dips	EN61000-4-11
Electromagnetic immunity	EN61547

Model Specifications - constant voltage

part number	output voltage MAX output c	MAY output ourront	voltage accuracy	efficiency (typical)	
		WAX output current		110VAC	220VAC
MU200A012AP	12 VDC	16.67A	± 5%	90.0%	92.0%
MU200A024AP	24 VDC	8.33 A	± 5%	90.0%	92.0%
MU200A036AP	36 VDC	5.56 A	± 5%	90.5%	92.5%
MU200A042AP	42 VDC	4.76 A	± 5%	90.5%	92.5%
MU200A048AP	48 VDC	4.17 A	± 5%	90.5%	92.5%
MU200A050AP	50 VDC	4.00 A	± 5%	90.5%	92.5%
MU200A052AP	52 VDC	3.84 A	± 5%	91.0%	93.0%
MU200A054AP	54 VDC	3.70 A	± 5%	91.0%	93.0%
MU200A081AP	81 VDC	2.47 A	± 5%	91.0%	93.0%
MU200A100AP	105VDC	1.9 A	± 5%	91.0%	93.0%



LED Driver
- General Series
- Outdoor Use
- PU Series

LED Driver
- General Series
- Outdoor Use
- MU Series

LED Driver
- General Series
- Outdoor Use
- Other Types

LED Driver - General Serie - Indoor Use

LED Driver
- Intelligent Series
- 50W Intelligent Serie

LED Driver
Intelligent Series
30W Intelligent Series

LED Driver
- Programmable Serie

General Power Supplies - MF Series

MU081A085CQ - Constant Current Output

Features

- Input voltage range 90-305VAC
- Outputs: Constant current 850mA, 3chs
- High efficiency: 88% typical (at 220VAC), 86% typical (at 100VAC)
- Active PFC: 99% typical
- IP67 Compliant
- Protection: OVP, OCP, SCP, OTP
- Comply with UL8750, UL1310/UL1012, IEC61347.1, IEC61347-2-13
- UL/CE
- 5-year warranty



150 × 86 × 43mm

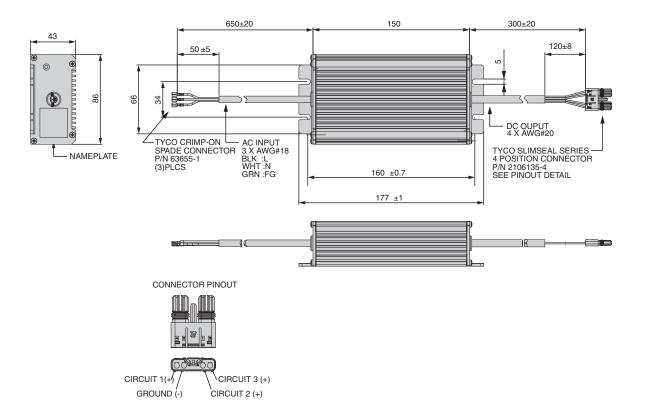
Electrical Specifications

Input voltage range	90~305VAC		
Frequency	47~63Hz		
Power factor	0.99 at 100VAC (typical), 0.95 at 220VAC (typical)		
Inrush current	50A MAX (25℃, at 220VAC, Cold Start)		
Input current	0.96A MAX at 100VAC		
Efficiency	88% typical at Maximum Load		
Maximum power	81.6W		
Output voltage range	22~32VDC		
Output current	0.850A * 3 Channles		
Line regulation	±1%		
Load regulation	±3%		
Leakage current	1mA MAX		
Protection	Over voltage, over current, short circuit; auto recovery Over temperature protection		

Environmental Specifications

Operating temperature	-35℃ ~ +70℃		
Storage temperature	-40℃ ~ +85℃		
Maximum case temperature	90℃		
Humidity	5% ~ 100%RH		
Cooling method	Convection		
Isolation voltage	Input / output 3000VAC		
MTBF	300,000 hours full load at 25°C ambient		
Life time	100,000 hours at 25℃ ambient, 5,000 hours at 70℃ ambient		
Reference dimension (L x W x H)	150 × 86 × 43 (mm)		

CUL	UL 8750,UL1310 / UL1012		
CE	EN 61347-1, EN61347-2-13		
Conducted emissions	FCC Level B		
Radiated emissions	FCC Level B		
Harmonic current emissions	EN61000-3-2		
Voltage fluctuations and flicker	EN61000-3-3		
Electrostatic discharge	EN61000-4-2		
RFE field susceptibility	EN61000-4-3		
Electrical fast transient	EN61000-4-4		
Surge immunity test	EN61000-4-5		
Conducted radio frequency	EN61000-4-6		
Power frequency magnetic field test	EN61000-4-8zz		
Voltage dips	EN61000-4-11		
Electromagnetic immunity	EN61547		



LED Driver
- General Series
- Outdoor Use

LED Driver
- General Series
- Outdoor Use
- MIL Series

LED Driver
- General Series
- Outdoor Use

LED Driver
- General Series
- Indoor Use

LED Driver - Intelligent Series

LED Driver
- Intelligent Series

LED Driver
- Programmable Series

General Power Supplies - MF Series

MR16 Triac Dimming Spotlight LED Driver (Installed)

Features

Input Voltage Range: 90-120VACHigh Efficiency: 70~72% typical

• Triac dimming

• Protections: OCP, SCP

- Non isolated
- 2-year warranty



 $31\times28\times26.5mm$

Electrical Specifications

Input voltage range	90~120VAC			
Frequency	47~63Hz			
Dimming	Triac dimming			
Inrush current	15 A Max (25°C, at 110 VAC, Cold Start)			
Input current	0.15A Max at 100VAC			
Efficiency	70~72% (typical) at 110 VAC maximum load			
Maximum power	7.0W			
Line Regulation	± 5%			
Load Regulation	± 5%			
Turn on delay	<3S at 100VAC maximum load			
Protections	Over Current, Short Circuit			

Environmental Specifications

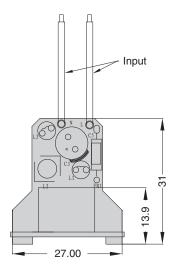
Operating temperature	-10℃ ~ +50℃	
Storage temperature	-30℃ ~ +70℃	
Humidity	10% ~ 90%RH	
Cooling method	Convection	
Vibration	5-55 Hz/2g, 30 minutes	
MTBF	300,000 hours full load at 25°C ambient	
Life time	50,000 hours at 50°C ambient	
Reference dimension (L x W x H)	31 × 28 × 26.5(mm)	

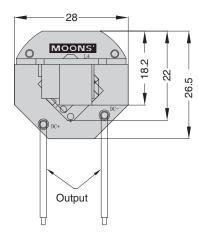
Safety & EMC Compliance

Safety	J61347-1, J61347-2-13
Conducted Emissions	FCC Part15 / J55015

Model Specifications - constant current

Part Number	Output Current	Output Valtage	Current Accuracy	Efficiency (typical)	
Part Number	Output Current	Output Voltage	Gurrent Accuracy	90VAC	110VAC
OA004N030AQ-L	300mA	12-14VDC	±10%	72%	72%
OA007N040AQ-L	400mA	12-14VDC	±10%	70%	72%





OA006N030AQ-L - Triac Dimming Bulbslight LED Driver

Features

- Input Voltage Range: 90-120VACHigh Efficiency: 70~75% typical
- Triac dimming
- Protections: OCP, SCP
- Non isolated
- 2-year warranty



 $37.5\times28\times12mm$

Electrical Specifications

Input voltage range	90~120VAC		
Frequency	47~63Hz		
Dimming	Triac dimming		
Inrush current	15 A Max (25°C, at 110 VAC, Cold Start)		
Input current	0.15A Max at 100VAC		
Efficiency	70~75% (typical) at 110 VAC maximum load		
Maximum power	6.0W		
Line Regulation	± 5%		
Load Regulation	±5%		
Turn on delay	<3S at 100VAC maximum load		
Protections	Over Current, Short Circuit		

Environmental Specifications

Operating temperature	-10℃ ~ +50℃			
Storage temperature	-30℃ ~ +70℃			
Humidity	10% ~ 90%RH			
Cooling method	Convection			
Vibration	5-55 Hz/2g, 30 minutes			
MTBF	300,000 hours full load at 25°C ambient			
Life time	50,000 hours at 50°C ambient			
Reference dimension (L x W x H)	37.5 × 28 × 12 (mm)			

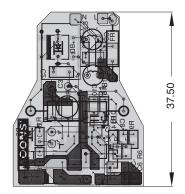
Safety & EMC Compliance

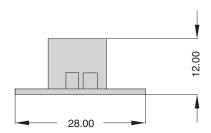
Safety	J61347-1, J61347-2-13
Conducted Emissions	FCC Part15 / J55015

Model Specifications - constant current

Part Number	Outer at Command	Output Voltage	Current Accuracy	Efficiency (typical)	
Part Number	Output Current	urrent Output voltage		110VAC	220VAC
OA006N030AQ-L	300mA	14-16VDC	±10%	70%	75%

■ Mechanical Outline (unit: mm)





Numberin

LED Driver

- Outdoor Us

LED Driver

- General Sei

- Outdoor Us

LED Driver

- Outdoor Us - Other Types

LED Driver
- General Serie

LED Driver
- Intelligent Serie

LED Driver
- Intelligent Serie
- 30W Intelligent Serie

- Programmable Se

ieneral ower Supplie

ED Driver
General Series
Outdoor Use

LED Driver
- General Series
- Outdoor Use
- MIL Series

LED Driver
- General Series
- Outdoor Use

LED Driver
- General Series
- Indoor Use

LED Driver
- Intelligent Series

LED Driver
- Intelligent Series

LED Driver
- Programmable Series

General
Power Supplies
- MF Series

OA010A043AQD - Triac Dimming Bulbslight LED Driver

Features

Input Voltage Range: 108-132 VACHigh Efficiency: 80% typical

Triac dimmingProtections: SCP2-year warranty



 $140\times23\times18mm$

Electrical Specifications

Input voltage range	108~132VAC		
Frequency	60Hz		
Dimming	Triac dimming		
Inrush current	15 A Max (25°C, at 120 VAC, Cold Start)		
Input current	0.22A Max at 108VAC		
Efficiency	80% (typical) at 120 VAC maximum load		
Maximum power	11W		
Line Regulation	±5%		
Load Regulation	±10%		
Turn on delay	<3S at 132VAC maximum load		
Protections	Short Circuit		

Environmental Specifications

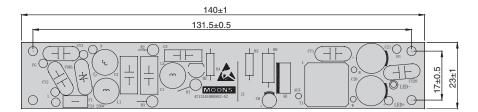
Operating temperature	-25℃ ~ +50℃			
Storage temperature	-40℃ ~ +85℃			
Humidity	10% ~ 90%RH			
Cooling method	Convection			
Vibration	5-55 Hz/2g, 30 minutes			
MTBF	300,000 hours full load at 25°C ambient			
Life time	100,000 hours at 25°C ambient			
Reference dimension (L x W x H)	140 × 23 × 18 (mm)			

Safety & EMC Compliance

Safety	J61347-1, J61347-2-13
Conducted Emissions	FCC Part15 / J55015

Model Specifications - constant current

Part Number	Output Current	Output Voltage	Current Accuracy	Efficiency (typical) 120VAC
OA010A043AQD	430mA	19-24VDC	± 5%	80%




OA019A070AQD - Triac Dimming LED Driver

Features

Input Voltage Range: 100-127 VACHigh Efficiency: 82% typical

Triac dimmingProtections: SCP2-year warranty



 $100\times32\times18mm$

Electrical Specifications

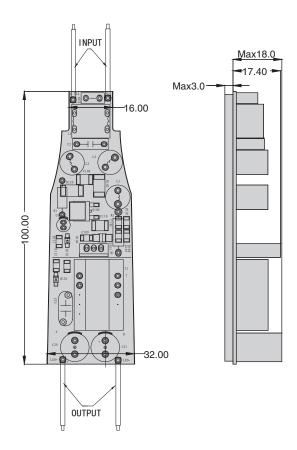
Input voltage range	100~127VAC			
Frequency	60Hz			
Dimming	Triac dimming			
Inrush current	15 A Max (25°C, at 120 VAC, Cold Start)			
Input current	0.25A Max at 100VAC			
Efficiency	82% (typical) at 120 VAC maximum load			
Maximum power	19.11W			
Line Regulation	± 5%			
Load Regulation	± 5%			
Turn on delay	<2S at 127VAC maximum load			
Protections	Short Circuit			

Environmental Specifications

Operating temperature	-25℃ ~ +50℃			
Storage temperature	-40℃ ~ +85℃			
Humidity	10% ~ 90%RH			
Cooling method	Convection			
Vibration	5-55 Hz/2g, 30 minutes			
MTBF	300,000 hours full load at 25°C ambient			
Life time	100,000 hours at 25°C ambient			
Reference dimension (L x W x H)	100 × 32 × 18 (mm)			

Safety	J61347-1, J61347-2-13
Conducted Emissions	FCC Part15 / J55015

Part Number	Output Current	Output Voltage	Current Accuracy	Efficiency (typical) 120VAC
OA019A070AQD	700mA	23-26VDC	±10%	82%



ED Driver
General Series
Outdoor Use

LED Driver
- General Series
- Outdoor Use
- MII Series

LED Driver
- General Series
- Outdoor Use

LED Driver
- General Series
- Indoor Use

LED Driver - Intelligent Serie:

LED Driver
- Intelligent Series

LED Driver
- Programmable Series
- Clock Control Series

General Power Supplies - MF Series

OF007/014/018 Series - Lighting Tube Driver Constant Current Output

Features

Input Voltage Range: 90-264VAC
 High Efficiency: 82~85% typical
 Active PFC: 0.92 typical
 Protections: OVP, OCP, SCP

• Comply with UL8750, IEC61347.1,IEC61347-2-13

CE compliant2-year warranty



 $406\times16.5\times14.2~\text{(mm)}$

Electrical Specifications

Input voltage range	90~264VAC			
Frequency	47~63Hz			
Power factor	0.95 at 110VAC; 0.90 at 220VAC(typical)			
Inrush current	15 A Max (25°C, at 220 VAC, Cold Start)			
Input current	0.22A Max at 100VAC; 0.11A Max at 220VAC			
Efficiency	82~85% (typical) at 220 VAC maximum load			
Maximum power	18W			
Line Regulation	± 5%			
Load Regulation	±5%			
Leakage Current	0.3mA Max			
Turn on delay	<3S at 100VAC maximum load			
Protections	Over Voltage, Over Current, Short Circuit			

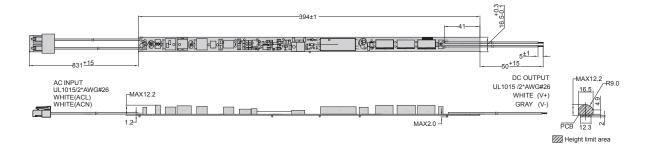
Environmental Specifications

Operating temperature	-10℃ ~ +50℃		
Storage temperature	-30℃ ~ +70℃		
Humidity	10% ~ 90%RH		
Cooling method	Convection		
Isolation voltage	Input to output: 3000Vac, 10mA, 1 minute		
Vibration	5-55 Hz/2g, 30 minutes		
MTBF	300,000 hours full load at 25°C ambient		
Life time	50,000 hours at 50°C ambient		
Reference dimension (L x W x H)	406 × 16.5 × 14.2 (mm)		

CUL	UL8750		
CE	EN 61347-1, EN61347-2-13		
Conducted Emissions	FCC Part15 / EN55015 Class B		
Radiated Emissions	FCC Part15 / EN55015 Class B		
Harmonic Current Emissions	EN61000-3-2		
Voltage Fluctuations and Flicker	EN61000-3-3		
Electrostatic Discharge	EN61000-4-2		
RFE Field Susceptibility	EN61000-4-3		
Electrical Fast Transient	EN61000-4-4		
Conducted Radio Frequency	EN61000-4-6		
Power Frequency Magnetic Field Test	EN61000-4-8		
Voltage Dips	EN61000-4-11		
Electromagnetic Immunity	EN61547		

Part Number	Output Current	Output Valtage	Current Acquirecy	Efficiency (typical)	
Fart Number	Output Gurrent	Output Voltage	Current Accuracy	110VAC	220VAC
OF007A012AQ	120mA	40-60VDC	±8%	85%	82%
OF014A024AQ	240mA	40-60VDC	± 5%	86%	85%
OF018A030AQ	300mA	40-60VDC	± 5%	86%	85%

Mechanical Outline (unit: mm)



General Power Supplies MF Series

ED Driver
General Series
Outdoor Use
PU Series

LED Driver
- General Series
- Outdoor Use
- MU Series

- General Series
- Outdoor Use
- Other Types

LED Driver
- General Series
- Indoor Use

LED Driver - Intelligent Serie:

LED Driver
- Intelligent Series

LED Driver
- Programmable Series


General Power Supplies - MF Series

OF012/018/024/036 Series - High Bay Light Driver

Features

Input Voltage Range: 90-265VAC
High Efficiency: 89% typical
Active PFC: 0.99 typical
Protections: SCP, OVP

- Comply with UL8750, EN61347-1, EN61347-2-13
- CE compliant2-year warranty



77 × 88 × 30 (mm)

Electrical Specifications

Input voltage range	90~265VAC	
Frequency	50~60Hz	
Power factor	0.99 at 110VAC; 0.97 at 220VAC(typical)	
Inrush current	15 A Max (25°C, at 220 VAC, Cold Start)	
Input current	0.45A Max at 100VAC;	
Efficiency	89% (typical) at 220 VAC maximum load	
Maximum power	36W	
Line Regulation	± 5%	
Load Regulation	±5%	
Leakage Current	1mA Max	
Turn on delay	<3S at 110VAC maximum load; <1.5S at 220VAC maximum load	
Protections	Short Circuit, Over Voltage	

Environmental Specifications

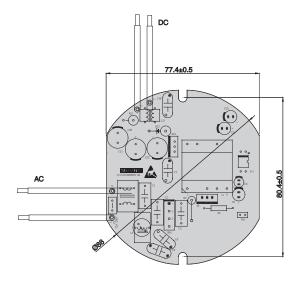
Operating temperature	-35℃ ~ +60℃		
Storage temperature	-40℃ ~ +85℃		
Humidity	20% ~ 90%RH		
Cooling method	Convection		
Isolation voltage	Input to output: 3000Vac, 10mA, 1 minute		
Vibration	5-55 Hz/2g, 30 minutes		
MTBF	300,000 hours full load at 25°C ambient		
Life time	50,000 hours at 40°C ambient		
Reference dimension (L x W x H)	77 × 88 × 30 (mm)		

CUL	UL8750
CE	EN 61347-1, EN61347-2-13
Conducted Emissions	FCC Part15 / EN55015 Class B
Radiated Emissions	FCC Part15 / EN55015 Class B
Harmonic Current Emissions	EN61000-3-2
Electrostatic Discharge	EN61000-4-2
Surge Immunity Test	EN61000-4-5

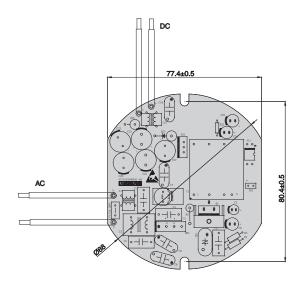
Part Number	Output Current	Output Valtage	Current Accuracy	Efficiency (typical)	
Part Number	Output Current	Output Voltage	Current Accuracy	110VAC	220VAC
OF012A028AQ	280mA	32-48VDC	± 5%	86%	86%
OF018A028AQ	280mA	42-64VDC	± 5%	86%	87%
OF024A028AQ	280mA	53-80VDC	± 5%	87%	87%
OF036A056AQ	560mA	42-64VDC	± 5%	88%	89%

Mechanical Outline (unit: mm)

OF012A028AQ OF018A028AQ



OF024A028AQ OF036A056AQ



LED Driver
- General Series
- Outdoor Use

LED Driver
- General Series
- Outdoor Use

LED Driver
- General Series
- Outdoor Use

LED Driver
- General Series
- Indoor Use

LED Driver
- Intelligent Series

LED Driver
Intelligent Series

LED Driver
- Programmable Series

General Power Supplies - MF Series

PE016A023AQ - Non-isolated Fluorescent Lamp LED Driver (Installed)

Features


• Input Voltage Range: 180-265VAC.

High Efficiency: 91% typicalActive PFC: 0.95 typical

• Protections: SCP, OVP

• Comply with UL8750, EN61347-1, EN61347-2-13

CE compliant2-year warranty



 $182 \times 17 \times 11 \text{ (mm)}$

Electrical Specifications

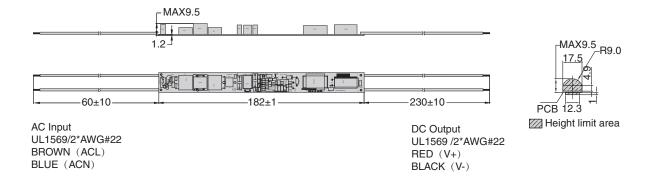
Input voltage range	180~265VAC		
Frequency	47~63Hz		
Power factor	0.95 at 220VAC		
Inrush current	15 A Max (25°C, at 220 VAC, Cold Start)		
Input current	0.1A Max at 220VAC;		
Efficiency	91% (typical) at 220 VAC maximum load		
Maximum power	16W		
Line Regulation	±3%		
Load Regulation	± 5%		
Leakage Current	0.3mA Max		
Protections	Short Circuit, Over Voltage		

Environmental Specifications

Operating temperature	-10℃ ~ +50℃		
Storage temperature	-30℃ ~ +70℃		
Maximum case Temp.	2008		
Humidity	10% ~ 90%RH		
Cooling method	Convection		
Isolation voltage	Input to output: 3750Vac		
Vibration	5-55 Hz/2g, 30 minutes		
MTBF	300,000 hours full load at 25°C ambient		
Life time	40,000 hours at 35°C ambient		
Reference dimension (L x W x H)	182×17×11 (mm)		

CUL	UL8750
CE	EN 61347-1, EN61347-2-13
Conducted Emissions	EN55015 Class B
Radiated Emissions	EN55015 Class B
Harmonic Current Emissions	EN61000-3-2
Surge Immunity Test	EN61000-4-5

Part Number	Output Current	Output Voltage	Current Accuracy	Efficiency (typical) 220VAC
				220VAC
PE016A023AQ	230mA	50-70VDC	± 5%	91%



LED Driver
- General Series
- Outdoor Use

LED Driver
- General Serie
- Outdoor Use
- MU Series

LED Driver
- General Series
- Outdoor Use

LED Driver
- General Series
- Indoor Use

LED Driver - Intelligent Series

LED Driver
- Intelligent Series

LED Driver
- Programmable Serie

General Power Supplies - MF Series

PE012 Series - Constant Current Output

Features

- Input voltage range 176 ~ 264VAC
- High efficiency: 84% typical
- Active PFC: 0.95 typical
- IP20 Compliant
- Protections: OVP, OLP, SCP
- Comply with UL8750,IEC61347.1, IEC61347-2-13
- CE compliant
- 2-year warranty



 $85 \times 36 \times 23 \text{ mm}$

Electrical Specifications

Input voltage range	176~264 VAC		
Frequency	47~63 Hz		
Power factor	0.95 at 220VAC (typical)		
Inrush current	15 A Max (25°C, at 220 VAC, cold start)		
Input current	0.1A Max at 200VAC		
Efficiency	84% (typical) at 220VAC maximum load		
Maximum power	12.6W		
Line regulation	±3%		
Load regulation	± 5%		
Leakage current	0.3mA Max		
Protections	Over Voltage, Over Load, Short Circuit		

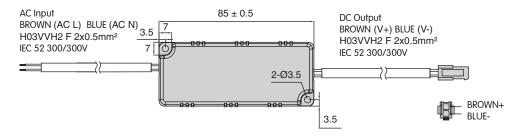
Environmental Specifications

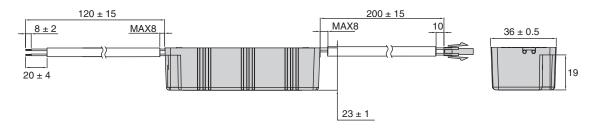
-25°C ~ +55°C	
-40°C ~ +85°C	
80°C	
20% ~ 90%RH	
Convection	
Input/Output 3750VAC	
5-55 Hz/2g, 30 minutes	
300,000 hours full load at 25°C ambient	
50,000 hours at 35°C ambient	
85 × 36 × 23 (mm)	

CUL	UL8750
CE	EN 61347-1, EN61347-2-13
Conducted Emissions	EN55015 Class B
Radiated Emissions	EN55015 Class B
Harmonic Current Emissions	EN61000-3-2
Voltage Fluctuations and Flicker	EN61000-3-3
Electrostatic Discharge	EN61000-4-2
RFE Field Susceptibility	EN61000-4-3
Electrical Fast Transient	EN61000-4-4
Conducted Radio Frequency	EN61000-4-6
Power Frequency Magnetic Field Test	EN61000-4-8
Voltage Dips	EN61000-4-11
Electromagnetic Immunity	EN61547

Part Number	Output Current	Output Voltage Current Accuracy		Efficiency (typical)
Fait Number	Output Guilent	Output voltage	Current Accuracy	220VAC
PE012A035AQ	350mA	18-36VDC	± 5%	84%
PE011A045AQ	450mA	12-24VDC	± 5%	82%
PE009A050AQ	500mA	9-18VDC	± 5%	78%
PE007A070AQ	700mA	8-12VDC	± 5%	80%
PE012A105AQ	1050mA	8-12VDC	± 5%	79%

Mechanical Outline (unit: mm)





General Power Supplie MF Series

LED Driver
- General Series
- Outdoor Use
- PU Series

LED Driver
- General Series
- Outdoor Use
- MIL Series

LED Driver
- General Series
- Outdoor Use

LED Driver
- General Series
- Indoor Use

LED Driver - Intelligent Series

LED Driver
- Intelligent Series

LED Driver
- Programmable Serie

General Power Supplies - MF Series

PE040 Series - Constant Current Output

Features

- Input voltage range 176 ~ 264VAC
- High efficiency: 90% typical
- Active PFC: 0.98 typical
- IP20 Compliant
- Protections: OVP, OLP, SCP
- Comply with UL8750, IEC61347.1, IEC61347-2-13
- CE compliant
- 2-year warranty



 $95 \times 70 \times 32 \text{ mm}$

Electrical Specifications

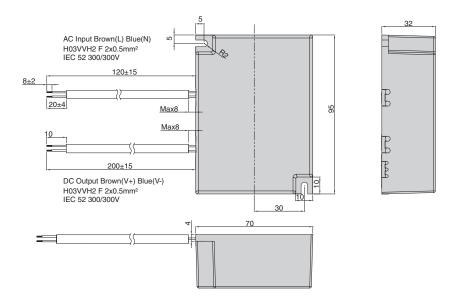
Input voltage range	176~264 VAC	
Frequency	47~63 Hz	
Power factor	0.95 at 220VAC (typical)	
Inrush current	15 A Max (25°C, at 220VAC, cold start)	
Input current	0.35A Max at 200VAC	
Efficiency	90% (typical) at 220VAC maximum load	
Maximum power	52W	
Line regulation	±3%	
Load regulation	± 5%	
Leakage current	0.3mA Max	
Protections	Over Voltage, Over Load, Short Circuit	

Environmental Specifications

Operating temperature	-25°C ~ +55°C	
Storage temperature	-40°C ~ +85°C	
Maximum case Temp.	80°C	
Humidity	20% ~ 90%RH	
Cooling method	Convection	
Isolation voltage	Input/Output 3750VAC	
Viberation	5-55Hz/2g, 30minutes	
MTBF	300,000 hours full load and 25°C ambient	
Life time	50,000 hours at 35°C ambient	
Reference dimension (L \times W \times H)	95 × 70 × 32 (mm)	

CUL	UL8750
CE	EN 61347-1, EN61347-2-13
Conducted Emissions	EN55015 Class B
Radiated Emissions	EN55015 Class B
Harmonic Current Emissions	EN61000-3-2
Voltage Fluctuations and Flicker	EN61000-3-3
Electrostatic Discharge	EN61000-4-2
RFE Field Susceptibility	EN61000-4-3
Electrical Fast Transient	EN61000-4-4
Conducted Radio Frequency	EN61000-4-6
Power Frequency Magnetic Field Test	EN61000-4-8
Voltage Dips	EN61000-4-11
Electromagnetic Immunity	EN61547

Part Number	Output Current	Output Voltage	Output Voltage Current Accuracy	
Fart Number	Output Gurrent	Output Voltage	Gurrent Accuracy	220VAC
PE028A070AQ	700mA	20-40VDC	± 5%	88%
PE032A080AQ	800mA	20-40VDC	± 5%	89%
PE038A085AQ	850mA	25-45VDC	± 5%	89%
PE052A095AQ	950mA	28-55VDC	± 5%	90%



LED Driver
- General Series
- Outdoor Use

LED Driver
- General Series
- Outdoor Use
- MIL Series

LED Driver
- General Series
- Outdoor Use

LED Driver
- General Series
- Indoor Use

LED Driver
- Intelligent Series
- 50W Intelligent Serie

LED Driver
Intelligent Series

LED Driver
- Programmable Serie

General Power Supplies - MF Series

PF012 Series - Constant Current Output

Features

• Input Voltage Range: 90-264VAC

Efficiency: 85% typicalActive PFC: 0.99 typical

IP20 CompliantProtections: OVP, SCP

• Comply with UL8750, IEC61347.1,IEC61347-2-13

CE compliant2-year warranty



 $122\times39\times26mm$

Electrical Specifications

Input voltage range	90~264VAC		
Frequency	47~63Hz		
Power factor	0.99 at 110VAC; 0.95 at 220VAC (typical)		
Inrush current	15 A Max (25°C, at 220 VAC, Cold Start)		
Input current	0.2A Max at 110VAC; 0.1A Max at 220VAC		
Efficiency	86% (typical) at 220 VAC maximum load		
Rated power	12W		
Line Regulation	± 3%		
Load Regulation	± 5%		
Leakage Current	0.5mA Max		
Protections	Over Voltage, Short Circuit		

Environmental Specifications

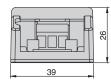
Operating temperature	-25°C ~ +55°C	
Storage temperature	-40°C ~ +85°C	
Maximum case temp.	80°C	
Humidity	20% ~ 90%RH	
Cooling method	Convection	
Isolation voltage	Input/output 3750VAC	
Vibration	5-55 Hz/2g, 30 minutes	
MTBF	300,000 hours full load at 25°C ambient	
Life Time	50,000 hours at 35°C ambient	
Reference Dimension (L \times W \times H)	122 x 39 x 26 (mm)	

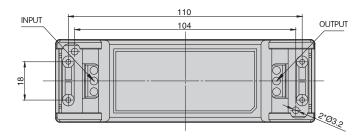
CUL	UL8750
CE	EN 61347-1, EN61347-2-13
Conducted Emissions	FCC Part15 / EN55015 Class B
Radiated Emissions	FCC Part15 / EN55015 Class B
Harmonic Current Emissions	EN61000-3-2
Voltage Fluctuations and Flicker	EN61000-3-3
Electrostatic Discharge	EN61000-4-2
RFE Field Susceptibility	EN61000-4-3
Electrical Fast Transient	EN61000-4-4
Conducted Radio Frequency	EN61000-4-6
Power Frequency Magnetic Field Test	EN61000-4-8
Voltage Dips	EN61000-4-11
Electromagnetic Immunity	EN61547

Part Number	Outrout Commant	Output Voltage	Current Assums	Efficiency	y (typical)
Part Number	Output Current	Output Voltage	Current Accuracy	110VAC	220VAC
PF012A035AQ-C	350mA	18-36VDC	± 5%	85%	85%
PF011A045AQ-C	450mA	12-24VDC	± 5%	83%	83%
PF009A050AQ-C	500mA	9-18VDC	± 5%	80%	80%
PF008A070AQ-C	700mA	8-12VDC	± 5%	80%	80%
PF012A105AQ-C	1050mA	8-12VDC	± 5%	80%	80%

Mechanical Outline (unit: mm)







- General Series
- Indoor Use

LED Driver
- Intelligent Serie
- 50W Intelligent Serie

LED Driver
- Intelligent Serie
- 30W Intelligent Serie

LED Driver
- Programmable Serie

General Power Supplies - MF Series

ED Driver
General Series
Outdoor Use
PU Series

LED Driver
- General Series
- Outdoor Use
- MU Series

LED Driver
- General Series
- Outdoor Use

LED Driver
- General Series
- Indoor Use

LED Driver - Intelligent Series

LED Driver
- Intelligent Series

LED Driver
- Programmable Serie

General Power Supplies - MF Series

PF020/030 Series - Constant Current Output

Features

• Input Voltage Range: 90-264VAC

Efficiency: 88% typicalActive PFC: 0.99 typical

IP20 CompliantProtections: OVP, SCP

• Comply with UL8750, IEC61347.1,IEC61347-2-13

CE Compliant2-year warranty



 $150\times43\times32\text{ (mm)}$

Electrical Specifications

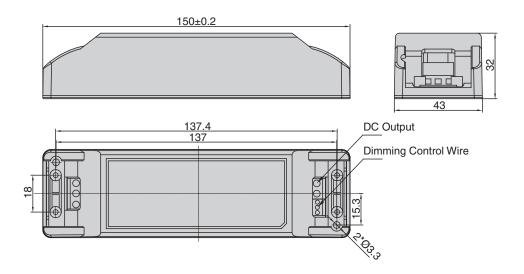
Input voltage range	90~264VAC	
Frequency	47~63Hz	
Power factor	0.95 at 220VAC; 0.97 at 220VAC (typical)	
Inrush current	15 A Max (25°C, at 220 VAC, Cold Start)	
Input current	0.35A Max at 110VAC; 0.18A Max at 220VAC	
Efficiency	88% (typical) at 220 VAC maximum load	
Maximum power	32W	
Line Regulation	±3%	
Load Regulation	± 5%	
Leakage Current	0.5mA Max	
Protections	Over Voltage, Short Circuit	

Environmental Specifications

Operating temperature	-25°C ~ +55°C	
Storage temperature	-40°C ~ +85°C	
Maximum case temp.	80°C	
Humidity	20% ~ 90%RH	
Cooling method	Convection	
Isolation voltage	Input/output 3750VAC	
Vibration	5-55 Hz/2g, 30 minutes	
MTBF	300,000 hours full load at 25°C ambient	
Life Time	50,000 hours at 35°C ambient	
Reference Dimension (L × W × H)	150 x 43 x 32 (mm)	

CUL	UL8750
CE	EN 61347-1, EN61347-2-13
Conducted Emissions	FCC Part15 / EN55015 Class B
Radiated Emissions	FCC Part15 / EN55015 Class B
Harmonic Current Emissions	EN61000-3-2
Voltage Fluctuations and Flicker	EN61000-3-3
Electrostatic Discharge	EN61000-4-2
RFE Field Susceptibility	EN61000-4-3
Electrical Fast Transient	EN61000-4-4
Conducted Radio Frequency	EN61000-4-6
Power Frequency Magnetic Field Test	EN61000-4-8
Voltage Dips	EN61000-4-11
Electromagnetic Immunity	EN61547

Part Number	Output Current	Output Voltage	Current Accuracy	Efficiency (typical)	
Part Number	Output Gurrent	Output voltage	Current Accuracy	110VAC	220VAC
PF030A030AQ-C	300mA	60-100VDC	±5%	87%	87%
PF020A033AQ-C	336mA	28-55VDC	±5%	86%	85%
PF020A035AQ-C	350mA	29-57VDC	±5%	89%	89%
PF016A040AQ-C	400mA	22-40VDC	±5%	86%	84%
PF020A045AQ-C	450mA	22-45VDC	±5%	89%	89%
PF020A060AQ-C	600mA	14-28VDC	±5%	85%	84%
PF030A060AQ-C	600mA	25-45VDC	±5%	88%	87%
PF030A060AQD-C	600mA	30-50VDC	±5%	86%	86%
PF020A070AQ-C	700mA	14-28VDC	±5%	86%	85%
PF028A070AQ-C	700mA	20-40VDC	±5%	87%	86%
PF020A073AQ-C	735mA	15-25VDC	±5%	86%	85%
PF032A080AQ-C	800mA	20-40VDC	±5%	88%	87%



LED Driver
General Series
Outdoor Use

LED Driver
- General Series
- Outdoor Use
- MU Series

LED Driver
- General Series
- Outdoor Use

LED Driver
- General Series
- Indoor Use

LED Driver - Intelligent Series

LED Driver
- Intelligent Series

LED Driver
- Programmable Serie

General Power Supplies - MF Series

PF040/050 Series - Constant Current Output

Features

Input Voltage Range: 90-264VAC
Efficiency: 88~90% typical
Active PFC: 0.97 typical

• IP20 Compliant

• Protections: OVP, SCP, OTP, OPP

• Comply with UL8750, IEC61347.1,IEC61347-2-13

CE compliant2-year warranty



 $186 \times 41 \times 32$ (mm)

Electrical Specifications

Input voltage range	90~264VAC	
Frequency	47~63Hz	
Power factor	0.99 at 110VAC; 0.97 at 220VAC (typical)	
Inrush current	15 A Max (25°C, at 220 VAC, Cold Start)	
Input current	0.65A Max at 110VAC; 0.3A Max at 220VAC	
Efficiency	88~90% (typical) at 220 VAC maximum load	
Maximum power	50W	
Line Regulation	± 3%	
Load Regulation	± 3%	
Leakage Current	0.5mA Max	
Turn on delay	<3S at 100VAC maximum load	
Protections	Over Temperature, Over Voltage, Over current, Short Circuit	

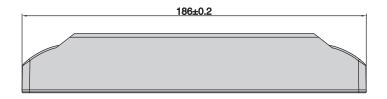
Environmental Specifications

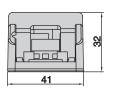
Operating temperature	-25°C ~ +55°C	
Storage temperature	-40°C ~ +85°C	
Maximum case temp.	80°C	
Humidity	20% ~ 90%RH	
Cooling method	Convection	
Isolation voltage	Input/output 3750VAC	
Vibration	5-55 Hz/2g, 30 minutes	
MTBF	300,000 hours full load at 25°C ambient	
Life Time	50,000 hours at 50°C ambient	
Reference Dimension (L × W × H)	186 x 41 x 32 (mm)	

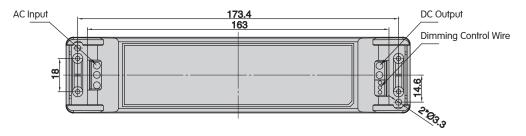
CUL	UL8750
CE	EN 61347-1, EN61347-2-13
Conducted Emissions	FCC Part15 / EN55015 Class B
Radiated Emissions	FCC Part15 / EN55015 Class B
Harmonic Current Emissions	EN61000-3-2
Voltage Fluctuations and Flicker	EN61000-3-3
Electrostatic Discharge	EN61000-4-2
RFE Field Susceptibility	EN61000-4-3
Electrical Fast Transient	EN61000-4-4
Conducted Radio Frequency	EN61000-4-6
Power Frequency Magnetic Field Test	EN61000-4-8
Voltage Dips	EN61000-4-11
Electromagnetic Immunity	EN61547

Part Number	Output Current	Output Voltage Current Accuracy	Current Accuracy	Efficiency (typical)	
Part Nulliber	Output Current		Current Accuracy	110VAC	220VAC
PF042A030AQ	300mA	90-140VDC	±5%	88%	88%
PF040A035AQ	350mA	60-114VDC	±5%	89%	89%
PF050A035AQ	350mA	90-143VDC	±5%	90%	90%
PF035A070AQ	700mA	25-50VDC	±5%	88%	88%
PF040A100AQ	1000mA	22-40VDC	±5%	88%	88%
PF050A119AQ	1190mA	23-42VDC	±5%	88%	88%
PF040A120AQD	1200mA	23-33VDC	± 5%	87%	88%

Mechanical Outline (unit: mm)







General Power Supplies MF Series

ED Driver
General Series
Outdoor Use
PU Series

LED Driver
- General Series
- Outdoor Use
- MU Series

LED Driver
- General Series
- Outdoor Use

LED Driver - General Serie: - Indoor Use

LED Driver
- Intelligent Series
- 50W Intelligent Series

LED Driver
- Intelligent Series
- 30W Intelligent Series

LED Driver
- Programmable Series

General Power Supplies - MF Series

50W Intelligent Series - MU050A105AQI0 (DALI, 1ch)

Features

- · Adjustable current range from 200mA to 1050mA.
- Flicker-free dimming from 100% to 0.1%, gamma-corrected curve.
- Built-in DALI capability, 1ch
- · Compact size, high performance, high reliability
- UL/CE/PSE
- · 2-year warranty



130 × 76 × 30mm

Electrical Specifications

Input voltage range	100~277VAC	
Frequency	43-67Hz	
Input current	0.7A(MAX)	
Rated power	50W	
Power factor	0.98 at 110VAC; 0.94 at 220VAC (typical)	
Efficiency	90% (typical) at 220 VAC; 89% (typical) at 110 VAC	
Output voltage range	56VDC Max	
Output current range	200mA~1050mA (settable)	
Protections	Over voltage, short circuit, over temperature: auto recovery	

Environmental Specifications

Operating temperature	-20℃ ~ +60℃
Storage temperature	-40℃ ~ +85℃
Maximum case temp.	85℃
Cooling method	Convection
Reference dimension (L x W x H)	130 × 76 × 30 (mm)

Safety & EMC Compliance

CUL	UL8750, UL1310
CE	EN61347-1, EN61347-2-13
PSE	J61347-1, J61347-2-13, J55015
Conducted emissions	FCC Level B / EN55015
Radiated emissions	FCC Level B / EN55015
Electromagnetic immunity	EN61547

Function Description

• Adjustable current output:

The current output can programmed in 50 mA steps from 200 mA to 1050 mA.

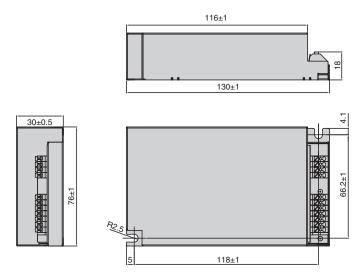
This programming can be done at the factory or in the customers place of business.

This permits optimization of the the current for the LED light engine and conformance to Energy Star Requirements.

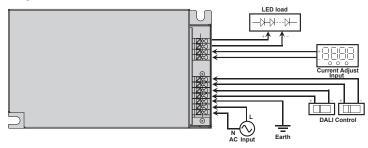
- Resolution: 20 bit resolution
- Dimming: Supports a wide range of dimming from 0.1% to 100% with linear or gamma corrected dimming curve & flicker-free at all levels.
- High Efficiency: 90% over a wide power range
- Interface: LED Code
- Temperature Management: By connecting a 47' Ω NTC thermistor, temperature feedback is provided to insure that normal LED operating temperatures are maintained.
- Programming (internal)(optional):
 - (a) temperature (see above), (b) time-of-day, (c) output current,
 - (d) LED bridging (e) LED aging (current compensation at the 30% end of life)

■ Mechanical Outline (unit: mm)

Model Specifications-MU050A105AQI0 (DALI, 1Ch)



Schematic Diagrams



LED Driver
- General Seri
- Outdoor Use

LED Driver
- General Serie
- Indoor Use

LED Driver
- Intelligent Serie
- 50W Intelligent Serie

LED Driver
- Intelligent Serie
- 30W Intelligent Serie

LED Driver
- Programmable Series

General Power Supplication - MF Series

50W Intelligent Series - MU050A105AQI1 (0-10V, 1ch)

Features

- · Adjustable current range from 200mA to 1050mA.
- Flicker-free dimming from 100% to 0.1%, gamma-corrected curve.
- 0-10V dimming control, 1ch
- · Compact size, high performance, high reliability
- UL/CE/PSE
- · 2-year warranty



130 × 76 × 30mm

Electrical Specifications

Input voltage range	100~277VAC	
Frequency	43~67Hz	
Input current	0.7A(MAX)	
Rated power	50W	
Power factor	0.98 at 110VAC; 0.94 at 220VAC (typical)	
Efficiency	90% (typical) at 220 VAC; 89% (typical) at 110 VAC	
Output voltage range	56VDC Max	
Output current range	200mA~1050mA (settable)	
Protections	Over voltage, short circuit, over temperature: auto recovery	

Environmental Specifications

Operating temperature	-20°C ~ +60°C
Storage temperature	-40℃ ~ +85℃
Maximum case temp.	85℃
Cooling method	Convection
Reference dimension (L x W x H)	130 × 76 × 30 (mm)

Safety & EMC Compliance

CUL	UL8750, UL1310
CE	EN61347-1, EN61347-2-13
PSE	J61347-1, J61347-2-13, J55015
Conducted emissions	FCC Level B / EN55015
Radiated emissions	FCC Level B / EN55015
Electromagnetic immunity	EN61547

Function Description

• Adjustable current output:

The current output can programmed in 50 mA steps from 200 mA to 1050 mA.

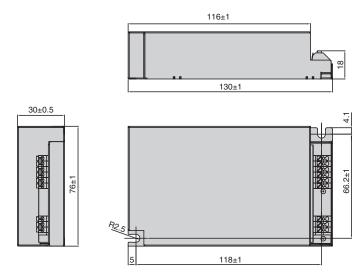
This programming can be done at the factory or in the customers place of business.

This permits optimization of the the current for the LED light engine and conformance to Energy Star Requirements.

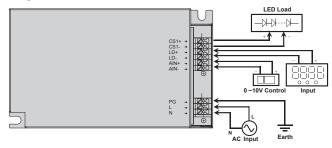
- Resolution: 20 bit resolution
- Dimming: Supports a wide range of dimming from 0.1% to 100% with linear or gamma corrected dimming curve & flicker-free at all levels.
- High Efficiency: 90% over a wide power range
- Interface: LED Code
- Temperature Management: By connecting a 47' Ω NTC thermistor, temperature feedback is provided to insure that normal LED operating temperatures are maintained.
- Programming (internal)(optional):
- (a) temperature (see above), (b) time-of-day, (c) output current,
- (d) LED bridging (e) LED aging (current compensation at the 30% end of life)

■ Mechanical Outline (unit: mm)

Model Specifications-MU050A105AQI1 (0-10V, 1Ch)



Schematic Diagrams



- General Serie - Indoor Use

LED Driver
- Intelligent Serie
- 50W Intelligent Serie

LED Driver
- Intelligent Serie
- 30W Intelligent Serie

LED Driver
- Programmable Seri

General Power Supplication - MF Series

ED Driver
General Series
Outdoor Use
PU Series

LED Driver
- General Series
- Outdoor Use
- MU Series

LED Driver
- General Series
- Outdoor Use

LED Driver - General Serie - Indoor Use

LED Driver
- Intelligent Series
- 50W Intelligent Series

LED Driver
- Intelligent Series
- 30W Intelligent Series

LED Driver
- Programmable Series

General Power Supplies - MF Series

50W Intelligent Series - MU050A105BQI0 (DALI, 2chs)

Features

- · Adjustable current range from 200mA to 1050mA.
- Flicker-free dimming from 100% to 0.1%, gamma-corrected curve.
- Built-in DALI capability, 2chs
- · Compact size, high performance, high reliability
- UL/CE/PSE
- · 2-year warranty



 $130 \times 76 \times 30$ mm

Electrical Specifications

Input voltage range	100~277VAC
Frequency	43~67Hz
Input current	0.7A(MAX)
Rated power	50W
Power factor	0.98 at 110VAC; 0.94 at 220VAC (typical)
Efficiency	90% (typical) at 220 VAC; 89% (typical) at 110 VAC
Output voltage range	56VDC (Max)
Output current range	200mA~1050mA (settable)
Current accuracy	±3%
Protections	Over voltage, short circuit, over temperature: auto recovery

Environmental Specifications

Operating temperature	-20℃ ~ +60℃
Storage temperature	-40℃ ~ +85℃
Maximum case temp.	85℃
Cooling method	Convection
Reference dimension (L x W x H)	130 × 76 × 30 (mm)

Safety & EMC Compliance

CUL	UL8750, UL1310
CE	EN61347-1, EN61347-2-13
PSE	J61347-1, J61347-2-13, J55015
Conducted emissions	FCC Level B / EN55015
Radiated emissions	FCC Level B / EN55015
Electromagnetic immunity	EN61547

Function Description

• Adjustable current output:

The current output can programmed in 50 mA steps from 200 mA to 1050 mA.

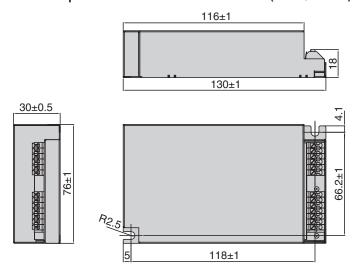
This programming can be done at the factory or in the customers place of business.

This permits optimization of the the current for the LED light engine and conformance to Energy Star Requirements.

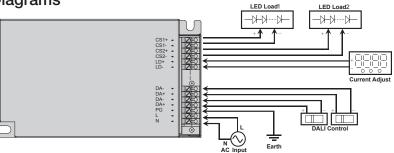
- Resolution: 20 bit resolution
- Dimming: Supports a wide range of dimming from 0.1% to 100% with linear or gamma corrected dimming curve & flicker-free at all levels.
- High Efficiency: 90% over a wide power range
- Interface: LED Code
- Temperature Management: By connecting a 47' Ω NTC thermistor, temperature feedback is provided to insure that normal LED operating temperatures are maintained.
- Programming (internal)(optional):
- (a) temperature (see above), (b) time-of-day, (c) output current,
- (d) LED bridging (e) LED aging (current compensation at the 30% end of life)

■ Mechanical Outline (unit: mm)

Model Specifications-MU050A105BQI0 (DALI, 2Chs)



Schematic Diagrams



lumbering system

ED Driver
General Series
Outdoor Use
PU Series

LED Driver
- General Series
- Outdoor Use
- MU Series

LED Driver
- General Series
- Outdoor Use

LED Driver - General Series - Indoor Use

LED Driver
- Intelligent Series
- 50W Intelligent Series

LED Driver
- Intelligent Series

LED Driver
- Programmable Series

General Power Supplies - MF Series

50W Intelligent Series - MU050A105BQI1(0-10V, 2chs)

Features

- Adjustable current range from 200mA to 1050mA.
- Flicker-free dimming from 100% to 0.1%, gamma-corrected curve.
- 0~10V dimming control, 2ch
- · Compact size, high performance, high reliability
- UL/CE/PSE
- · 2-year warranty



 $130 \times 76 \times 30$ mm

Electrical Specifications

Input voltage range	100~277VAC
Frequency	43~67Hz
Input current	0.7A(MAX)
Rated power	50W
Power factor	0.98 at 110VAC; 0.94 at 220VAC (typical)
Efficiency	90% (typical) at 220 VAC; 89% (typical) at 110 VAC
Output voltage range	56VDC (Max)
Output current range	200mA~1050mA (settable)
Current accuracy	±3%
Protections	Over voltage, short circuit, over temperature: auto recovery

Environmental Specifications

Operating temperature	-20℃ ~ +60℃
Storage temperature	-40℃ ~ +85℃
Maximum case temp.	85℃
Cooling method	Convection
Reference dimension (L x W x H)	130 × 76 × 30 (mm)

Safety & EMC Compliance

CUL	UL8750, UL1310
CE	EN61347-1, EN61347-2-13
PSE	J61347-1, J61347-2-13, J55015
Conducted emissions	FCC Level B / EN55015
Radiated emissions	FCC Level B / EN55015
Electromagnetic immunity	EN61547

Function Description

• Adjustable current output:

The current output can programmed in 50 mA steps from 200 mA to 1050 mA.

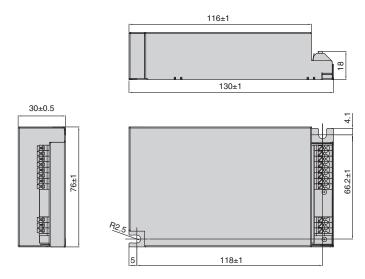
This programming can be done at the factory or in the customers place of business.

This permits optimization of the the current for the LED light engine and conformance to Energy Star Requirements.

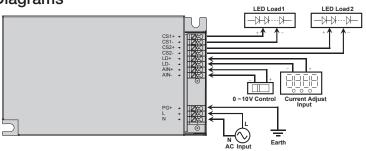
- Resolution: 20 bit resolution
- Dimming: Supports a wide range of dimming from 0.1% to 100% with linear or gamma corrected dimming curve & flicker-free at all levels.
- High Efficiency: 90% over a wide power range
- Interface: LED Code
- Temperature Management: By connecting a 47' Ω NTC thermistor, temperature feedback is provided to insure that normal LED operating temperatures are maintained.
- Programming (internal)(optional):
- (a) temperature (see above), (b) time-of-day, (c) output current,
- (d) LED bridging (e) LED aging (current compensation at the 30% end of life)

■ Mechanical Outline (unit: mm)

Model Specifications-MU050A105BQI1 (0-10V, 2Chs)



Schematic Diagrams



LED Driver
- General Serie
- Outdoor Use

LED Driver
- General Seri
- Outdoor Use

- General Serie - Indoor Use

- Intelligent Serie

LED Driver
- Intelligent Serie
- 30W Intelligent Serie

LED Driver
- Programmable Seri

General Power Supplie - MF Series

50W Intelligent Series - MU050A105BQI2 (DALI, 2chs) each channel is independent

Features

- · Adjustable current range from 200mA to 1050mA.
- Flicker-free dimming from 100% to 0.1%, gamma-corrected curve.
- Built-in DALI capability, 2chs
- · Compact size, high performance, high reliability
- UL/CE/PSE
- · 2-year warranty



130 × 76 × 30mm

Electrical Specifications

Input voltage range	100~277VAC
Frequency	43~67Hz
Input current	0.7A(MAX)
Rated power	50W
Power factor	0.98 at 110VAC; 0.94 at 220VAC (typical)
Efficiency	90% (typical) at 220 VAC; 89% (typical) at 110 VAC
Output voltage range	56VDC (Max)
Output current range	200mA~1050mA (settable)
Current accuracy	±3%
Protections	Over voltage, short circuit, over temperature: auto recovery

Environmental Specifications

Operating temperature	-20℃ ~ +60℃
Storage temperature	-40℃ ~ +85℃
Maximum case temp.	85℃
Cooling method	Convection
Reference dimension (L x W x H)	130 × 76 × 30 (mm)

Safety & EMC Compliance

CUL	UL8750, UL1310
CE	EN61347-1, EN61347-2-13
PSE	J61347-1, J61347-2-13, J55015
Conducted emissions	FCC Level B / EN55015
Radiated emissions	FCC Level B / EN55015
Electromagnetic immunity	EN61547

Function Description

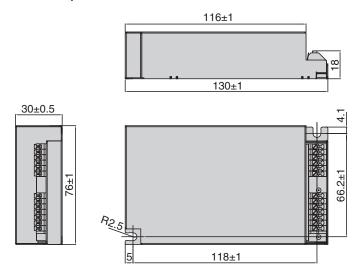
• Adjustable current output:

The current output can programmed in 50 mA steps from 200 mA to 1050 mA.

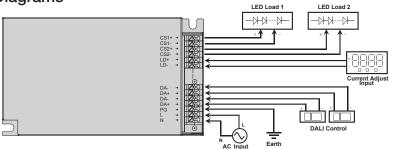
This programming can be done at the factory or in the customers place of business.

- Resolution: 20 bit resolution
- Dimming: Supports a wide range of dimming from 0.1% to 100% with linear or gamma corrected dimming curve & flicker-free at all levels.
- High Efficiency: 90% over a wide power range
- Interface: LED Code
- Temperature Management: By connecting a 47' Ω NTC thermistor, temperature feedback is provided to insure that normal LED operating temperatures are maintained.
- Programming (internal)(optional):
 - (a) temperature (see above), (b) time-of-day, (c) output current,
 - (d) LED bridging (e) LED aging (current compensation at the 30% end of life)

Model Specifications-MU050A105BQI2 (DALI, 2Chs, each channel is independent)



Schematic Diagrams



LED Driver
- General Serie
- Outdoor Use
- Other Types

LED Driver - General Serie - Indoor Use

LED Driver
- Intelligent Serie

LED Driver
- Intelligent Serie
- 30W Intelligent Serie

LED Driver
- Programmable Ser

General Power Supplie MF Series

LED Driver
General Series
Outdoor Use
PU Series

LED Driver
- General Series
- Outdoor Use
- MU Series

LED Driver
- General Series
- Outdoor Use

LED Driver - General Series - Indoor Use

LED Driver
- Intelligent Series
- 50W Intelligent Series

LED Driver
- Intelligent Series
- 30W Intelligent Series

LED Driver
- Programmable Series

General Power Supplies - MF Series

50W Intelligent Series - MU050A105CQI0 (DMX, 3chs)

Features

- Adjustable current range from 200mA to 1050mA.
- Flicker-free dimming from 100% to 0.1%, gamma-corrected curve.
- Built-in DMX capability, 3chs
- Compact size, high performance, high reliability
- UL/CE/PSE
- · 2-year warranty



130 × 76 × 30mm

Electrical Specifications

Input voltage range	100~277VAC
Frequency	43~67Hz
Input current	0.7A(MAX)
Rated power	50W
Power factor	0.98 at 110VAC; 0.94 at 220VAC (typical)
Efficiency	90% (typical) at 220 VAC; 89% (typical) at 110 VAC
Output voltage range	56VDC (Max)
Output current range	200mA~1050mA (settable)
Current accuracy	±3%
Protections	Over voltage, short circuit, over temperature: auto recovery

Environmental Specifications

Operating temperature	-20℃ ~ +60℃
Storage temperature	-40℃ ~ +85℃
Maximum case temp.	85℃
Cooling method	Convection
Reference dimension (L x W x H)	130 × 76 × 30 (mm)

Safety & EMC Compliance

CUL	UL8750, UL1310
CE	EN61347-1, EN61347-2-13
PSE	J61347-1, J61347-2-13, J55015
Conducted emissions	FCC Level B / EN55015
Radiated emissions	FCC Level B / EN55015
Electromagnetic immunity	EN61547

Function Description

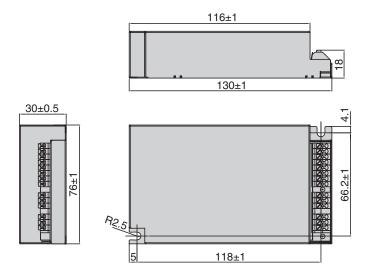
• Adjustable current output:

The current output can programmed in 50 mA steps from 200 mA to 1050 mA.

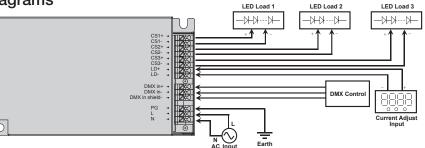
This programming can be done at the factory or in the customers place of business.

- Resolution: 20 bit resolution
- Dimming: Supports a wide range of dimming from 0.1% to 100% with linear or gamma corrected dimming curve & flicker-free at all levels.
- High Efficiency: 90% over a wide power range
- Interface: LED Code
- ullet Temperature Management: By connecting a 47' Ω NTC thermistor, temperature feedback is provided to insure that normal LED operating temperatures are maintained.
- Programming (internal)(optional):
- (a) temperature (see above), (b) time-of-day, (c) output current,
- (d) LED bridging (e) LED aging (current compensation at the 30% end of life)

Model Specifications-MU050A105CQI0 (DMX, 3Chs)



Schematic Diagrams



LED Driver
General Series
Outdoor Use
PU Series

LED Driver
- General Series
- Outdoor Use
- MU Series

LED Driver
- General Series
- Outdoor Use

LED Driver - General Series - Indoor Use

LED Driver
- Intelligent Series

LED Driver
- Intelligent Series

LED Driver
- Programmable Series
- Clock Control Series

General Power Supplies - MF Series

50W Intelligent Series - MU050A105AQI01(DALI,1ch)

Features

- Adjustable current range from 200mA to 1050mA.
- Flicker-free dimming from 100% to 0.1%, gamma-corrected curve.
- Built-in DALI capability, 1ch
- · Compact size, high performance, high reliability
- UL/CE
- · 2-year warranty



440 × 30 × 21 mm

Electrical Specifications

Input voltage range	100~277VAC
Frequency	47~63Hz
Input current	0.7A(MAX)
Rated power	50W
Power factor	0.99 at 110VAC; 0.98 at 220VAC (typical)
Efficiency	87% (typical)
Output voltage range	56VDC (Max)
Output current range	200mA~1050mA (settable)
Current accuracy	± 5%
Protections	Over voltage, short circuit, over temperature: auto recovery

Environmental Specifications

Operating temperature	-20℃ ~ +60℃
Storage temperature	-40℃ ~ +85℃
Maximum case temp.	85℃
Cooling method	Convection
Reference dimension (L x W x H)	444 × 30 × 21 (mm)

Safety & EMC Compliance

UL / CUL	UL8750, UL1310, CAN/CSA-C22.2 No.223-M91
CE	EN 61347.1; EN61347-2-13
Conducted emissions	CISPR15 Class B; EN55015 Class B; FCC part15 ClassB;
Radiated emissions	CISPR15 Class B; EN55015 Class B; FCC part15 ClassB;
Harmonic current emission	IEC / EN61000-3-2 Class C
Electromagnetic immunity	IEC / EN61547

Function Description

• Adjustable current output:

The current output can programmed from 200 mA to 1050 mA.

This programming can be done at the factory or in the customers place of business.

- Resolution: 20 bit resolution Max
- Dimming: Supports a wide range of dimming from 0.1% to 100% with linear or gamma corrected dimming curve & flicker-free at all levels.
- High Efficiency: 87% (typical)
- Interface: LED Code
- Temperature Management: By connecting a 47' Ω NTC thermistor, temperature feedback is provided to insure that normal LED operating temperatures are maintained.
- Programming (internal)(optional):
- (a) temperature (see above), (b) time-of-day, (c) output current,
- (d) LED bridging (e) LED aging (current compensation at the 30% end of life)



Schematic Diagrams



LED Driver
- General Series
- Indoor Use

LED Driver
- Intelligent Serie

LED Driver
- Intelligent Serie
- 30W Intelligent Serie

LED Driver
- Programmable Serie

General Power Supplies - MF Series

ED Driver
General Series
Outdoor Use
PU Series

LED Driver
- General Series
- Outdoor Use
- MU Series

LED Driver
- General Series
- Outdoor Use

LED Driver - General Series - Indoor Use

LED Driver
- Intelligent Series

LED Driver
- Intelligent Series

LED Driver
- Programmable Series

General Power Supplies - MF Series

50W Intelligent Series - MU050A105AQI11(0-10V,1ch)

Features

- · Adjustable current range from 200mA to 1050mA.
- Flicker-free dimming from 100% to 0.1%, gamma-corrected curve.
- 0-10V dimming control, 1ch
- · Compact size, high performance, high reliability
- UL/CE
- · 2-year warranty



130 × 76 × 30mm

Electrical Specifications

Input voltage range	100~277VAC
Frequency	47~63 Hz
Input current	0.7A(MAX)
Rated power	50W
Power factor	0.95 at 110VAC; 0.92 at 220VAC (typical)
Efficiency	87% (typical)
Output voltage range	56VDC (Max)
Output current range	200mA~1050mA (settable)
Current accuracy	±5%
Protections	Over voltage, short circuit, over temperature: auto recovery

Environmental Specifications

Operating temperature	-20℃ ~ +60℃
Storage temperature	-40℃ ~ +85℃
Maximum case temp.	85℃
Cooling method	Convection
Reference dimension (L x W x H)	444 × 30 × 21 (mm)

Safety & EMC Compliance

UL / CUL	UL8750, UL1310, CAN/CSA-C22.2 No.223-M91
CE	EN 61347.1; EN61347-2-13
Conducted emissions	CISPR15 Class B; EN55015 Class B; FCC part15 ClassB;
Radiated emissions	CISPR15 Class B; EN55015 Class B; FCC part15 ClassB;
Harmonic current emission	IEC / EN61000-3-2 Class C
Electromagnetic immunity	IEC / EN61547


Function Description

• Adjustable current output:

The current output can programmed from 200 mA to 1050 mA.

This programming can be done at the factory or in the customers place of business.

- Resolution: 20 bit resolution Max
- Dimming: Supports a wide range of dimming from 0.1% to 100% with linear or gamma corrected dimming curve & flicker-free at all levels.
- High Efficiency: 87% (typical)
- Interface: LED Code
- Temperature Management: By connecting a 47' Ω NTC thermistor, temperature feedback is provided to insure that normal LED operating temperatures are maintained.
- Programming (internal)(optional):
- (a) temperature (see above), (b) time-of-day, (c) output current,
- (d) LED bridging (e) LED aging (current compensation at the 30% end of life)



Schematic Diagrams



General Power Supplies - MF Series

lumbering system

ED Driver
General Series
Outdoor Use

LED Driver
- General Series
- Outdoor Use
- MU Series

LED Driver
- General Series
- Outdoor Use

LED Driver - General Series - Indoor Use

LED Driver
- Intelligent Series

LED Driver
Intelligent Series

LED Driver
- Programmable Series

General Power Supplies - MF Series

50W Intelligent Series - MU050A105BQI01(DALI,2chs)

Features

- · Adjustable current range from 200mA to 1050mA.
- Flicker-free dimming from 100% to 0.1%, gamma-corrected curve.
- Built-in DALI capability, 2chs
- · Compact size, high performance, high reliability
- UL/CE
- 2-year warranty



444 × 30 × 21 mm

Electrical Specifications

Input voltage range	100~277VAC
Frequency	47~63Hz
Input current	0.7A(MAX)
Rated power	50W
Power factor	0.95 at 110VAC; 0.92 at 220VAC (typical)
Efficiency	87% (typical)
Output voltage range	56VDC (Max)
Output current range	200mA~1050mA (settable)
Current accuracy	± 5%
Protections	Over voltage, short circuit, over temperature: auto recovery

Environmental Specifications

Operating temperature	-20℃ ~ +60℃
Storage temperature	-40℃ ~ +85℃
Maximum case temp.	85℃
Cooling method	Convection
Reference dimension (L x W x H)	444 × 30 × 21 (mm)

Safety & EMC Compliance

UL / CUL	UL8750, UL1310, CAN/CSA-C22.2 No.223-M91
CE	EN 61347.1; EN61347-2-13
Conducted emissions	CISPR15 Class B; EN55015 Class B; FCC part15 ClassB;
Radiated emissions	CISPR15 Class B; EN55015 Class B; FCC part15 ClassB;
Harmonic current emission	IEC / EN61000-3-2 Class C
Electromagnetic immunity	IEC / EN61547

Function Description

• Adjustable current output:

The current output can programmed from 200 mA to 1050 mA.

This programming can be done at the factory or in the customers place of business.

- Resolution: 20 bit resolution Max
- Dimming: Supports a wide range of dimming from 0.1% to 100% with linear or gamma corrected dimming curve & flicker-free at all levels.
- High Efficiency: 87% (typical)
- Interface: LED Code
- Temperature Management: By connecting a 47' Ω NTC thermistor, temperature feedback is provided to insure that normal LED operating temperatures are maintained.
- Programming (internal)(optional):
- (a) temperature (see above), (b) time-of-day, (c) output current,
- (d) LED bridging (e) LED aging (current compensation at the 30% end of life)



Schematic Diagrams



LED Driver - Programmable Ser

General Power Supplies

LED Driver
General Series
Outdoor Use
PU Series

LED Driver
- General Series
- Outdoor Use
- MU Series

LED Driver
- General Series
- Outdoor Use

LED Driver - General Series - Indoor Use

LED Driver
- Intelligent Series

LED Driver
- Intelligent Series

LED Driver
- Programmable Series

General Power Supplies - MF Series

50W Intelligent Series - MU050A105BQI11(0-10V,2chs)

Features

- · Adjustable current range from 200mA to 1050mA.
- Flicker-free dimming from 100% to 0.1%, gamma-corrected curve.
- 0-10V dimming control, 2ch
- Compact size, high performance, high reliability
- UL/CE
- · 2-year warranty



444 × 30 × 21 mm

Electrical Specifications

Input voltage range	100~277VAC
Frequency	47~63Hz
Input current	0.7A(MAX)
Rated power	50W
Power factor	0.95 at 110VAC; 0.92 at 220VAC (typical)
Efficiency	87% (typical)
Output voltage range	56VDC (Max)
Output current range	200mA~1050mA (settable)
Current accuracy	± 5%
Protections	Over voltage, short circuit, over temperature: auto recovery

Environmental Specifications

Operating temperature	-20℃ ~ +60℃
Storage temperature	-40℃ ~ +85℃
Maximum case temp.	85℃
Cooling method	Convection
Reference dimension (L x W x H)	444 × 30 × 21 (mm)

Safety & EMC Compliance

UL / CUL	UL8750, UL1310, CAN/CSA-C22.2 No.223-M91
CE	EN 61347.1; EN61347-2-13
Conducted emissions	CISPR15 Class B; EN55015 Class B; FCC part15 ClassB;
Radiated emissions	CISPR15 Class B; EN55015 Class B; FCC part15 ClassB;
Harmonic current emission	IEC / EN61000-3-2 Class C
Electromagnetic immunity	IEC / EN61547


Function Description

• Adjustable current output:

The current output can programmed from 200 mA to 1050 mA.

This programming can be done at the factory or in the customers place of business.

- Resolution: 20 bit resolution Max
- Dimming: Supports a wide range of dimming from 0.1% to 100% with linear or gamma corrected dimming curve & flicker-free at all levels.
- High Efficiency: 87% (typical)
- Interface: LED Code
- Temperature Management: By connecting a 47' Ω NTC thermistor, temperature feedback is provided to insure that normal LED operating temperatures are maintained.
- Programming (internal)(optional):
- (a) temperature (see above), (b) time-of-day, (c) output current,
- (d) LED bridging (e) LED aging (current compensation at the 30% end of life)



Schematic Diagrams



LED Driver
General Series
Outdoor Use
PU Series

LED Driver
- General Series
- Outdoor Use
- MU Series

LED Driver
- General Series
- Outdoor Use

LED Driver - General Serie - Indoor Use

LED Driver
- Intelligent Series

LED Driver
- Intelligent Series
- 30W Intelligent Series

LED Driver
- Programmable Series
- Clock Control Series

General Power Supplies - MF Series

50W Intelligent Series - MU050A105BQI21 (DALI,2chs,each channel is independent)

Features

- Adjustable current range from 200mA to 1050mA.
- Flicker-free dimming from 100% to 0.1%, gamma-corrected curve.
- Built-in DALI capability, 2chs
- · Compact size, high performance, high reliability
- UL/CE
- · 2-year warranty



444 × 30 × 21 mm

Electrical Specifications

Input voltage range	100~277VAC
Frequency	47~63Hz
Input current	0.7A(MAX)
Rated power	50W
Power factor	0.95 at 110VAC; 0.92 at 220VAC (typical)
Efficiency	87% (typical)
Output voltage range	56VDC (Max)
Output current range	200mA~1050mA (settable)
Current accuracy	± 5%
Protections	Over voltage, short circuit, over temperature: auto recovery

Environmental Specifications

Operating temperature	-20℃ ~ +60℃
Storage temperature	-40℃ ~ +85℃
Maximum case temp.	85℃
Cooling method	Convection
Reference dimension (L x W x H)	444 × 30 × 21 (mm)

Safety & EMC Compliance

UL / CUL	UL8750, UL1310, CAN/CSA-C22.2 No.223-M91
CE	EN 61347.1; EN61347-2-13
Conducted emissions	CISPR15 Class B; EN55015 Class B; FCC part15 ClassB;
Radiated emissions	CISPR15 Class B; EN55015 Class B; FCC part15 ClassB;
Harmonic current emission	IEC / EN61000-3-2 Class C
Electromagnetic immunity	IEC / EN61547

Function Description

• Adjustable current output:

The current output can programmed from 200 mA to 1050 mA.

This programming can be done at the factory or in the customers place of business.

- Resolution: 20 bit resolution Max
- Dimming: Supports a wide range of dimming from 0.1% to 100% with linear or gamma corrected dimming curve & flicker-free at all levels.
- High Efficiency: 87% (typical)
- Interface: LED Code
- Temperature Management: By connecting a 47' Ω NTC thermistor, temperature feedback is provided to insure that normal LED operating temperatures are maintained.
- Programming (internal)(optional):
- (a) temperature (see above), (b) time-of-day, (c) output current,
- (d) LED bridging (e) LED aging (current compensation at the 30% end of life)



Schematic Diagrams



General
Power Supplies
MF Series

ED Driver
General Series
Outdoor Use
PU Series

LED Driver
- General Series
- Outdoor Use

LED Driver
- General Series
- Outdoor Use

LED Driver - General Serie - Indoor Use

LED Driver
- Intelligent Series

LED Driver
- Intelligent Series

LED Driver
- Programmable Series
- Clock Control Series

General Power Supplies - MF Series

50W Intelligent Series - MU050A105DQI61(DMX,4chs)

Features

- · Adjustable current range from 200mA to 1050mA.
- Flicker-free dimming from 100% to 0.1%, gamma-corrected curve.
- Built-in DMX capability, 4chs
- · Compact size, high performance, high reliability
- UL/CE
- · 2-year warranty



444 × 30 × 21 mm

Electrical Specifications

Input voltage range	100~277VAC
Frequency	47~63Hz
Input current	0.7A(MAX)
Rated power	50W
Power factor	0.95 at 110VAC; 0.92 at 220VAC (typical)
Efficiency	87% (typical)
Output voltage range	56VDC (Max)
Output current range	200mA~1050mA (settable)
Current accuracy	± 5%
Protections	Over voltage, short circuit, over temperature: auto recovery

Environmental Specifications

Operating temperature	-20℃ ~ +60℃
Storage temperature	-40℃ ~ +85℃
Maximum case temp.	85℃
Cooling method	Convection
Reference dimension (L x W x H)	444 × 30 × 21 (mm)

Safety & EMC Compliance

UL / CUL	UL8750, UL1310, CAN/CSA-C22.2 No.223-M91
CE	EN 61347.1; EN61347-2-13
Conducted emissions	CISPR15 Class B; EN55015 Class B; FCC part15 ClassB;
Radiated emissions	CISPR15 Class B; EN55015 Class B; FCC part15 ClassB;
Harmonic current emission	IEC / EN61000-3-2 Class C
Electromagnetic immunity	IEC / EN61547

Function Description

• Adjustable current output:

The current output can programmed from 200 mA to 1050 mA.

This programming can be done at the factory or in the customers place of business.

- Resolution: 20 bit resolution Max
- Dimming: Supports a wide range of dimming from 0.1% to 100% with linear or gamma corrected dimming curve & flicker-free at all levels.
- High Efficiency: 87% (typical)
- Interface: LED Code
- Temperature Management: By connecting a 47' Ω NTC thermistor, temperature feedback is provided to insure that normal LED operating temperatures are maintained.
- Programming (internal)(optional):
- (a) temperature (see above), (b) time-of-day, (c) output current,
- (d) LED bridging (e) LED aging (current compensation at the 30% end of life)



Schematic Diagrams



General Power Supplies MF Series

lumbering system

ED Driver
General Series
Outdoor Use
PU Series

LED Driver
- General Series
- Outdoor Use
- MU Series

LED Driver
- General Series
- Outdoor Use

LED Driver - General Serie - Indoor Use

ED Driver Intelligent Series



LED Driver
- Programmable Series

General Power Supplies - MF Series

30W Intelligent Series - PU030A120AQI0 (DALI,1ch)

Features

- · Adjustable current range from 200mA to 1200mA.
- Flicker-free dimming from 100% to 0.1%, gamma-corrected curve.
- Built-in DALI capability, 1ch
- Compact size, high performance, high reliability
- · RoHs compliant
- · 2-year warranty



210 × 40.45 × 33.5mm

Electrical Specifications

Input voltage range	100~277VAC
Frequency	47~63Hz
Input current	0.7A(MAX)
Rated power	30W
Power factor	0.95 at 110VAC; 0.92 at 220VAC (typical)
Efficiency	85%(typical)
Output voltage range	57VDC (Max)
Output current range	200mA~1200mA (settable)
Current accuracy	± 5%
Protections	Over voltage, short circuit, over temperature: auto recovery

Environmental Specifications

Operating temperature	-20℃ ~ +60℃
Storage temperature	-40℃ ~ +85℃
Maximum case temp.	85℃
Cooling method	Convection
Reference dimension (L x W x H)	210 × 40.45 × 33.5 (mm)

Safety & EMC Compliance

CUL	UL8750, UL1310, CAN/CSA-C22.2 No.223-M91
CE	EN 61347.1; EN61347-2-13
Conducted emissions	EN55015 Class B; FCC part15 ClassB;
Radiated emissions	EN55015 Class B; FCC part15 ClassB;
Harmonic current emission	IEC / EN61000-3-2 Class C
Electromagnetic immunity	IEC / EN61547

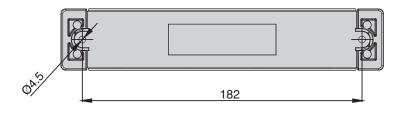
Function Description


• Adjustable current output:

The current output can programmed from 200 mA to 1200 mA.

This programming can be done at the factory or in the customers place of business.

- Resolution: 20 bit resolution Max
- Dimming: Supports a wide range of dimming from 0.1% to 100% with linear or gamma corrected dimming curve & flicker-free at all levels.
- High Efficiency: 85% (typical)
- Interface: LED Code
- Temperature Management: By connecting a 47' Ω NTC thermistor, temperature feedback is provided to insure that normal LED operating temperatures are maintained.
- Programming (internal)(optional):
 - (a) temperature (see above), (b) time-of-day, (c) output current,
 - (d) LED bridging (e) LED aging (current compensation at the 30% end of life)









LED Driver
- General Series
- Indoor Use

ED Driver Intelligent Series 50W Intelligent Series

LED Driver
- Intelligent Serie
- 30W Intelligent Serie

LED Driver
- Programmable Seri

General
Power Supplie
- MF Series

lumbering system

LED Driver
General Series
Outdoor Use
PU Series

LED Driver - General Series - Outdoor Use - MU Series

- LED Driver
 General Series
 Outdoor Use
- LED Driver
 General Serie
 Indoor Use

LED Driver
- Intelligent Serie:
- 50W Intelligent Serie



LED Driver
- Programmable Series

General Power Supplies - MF Series

30W Intelligent Series - PU030A120AQI3 (0-10V,1ch)

Features

- Adjustable current range from 200mA to 1200mA.
- Flicker-free dimming from 100% to 0.1%, gamma-corrected curve.
- 0-10V capability, 1ch
- · Compact size, high performance, high reliability
- UL/CE
- · 2-year warranty



210 × 40.45 × 33.5mm

Electrical Specifications

Input voltage range	100~277VAC
Frequency	47~63Hz
Input current	0.7A(MAX)
Rated power	30W
Power factor	0.95 at 110VAC; 0.92 at 220VAC (typical)
Efficiency	85%(typical)
Output voltage range	57VDC (Max)
Output current range	200mA~1200mA (settable)
Current accuracy	± 5%
Protections	Over voltage, short circuit, over temperature: auto recovery

Environmental Specifications

Operating temperature	-20℃ ~ +60℃
Storage temperature	-40℃ ~ +85℃
Maximum case temp.	85℃
Cooling method	Convection
Reference dimension (L x W x H)	210 × 40.45 × 33.5 (mm)

Safety & EMC Compliance

CUL	UL8750, UL1310, CAN/CSA-C22.2 No.223-M91
CE	EN 61347.1; EN61347-2-13
Conducted emissions	EN55015 Class B; FCC part15 ClassB;
Radiated emissions	EN55015 Class B; FCC part15 ClassB;
Harmonic current emission	IEC / EN61000-3-2 Class C
Electromagnetic immunity	IEC / EN61547


Function Description


• Adjustable current output:

The current output can programmed from 200 mA to 1200 mA.

This programming can be done at the factory or in the customers place of business.

- Resolution: 20 bit resolution Max
- Dimming: Supports a wide range of dimming from 0.1% to 100% with linear or gamma corrected dimming curve & flicker-free at all levels.
- High Efficiency: 85% (typical)
- Interface: LED Code
- Temperature Management: By connecting a 47' Ω NTC thermistor, temperature feedback is provided to insure that normal LED operating temperatures are maintained.
- Programming (internal)(optional):
- (a) temperature (see above), (b) time-of-day, (c) output current,
- (d) LED bridging (e) LED aging (current compensation at the 30% end of life)









ED Driver
General Series
Outdoor Use
PU Series

LED Driver
- General Series
- Outdoor Use
- MU Series

LED Driver
- General Series
- Outdoor Use

LED Driver - General Serie - Indoor Use

.ED Driver Intelligent Series




LED Driver
- Programmable Series

General Power Supplies - MF Series

30W Intelligent Series - MU030A120AQI0 (DALI,1ch)

Features

- · Adjustable current range from 200mA to 1200mA.
- Flicker-free dimming from 100% to 0.1%, gamma-corrected curve.
- Built-in DALI capability, 1ch
- · Compact size, high performance, high reliability
- UL/CE
- · 2-year warranty



130 × 72 × 28mm

Electrical Specifications

Input voltage range	100~277VAC
Frequency	47~63Hz
Input current	0.7A(MAX)
Rated power	30W
Power factor	0.95 at 110VAC; 0.92 at 220VAC (typical)
Efficiency	85%(typical)
Output voltage range	57VDC (Max)
Output current range	200mA~1200mA (settable)
Current accuracy	± 5%
Protections	Over voltage, short circuit, over temperature: auto recovery

Environmental Specifications

Operating temperature	-20℃ ~ +60℃
Storage temperature	-40℃ ~ +85℃
Maximum case temp.	85℃
Cooling method	Convection
Reference dimension (L x W x H)	130 × 72 × 28 (mm)

Safety & EMC Compliance

CUL	UL8750, UL1310, CAN/CSA-C22.2 No.223-M91
CE	EN 61347.1; EN61347-2-13
Conducted emissions	EN55015 Class B; FCC part15 ClassB;
Radiated emissions	EN55015 Class B; FCC part15 ClassB;
Harmonic current emission	IEC / EN61000-3-2 Class C
Electromagnetic immunity	IEC / EN61547

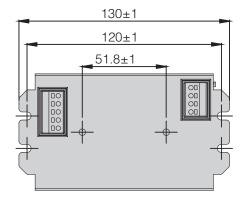
Function Description

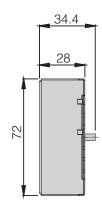
• Adjustable current output:

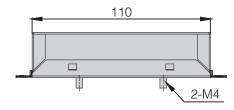
The current output can programmed from 200 mA to 1200 mA.

This programming can be done at the factory or in the customers place of business.

- Resolution: 20 bit resolution Max
- Dimming: Supports a wide range of dimming from 0.1% to 100% with linear or gamma corrected dimming curve & flicker-free at all levels.
- High Efficiency: 85% (typical)
- Interface: LED Code
- Temperature Management: By connecting a 47' Ω NTC thermistor, temperature feedback is provided to insure that normal LED operating temperatures are maintained.
- Programming (internal)(optional):
- (a) temperature (see above), (b) time-of-day, (c) output current,
- (d) LED bridging (e) LED aging (current compensation at the 30% end of life)







ED Driver General Series Outdoor Use PU Series

- LED Driver
 General Series
 Outdoor Use
 MU Series
- LED Driver
 General Series
 Outdoor Use
- LED Driver
 General Serie
 Indoor Use

- LED Driver
 Intelligent Serie
 50W Intelligent Serie
- LED Driver
 Intelligent Series


LED Driver
- Programmable Series

General
Power Supplies
- MF Series

30W Intelligent Series - MU030A120AQI3 (0-10V,1ch)

Features

- · Adjustable current range from 200mA to 1200mA.
- Flicker-free dimming from 100% to 0.1%, gamma-corrected curve.
- 0-10V capability, 1ch
- · Compact size, high performance, high reliability
- UL/CE
- · 2-year warranty



130 × 72 × 28mm

Electrical Specifications

Input voltage range	100~277VAC
Frequency	47~63Hz
Input current	0.7A(MAX)
Rated power	30W
Power factor	0.95 at 110VAC; 0.92 at 220VAC (typical)
Efficiency	85%(typical)
Output voltage range	57VDC (Max)
Output current range	200mA~1200mA (settable)
Current accuracy	± 5%
Protections	Over voltage, short circuit, over temperature: auto recovery

Environmental Specifications

Operating temperature	-20℃ ~ +60℃
Storage temperature	-40℃ ~ +85℃
Maximum case temp.	85℃
Cooling method	Convection
Reference dimension (L x W x H)	130 × 72 × 28 (mm)

Safety & EMC Compliance

CUL	UL8750, UL1310, CAN/CSA-C22.2 No.223-M91
CE	EN 61347.1; EN61347-2-13
Conducted emissions	EN55015 Class B; FCC part15 ClassB;
Radiated emissions	EN55015 Class B; FCC part15 ClassB;
Harmonic current emission	IEC / EN61000-3-2 Class C
Electromagnetic immunity	IEC / EN61547


Function Description

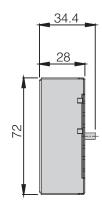
• Adjustable current output:

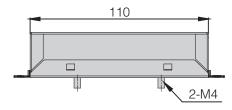
The current output can programmed from 200 mA to 1200 mA.

This programming can be done at the factory or in the customers place of business.

- Resolution: 20 bit resolution Max
- Dimming: Supports a wide range of dimming from 0.1% to 100% with linear or gamma corrected dimming curve & flicker-free at all levels.
- High Efficiency: 85% (typical)
- Interface: LED Code
- Temperature Management: By connecting a 47' Ω NTC thermistor, temperature feedback is provided to insure that normal LED operating temperatures are maintained.
- Programming (internal)(optional):
- (a) temperature (see above), (b) time-of-day, (c) output current,
- (d) LED bridging (e) LED aging (current compensation at the 30% end of life)







LED Driver

- Outdoor Us

LED Driver

LED Driver

LED Driver
- Intelligent Serie

LED Driver
- Intelligent Serie

LED Driver

- Programmable Serie

General Power Supplies - MF Series

LED Driver
General Series
Outdoor Use
PU Series

LED Driver
- General Series
- Outdoor Use
- MU Series

LED Driver
- General Series
- Outdoor Use

LED Driver - General Serie - Indoor Use

ED Driver Intelligent Series



LED Driver
- Programmable Series

General Power Supplies - MF Series

30W Intelligent Series - MU030A120AQI02 (DALI,1ch)

Features

- Adjustable current range from 200mA to 1200mA.
- Flicker-free dimming from 100% to 0.1%, gamma-corrected curve.
- Built-in DALI capability, 1ch
- · Compact size, high performance, high reliability
- UL/CE
- · 2-year warranty



130 × 72 × 28mm

Electrical Specifications

Input voltage range	100~277VAC		
Frequency	47~63Hz		
Input current	0.7A(MAX)		
Rated power	30W		
Power factor	0.95 at 110VAC; 0.92 at 220VAC (typical)		
Efficiency	85%(typical)		
Output voltage range	57VDC (Max)		
Output current range	200mA~1200mA (settable)		
Current accuracy	± 5%		
Protections	Over voltage, short circuit, over temperature: auto recovery		

Environmental Specifications

Operating temperature	-20℃ ~ +60℃
Storage temperature	-40℃ ~ +85℃
Maximum case temp.	85℃
Cooling method	Convection
Reference dimension (L x W x H)	130 × 72 × 28 (mm)

Safety & EMC Compliance

CUL	UL8750, UL1310, CAN/CSA-C22.2 No.223-M91
CE	EN 61347.1; EN61347-2-13
Conducted emissions	EN55015 Class B; FCC part15 ClassB;
Radiated emissions	EN55015 Class B; FCC part15 ClassB;
Harmonic current emission	IEC / EN61000-3-2 Class C
Electromagnetic immunity	IEC / EN61547

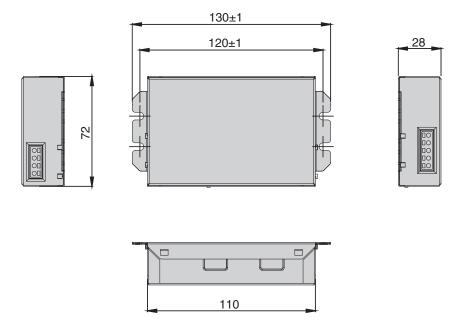
Function Description

• Adjustable current output:

The current output can programmed from 200 mA to 1200 mA.

This programming can be done at the factory or in the customers place of business.

- Resolution: 20 bit resolution Max
- Dimming: Supports a wide range of dimming from 0.1% to 100% with linear or gamma corrected dimming curve & flicker-free at all levels.
- High Efficiency: 85% (typical)
- Interface: LED Code
- Temperature Management: By connecting a 47' Ω NTC thermistor, temperature feedback is provided to insure that normal LED operating temperatures are maintained.
- Programming (internal)(optional):
- (a) temperature (see above), (b) time-of-day, (c) output current,
- (d) LED bridging (e) LED aging (current compensation at the 30% end of life)



ED Driver
General Series
Outdoor Use
PU Series

LED Driver
- General Series
- Outdoor Use
- MU Series

LED Driver
- General Series
- Outdoor Use

LED Driver - General Serie - Indoor Use

.ED Driver Intelligent Series



LED Driver
- Programmable Series

General Power Supplies - MF Series

30W Intelligent Series - MU030A120AQI32 (0-10V,1ch)

Features

- Adjustable current range from 200mA to 1200mA.
- Flicker-free dimming from 100% to 0.1%, gamma-corrected curve.
- 0-10V capability, 1ch
- · Compact size, high performance, high reliability
- UL/CE
- · 2-year warranty



130 × 72 × 28mm

Electrical Specifications

Input voltage range	100~277VAC		
Frequency	47~63Hz		
Input current	0.7A(MAX)		
Rated power	30W		
Power factor	0.95 at 110VAC; 0.92 at 220VAC (typical)		
Efficiency	85%(typical)		
Output voltage range	57VDC (Max)		
Output current range	200mA~1200mA (settable)		
Current accuracy	± 5%		
Protections	Over voltage, short circuit, over temperature: auto recovery		

Environmental Specifications

Operating temperature	-20℃ ~ +60℃
Storage temperature	-40℃ ~ +85℃
Maximum case temp.	85℃
Cooling method	Convection
Reference dimension (L x W x H)	130 × 72 × 28 (mm)

Safety & EMC Compliance

CUL	UL8750, UL1310, CAN/CSA-C22.2 No.223-M91
CE	EN 61347.1; EN61347-2-13
Conducted emissions	EN55015 Class B; FCC part15 ClassB;
Radiated emissions	EN55015 Class B; FCC part15 ClassB;
Harmonic current emission	IEC / EN61000-3-2 Class C
Electromagnetic immunity	IEC / EN61547

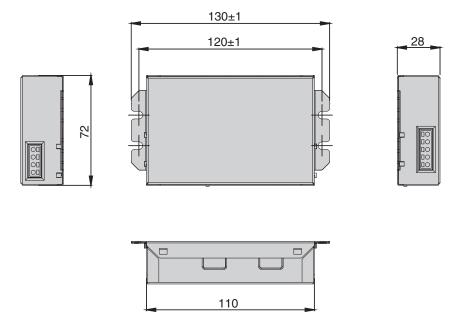
Function Description

• Adjustable current output:

The current output can programmed from 200 mA to 1200 mA.

This programming can be done at the factory or in the customers place of business.

- Resolution: 20 bit resolution Max
- Dimming: Supports a wide range of dimming from 0.1% to 100% with linear or gamma corrected dimming curve & flicker-free at all levels.
- High Efficiency: 85% (typical)
- Interface: LED Code
- Temperature Management: By connecting a 47' Ω NTC thermistor, temperature feedback is provided to insure that normal LED operating temperatures are maintained.
- Programming (internal)(optional):
- (a) temperature (see above), (b) time-of-day, (c) output current,
- (d) LED bridging (e) LED aging (current compensation at the 30% end of life)



LED Driver
- General Series
- Outdoor Use
- PU Series

LED Driver
- General Series
- Outdoor Use
- MU Series

- General Series - Outdoor Use - Other Types

LED Driver
- General Series
- Indoor Use

LED Driver
- Intelligent Series
- 50W Intelligent Series

LED Driver
- Intelligent Series

LED Driver
- Programmable Series

General Power Supplies - MF Series

MU035AxxxAQI1Series

Features

- Five sections time-shared dimming for 24hs
- Adjustable output current (AOC)
- PWM dimming
- Input voltage range 90 ~ 305 VAC
- High efficiency: 89% typical
- Active PFC: 0.98 typical
- Lightning protection
- IP67 Compliant
- Protections: OVP, OLP, SCP, OTP
- Safety compliant: Comply with UL8750, UL1310, UL1012, IEC61347-1, IEC61347-2-13
- EMI standard: Comply with FCC Part 15 Class B, EN55015 Class B



 $193\times42.5\times34.5~mm$

Electrical Specifications

Input voltage range	90~305 VAC		
Frequency	47~63 Hz		
Power Factor	0.99 at 110 VAC; 0.95 at 220 VAC (typical)		
Inrush Current	15A Max (25°C, at 220 VAC, cold start)		
Input Current	0.45A Max at 110VAC; 0.25A Max at 220VAC		
Efficiency	89% (typical) at 220 VAC maximum load		
Maximum Power	35W		
Line Regulation	± 5%		
Load Regulation	± 5%		
Leakage Current	1mA Max (at 277VAC 60Hz input)		
Protections	Over Voltage, Over Load, Short Circuit, Over Temperature		

Environmental Specifications

Operating temperature	-35°C ~ +60°C		
Storage temperature	-40°C ~ +85°C		
Operating Humidity	10% ~ 100% RH		
Storage Humidity	5% ~ 100% RH		
Cooling method	Convection		
Isolation voltage	Input/output: 3000 VAC		
MTBF	300,000 hours full load at 25°C ambient		
Life Time	50,000 hours at 50°C ambient		
Reference Dimension (L × W × H)	193 x 42.5 x 34.5 (mm)		

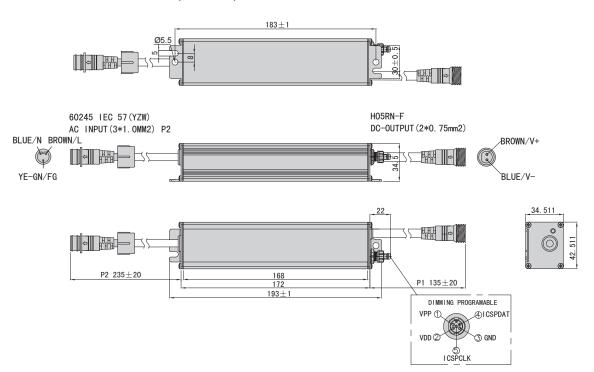
Safety & EMC Compliance

CUL	UL8750, UL935, UL1012, UL1310 Class 2, CSA-C22.2 No. 107.1, CSA-C22.2 NO. 223-M91 Class 2		
CE	EN61347-1, EN61347-2-13		
Conducted Emissions	FCC Part15 / EN55015 Class B		
Radiated Emissions	FCC Part15 / EN55015 Class B		
Harmonic Current Emissions	EN61000-3-2		
Voltage Fluctuations and Flicker	EN61000-3-3		
Electrostatic Discharge	EN61000-4-2		
RFE Field Susceptibility	EN61000-4-3		
Electrical Fast Transient	EN61000-4-4		
Surge Immunity Test	EN61000-4-5		
Conducted Radio Frequency	EN61000-4-6		
Power Frequency Magnetic Field Test	EN61000-4-8		
Voltage Dips	EN61000-4-11		
Electromagnetic Immunity	EN61547		

■ Model Specifications - constant current

Part Number Output Current	Output Current	Sutput Current Current Current Voltage Efficiency (typical)		y (typical)
	Output Voltage	110VAC	220VAC	
MU035A035AQI1	350mA	60-100VDC	89%	89%
MU035A070AQI1	700mA	30-50VDC	87%	87%

Mechanical Outline (unit: mm)



ED Driver
General Series
Outdoor Use
PU Series

LED Driver
- General Series
- Outdoor Use
- MU Series

LED Driver
- General Series
- Outdoor Use
- Other Types

LED Driver - General Serie - Indoor Use

LED Driver
- Intelligent Series
- 50W Intelligent Serie

LED Driver - Intelligent Series - 30W Intelligent Series

LED Driver
- Programmable Series

General Power Supplies - MF Series

MU050AxxxAQI1Series

Features

- Five sections time-shared dimming for 24hs
- Adjustable output current (AOC)
- PWM dimming
- Input voltage range 90 ~ 305 VAC
- High efficiency: 90% typical
- · Active PFC: 0.98 typical
- IP67 Compliant
- Protections: OVP, OLP, SCP, OTP
- Safety compliant: Comply with UL8750, UL1310, UL1012, IEC61347-1, IEC61347-2-13
- EMI standard: Comply with FCC Part 15 Class B, EN55015 Class B



193 × 42.5 × 34.5 mm

Electrical Specifications

Input voltage range	90~305 VAC		
Frequency	47~63 Hz		
Power Factor	0.99 at 110 VAC; 0.95 at 220 VAC (typical)		
Inrush Current	15A Max (25°C, at 230 VAC, cold start)		
Input Current	0.7A Max at 110VAC; 0.35A Max at 220VAC		
Efficiency	90% (typical) at 220 VAC maximum load		
Maximum Power	50W		
Line Regulation	±5%		
Load Regulation	± 5%		
Leakage Current	0.5mA Max (at 277VAC 60Hz input)		
Protections	Over Voltage, Over Load, Short Circuit, Over Temperature		

Environmental Specifications

2000		
-30°C ~ +60°C		
-40°C ~ +85°C		
10% ~ 100% RH		
5% ~ 100% RH		
Convection		
Input/output: 3000 VAC		
300,000 hours full load at 25°C ambient		
50,000 hours at 50°C ambient		
193 x 42.5 x 34.5 (mm)		

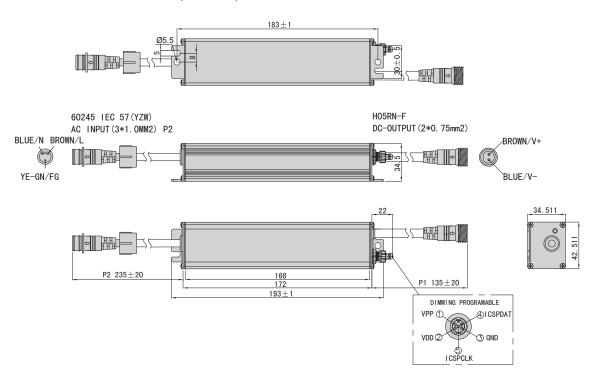
Safety & EMC Compliance

CUL	UL8750, UL935, UL1012, UL1310 Class 2, CSA-C22.2 No. 107.1, CSA-C22.2 NO. 223-M91 Class 2
CE	EN61347-1, EN61347-2-13
Conducted Emissions	FCC Part15 / EN55015 Class B
Radiated Emissions	FCC Part15 / EN55015 Class B
Harmonic Current Emissions	EN61000-3-2
Voltage Fluctuations and Flicker	EN61000-3-3
Electrostatic Discharge	EN61000-4-2
RFE Field Susceptibility	EN61000-4-3
Electrical Fast Transient	EN61000-4-4
Surge Immunity Test	EN61000-4-5
Conducted Radio Frequency	EN61000-4-6
Power Frequency Magnetic Field Test	EN61000-4-8
Voltage Dips	EN61000-4-11
Electromagnetic Immunity	EN61547

■ Model Specifications - constant current

Part Number	Output Current	Output Voltage	Efficiency (typical)	
			110VAC	220VAC
MU050A035AQI1	350mA	71-142VDC	89%	90%
MU050A070AQI1	700mA	36-72VDC	88%	89%

Mechanical Outline (unit: mm)



LED Driver
- General Series
- Outdoor Use
- PU Series

LED Driver
- General Serie
- Outdoor Use
- MU Series

LED Driver
- General Series
- Outdoor Use
- Other Types

LED Driver
- General Series
- Indoor Use

LED Driver
- Intelligent Series

LED Driver
- Intelligent Series

LED Driver
- Programmable Series

General Power Supplies - MF Series

MU060AxxxAQI1Series

Features

- Five sections time-shared dimming for 24hs
- Adjustable output current (AOC)
- PWM dimming
- Input voltage range 90 ~ 305 VAC
- High efficiency: 90% typical
- Active PFC: 0.99 typical
- Lightning protection
- IP67 Compliant
- Protections: OVP, SCP, OTP
- Safety compliant: UL8750, UL1012, CSA-C22.2 No.107.1, IEC61347-1, IEC61347-2-13



 $190\times67.5\times37~mm$

Electrical Specifications

Input voltage range	90~305 VAC			
Frequency	47~63 Hz			
Power Factor	0.99 at 110 VAC; 0.95 at 220 VAC (typical)			
Inrush Current	65A Max (25°C, at 220 VAC, cold start)			
Input Current	1.3A Max at 110VAC; 0.6A Max at 220VAC			
Efficiency	90% (typical) at 220 VAC maximum load			
Maximum Power	60W			
Line Regulation	±1%			
Load Regulation	±3%			
Leakage Current	1mA Max			
Protections	Over Voltage, Short Circuit, Over Temperature			

Environmental Specifications

Operating temperature	-35°C ~ +70°C			
Storage temperature	-40°C ~ +85°C			
Maximum case Temp.	90°C			
Humidity	5% ~ 100% RH			
Storage Humidity	10% ~ 90% RH			
Cooling method	Convection			
Isolation voltage	Input/output: 3750 VAC; Input/chasis: 1500VAC			
MTBF	300,000 hours full load at 25°C ambient			
Life Time	50,000 hours at 50°C ambient			
Reference Dimension (L \times W \times H)	190 x 67.5 x 37 (mm)			


Safety & EMC Compliance

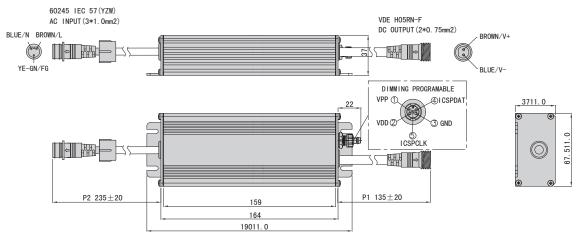
CUL	UL8750, UL1012, CSA-C22.2 No. 107.1
CE	EN61347-1, EN61347-2-13
Conducted Emissions	FCC Part15 / EN55015 Class B
Radiated Emissions	FCC Part15 / EN55015 Class B
Harmonic Current Emissions	EN61000-3-2
Voltage Fluctuations and Flicker	EN61000-3-3
Electrostatic Discharge	EN61000-4-2
RFE Field Susceptibility	EN61000-4-3
Electrical Fast Transient	EN61000-4-4
Surge Immunity Test	EN61000-4-5
Conducted Radio Frequency	EN61000-4-6
Power Frequency Magnetic Field Test	EN61000-4-8
Voltage Dips	EN61000-4-11
Electromagnetic Immunity	EN61547

■ Model Specifications - constant current

Part Number	Output Current	Output Voltage	Current Accuracy	Efficiency (typical)	
				110VAC	220VAC
MU060A035AQI1	350mA	103-171VDC	± 3%	88%	90%
MU060A070AQI1	700mA	52-86VDC	± 3%	88%	90%

Mechanical Outline (unit: mm)





General Power Supplies - MF Series

ED Driver
General Series
Outdoor Use
PU Series

LED Driver
- General Series
- Outdoor Use
- MIL Series

LED Driver
- General Series
- Outdoor Use
- Other Types

LED Driver - General Serie - Indoor Use

LED Driver
- Intelligent Serie:
- 50W Intelligent Serie

LED Driver
- Intelligent Series

LED Driver
- Programmable Series

General Power Supplies - MF Series

MU075AxxxAQI1Series

Features

- Five sections time-shared dimming for 24hs
- Adjustable output current (AOC)
- PWM dimming
- Input voltage range 90 ~ 305 VAC
- High efficiency: 90% typical
- Active PFC: 0.99 typical
- Lightning protection
- IP67 Compliant
- Protections: OVP, SCP, OTP
- Safety compliant: UL8750, UL1012, CSA-C22.2 No.107.1, IEC61347-1, IEC61347-2-13



 $190\times67.5\times37~mm$

Electrical Specifications

Input voltage range	90~305 VAC			
Frequency	47~63 Hz			
Power Factor	0.99 at 110 VAC; 0.95 at 220 VAC (typical)			
Inrush Current	65A Max (25°C, at 220 VAC, cold start)			
Input Current	1.3A Max at 110VAC; 0.6A Max at 220VAC			
Efficiency	90% (typical) at 220 VAC maximum load			
Maximum Power	60W			
Line Regulation	±1%			
Load Regulation	± 3%			
Leakage Current	1mA Max			
Protections	Over Voltage, Short Circuit, Over Temperature			

Environmental Specifications

Operating temperature	-35°C ~ +70°C			
Storage temperature	-40°C ~ +85°C			
Maximum case Temp.	90°C			
Humidity	5% ~ 100% RH			
Cooling method	Convection			
Isolation voltage	Input/output: 3750 VAC; Input/chasis: 1500 VAC			
MTBF	300,000 hours full load at 25°C ambient			
Life Time	50,000 hours at 50°C ambient			
Reference Dimension (L × W × H)	190 x 67.5 x 37 (mm)			

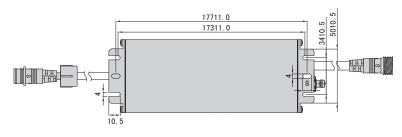
Safety & EMC Compliance

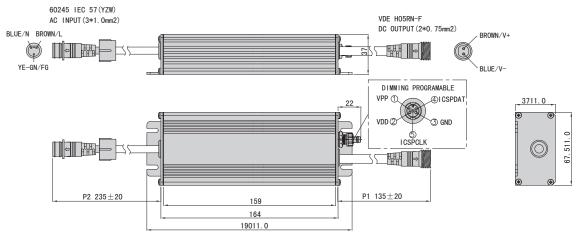
CUL	UL8750, UL1012, CSA-C22.2 No. 107.1
CE	EN61347-1, EN61347-2-13
Conducted Emissions	FCC Part15 / EN55015 Class B
Radiated Emissions	FCC Part15 / EN55015 Class B
Harmonic Current Emissions	EN61000-3-2
Voltage Fluctuations and Flicker	EN61000-3-3
Electrostatic Discharge	EN61000-4-2
RFE Field Susceptibility	EN61000-4-3
Electrical Fast Transient	EN61000-4-4
Surge Immunity Test	EN61000-4-5
Conducted Radio Frequency	EN61000-4-6
Power Frequency Magnetic Field Test	EN61000-4-8
Voltage Dips	EN61000-4-11
Electromagnetic Immunity	EN61547

■ Model Specifications - constant current

Part Number	Output Current	Output Voltage	Current Accuracy	Efficiency (typical)	
				110VAC	220VAC
MU075A035AQI1	350mA	128-214VDC	± 3%	88%	90%
MU075A070AQI1	700mA	64-107VDC	± 3%	88%	90%

Mechanical Outline (unit: mm)





General Power Supplies - MF Series

LED Driver
- General Series
- Outdoor Use

LED Driver
- General Series
- Outdoor Use
- MU Series

LED Driver
- General Series
- Outdoor Use
- Other Types

LED Driver
- General Series
- Indoor Use

LED Driver
- Intelligent Series

LED Driver
- Intelligent Series

LED Driver
- Programmable Series

General Power Supplies - MF Series

MU100AxxxAQI1Series

Features

- Five sections time-shared dimming for 24hs
- Adjustable output current (AOC)
- PWM dimming
- Input voltage range 90 ~ 305 VAC
- High efficiency: 91% typical
- Active PFC: 0.99 typical
- Lightning protection
- IP67 Compliant
- Protections: OVP, SCP, OTP
- Safety compliant: UL8750, UL1012, CSA-C22.2 No.107.1, IEC61347-1, IEC61347-2-13



221 × 67.5 × 37 mm

Electrical Specifications

Input voltage range	90~305 VAC		
Frequency	47~63 Hz		
Power Factor	0.99 at 110 VAC; 0.98 at 220 VAC (typical)		
Inrush Current	65A Max (25°C, at 220 VAC, cold start)		
Input Current	1.3A Max at 110VAC; 0.6A Max at 220VAC		
Efficiency	91% (typical) at 220 VAC maximum load		
Maximum Power	100W		
Line Regulation	±1%		
Load Regulation	± 3%		
Leakage Current	1mA Max		
Protections	Over Voltage, Short Circuit, Over Temperature		

Environmental Specifications

Operating temperature	-35°C ~ +70°C	
Storage temperature	-40°C ~ +85°C	
Maximum case Temp.	90°C	
Humidity	5% ~ 100% RH	
Cooling method	Convection	
Isolation voltage	Input/output: 3750 VAC; Input/chasis: 1500 VAC	
MTBF	300,000 hours full load at 25°C ambient	
Life Time	50,000 hours at 50°C ambient	
Reference Dimension (L × W × H)	221 x 67.5 x 37 (mm)	


Safety & EMC Compliance

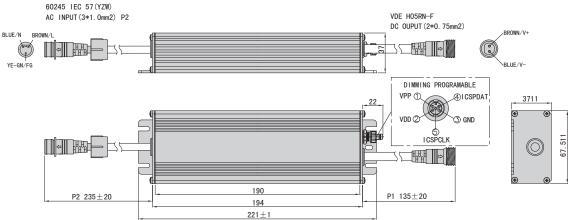
0.00	LUI 0770 LUI 4040 004 000 014 407 4
CUL	UL8750, UL1012, CSA-C22.2 No. 107.1
CE	EN61347-1, EN61347-2-13
Conducted Emissions	FCC Part15 / EN55015 Class B
Radiated Emissions	FCC Part15 / EN55015 Class B
Harmonic Current Emissions	EN61000-3-2
Voltage Fluctuations and Flicker	EN61000-3-3
Electrostatic Discharge	EN61000-4-2
RFE Field Susceptibility	EN61000-4-3
Electrical Fast Transient	EN61000-4-4
Surge Immunity Test	EN61000-4-5
Conducted Radio Frequency	EN61000-4-6
Power Frequency Magnetic Field Test	EN61000-4-8
Voltage Dips	EN61000-4-11
Electromagnetic Immunity	EN61547

■ Model Specifications - constant current

Part Number	Output Current	Output Voltage	Current Accuracy	Efficiency (typical)	
				110VAC	220VAC
MU100A035AQI1	350mA	172-286VDC	± 3%	89%	91%
MU100A070AQI1	700mA	86-143VDC	± 3%	89%	91%

Mechanical Outline (unit: mm)





LED Driver
- General Series
- Outdoor Use

LED Driver
- General Series
- Outdoor Use
- MU Series

LED Driver
- General Series
- Outdoor Use
- Other Types

LED Driver
- General Serie
- Indoor Use

LED Driver
- Intelligent Series
- 50W Intelligent Series

LED Driver
- Intelligent Series

LED Driver
- Programmable Series

General Power Supplies - MF Series

MU150AxxxAQI1Series

Features

- Five sections time-shared dimming for 24hs
- Adjustable output current (AOC)
- PWM dimming
- Input voltage range 90 ~ 305 VAC
- High efficiency: 90% typical
- Active PFC: 0.99 typical
- Lightning protection
- IP67 Compliant
- Protections: OVP, SCP, OTP
- Safety compliant: UL8750, UL1012, CSA-C22.2 No.107.1, IEC61347-1, IEC61347-2-13



213 × 86 × 43 mm

Electrical Specifications

Input voltage range	90~305 VAC		
Frequency	47~63 Hz		
Power Factor	0.99 at 110 VAC; 0.95 at 220 VAC (typical)		
Inrush Current	65A Max (25°C, at 220 VAC, cold start)		
Input Current	1.3A Max at 110VAC; 0.6A Max at 220VAC		
Efficiency	92% (typical) at 220 VAC maximum load		
Maximum Power	100W		
Line Regulation	±1%		
Load Regulation	± 3%		
Leakage Current	1mA Max		
Protections	Over Voltage, Short Circuit, Over Temperature		

Environmental Specifications

Operating temperature	-35°C ~ +70°C	
Storage temperature	-40°C ~ +85°C	
Maximum case Temp.	90°C	
Humidity	5% ~ 100% RH	
Cooling method	Convection	
Isolation voltage	Input/output: 3750 VAC; Input/chasis: 1500 VAC	
MTBF	300,000 hours full load at 25°C ambient	
Life Time	50,000 hours at 50°C ambient	
Reference Dimension (L \times W \times H)	213 x 86 x 43 (mm)	

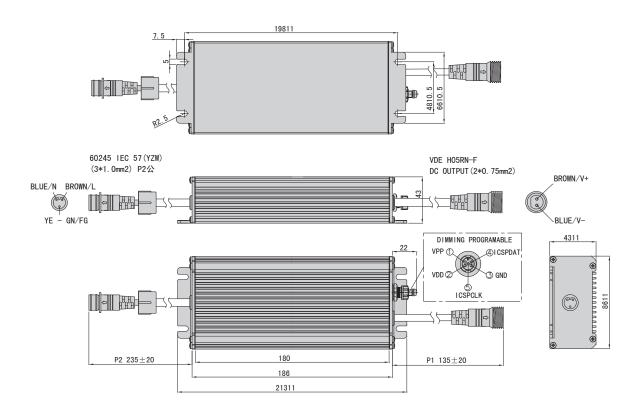
Safety & EMC Compliance

CUL	UL8750, UL1012, CSA-C22.2 No. 107.1
CE	EN61347-1, EN61347-2-13
Conducted Emissions	FCC Part15 / EN55015 Class B
Radiated Emissions	FCC Part15 / EN55015 Class B
Harmonic Current Emissions	EN61000-3-2
Voltage Fluctuations and Flicker	EN61000-3-3
Electrostatic Discharge	EN61000-4-2
RFE Field Susceptibility	EN61000-4-3
Electrical Fast Transient	EN61000-4-4
Surge Immunity Test	EN61000-4-5
Conducted Radio Frequency	EN61000-4-6
Power Frequency Magnetic Field Test	EN61000-4-8
Voltage Dips	EN61000-4-11
Electromagnetic Immunity	EN61547

■ Model Specifications - constant current

Part Number	Output Current	Output Voltage	Current Accuracy	Efficiency (typical)	
				110VAC	220VAC
MU150A035AQI1	350mA	256-428VDC	± 3%	90%	92%
MU150A070AQI1	700mA	128-214VDC	± 3%	90%	92%

Mechanical Outline (unit: mm)



LED Driver
- General Series
- Outdoor Use

LED Driver
- General Series
- Outdoor Use
- MU Series

LED Driver
- General Series
- Outdoor Use
- Other Types

LED Driver
- General Series
- Indoor Use

LED Driver
- Intelligent Series
- 50W Intelligent Series

LED Driver
- Intelligent Series

LED Driver
- Programmable Series

General
Power Supplies
- MF Series

MU200AxxxAQI1Series

Features

- Five sections time-shared dimming for 24hs
- Adjustable output current (AOC)
- PWM dimming
- Input voltage range 90 ~ 305 VAC
- High efficiency: 92% typical
- Active PFC: 0.99 typical
- Lightning protection
- IP67 Compliant
- Protections: OVP, SCP, OTP
- Safety compliant: UL8750, UL1012, CSA-C22.2 No.107.1, IEC61347-1, IEC61347-2-13



223 × 95 × 46 mm

Electrical Specifications

Input voltage range	90~305 VAC			
Frequency	47~63 Hz			
Power Factor	0.99 at 110 VAC; 0.95 at 220 VAC (typical)			
Inrush Current	65A Max (25°C, at 220 VAC, cold start)			
Input Current	1.3A Max at 110VAC; 0.6A Max at 220VAC			
Efficiency	92% (typical) at 220 VAC maximum load			
Maximum Power	200W			
Line Regulation	±1%			
Load Regulation	± 3%			
Leakage Current	1mA Max			
Protections	Over Voltage, Short Circuit, Over Temperature			

Environmental Specifications

Operating temperature	-35°C ~ +70°C		
Storage temperature	-40°C ~ +85°C		
Maximum case Temp.	90°C		
Humidity	5% ~ 100% RH		
Cooling method	Convection		
Isolation voltage	Input/output: 3750 VAC; Input/chasis: 1500 VAC		
MTBF	300,000 hours full load at 25°C ambient		
Life Time	50,000 hours at 50°C ambient		
Reference Dimension (L × W × H)	223 x 95 x 46 (mm)		

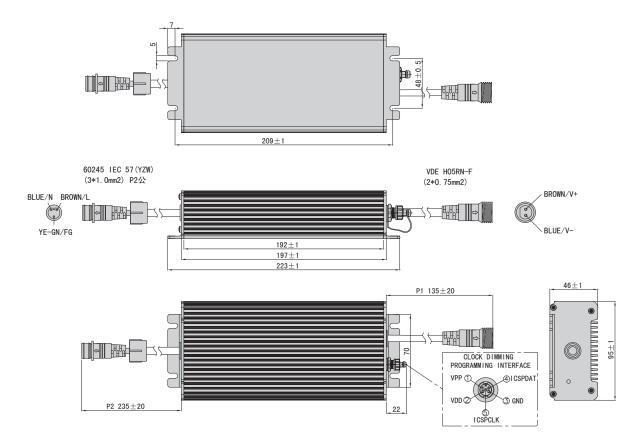
Safety & EMC Compliance

-	
CUL	UL8750, UL1012, CSA-C22.2 No. 107.1
CE	EN61347-1, EN61347-2-13
Conducted Emissions	FCC Part15 / EN55015 Class B
Radiated Emissions	FCC Part15 / EN55015 Class B
Harmonic Current Emissions	EN61000-3-2
Voltage Fluctuations and Flicker	EN61000-3-3
Electrostatic Discharge	EN61000-4-2
RFE Field Susceptibility	EN61000-4-3
Electrical Fast Transient	EN61000-4-4
Surge Immunity Test	EN61000-4-5
Conducted Radio Frequency	EN61000-4-6
Power Frequency Magnetic Field Test	EN61000-4-8
Voltage Dips	EN61000-4-11
Electromagnetic Immunity	EN61547

■ Model Specifications - constant current

Part Number	Output Current	Output Voltage	Current Accuracy	Efficiency (typical)	
				110VAC	220VAC
MU200.	350mA	343-571VDC	± 3%	88%	90%
MU200A070AQI1	700mA	172-286VDC	± 3%	88%	90%

Mechanical Outline (unit: mm)



LED Driver
- General Series
- Outdoor Use
- PU Series

LED Driver
- General Serie
- Outdoor Use
- MU Series

LED Driver
- General Series
- Outdoor Use
- Other Types

LED Driver
- General Series
- Indoor Use

LED Driver
- Intelligent Serie:
- 50W Intelligent Serie

LED Driver
- Intelligent Series
- 30W Intelligent Series

LED Driver
- Programmable Series

General Power Supplies - MF Series

MF50N Series

Features

- Universal AC input / full range: 90-264VAC or 125-370VDC
- · Safety: CE / UL
- EMI: compliance to FCC-B, EN55011 / EN55022-B, CISPR22-B
- EMS: compliance to EN61000-4-2, 3, 4, 5, 6, 8, 11
- Protections: SCP, OCP, OVP
- LED indicator for power on
- Terminal block: vertical terminal / horizontal terminal / connector modes available (horizontal terminal is standard)
- 100% full load burn-in test
- Compact size, high performance, high reliability
- RoHS compliant
- 2-year warranty



single output $99.5 \times 97 \times 36$ mm

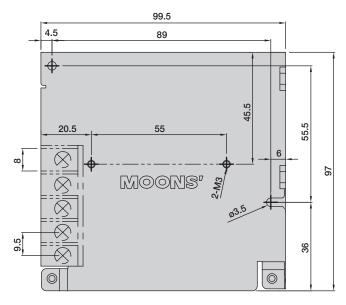
General Specifications

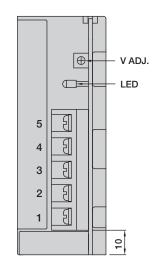
	MF50N 3AG	MF50N 5AG	MF50N 7AG	MF50N 12AG	MF50N 15AG	MF50N 24AG	MF50N 27AG	MF50N 36AG	MF50N 48AG
Rated output voltage	3.3V	5V	7.5V	12V	15V	24V	27V	36V	48V
Output current range	0~10A	0~10A	0~6.7A	0~4.2A	0~3.4A	0~2.1A	0~1.9A	0~1.4A	0~1.1A
Rated output power	33W	50W	50.2W	50.4W	51W	50.4W	51.3W	50.4W	52.8W
Output voltage Adj. range	3.3~3.8V	4.75~5.5V	6.75~8.25V	11.0~13.2V	13.5~16.5V	21.6~26.4V	24.3~29.0V	32.4~39.6V	43.2~52.8V
Ripple & noise (p-p) *1, *2	501	mV	80mV	100	mV		150)mV	
Line regulation *2					± 0.3%				
Load regulation *2	±1.	.0%				± 0.3%			
Output voltage tolerance *2					±1%				
Hold time (typical) *1					16ms / 50ms				
Input voltage Range			!	90 ~ 264VAC (47 ~ 63Hz) or	125 ~ 370VDC)		
Input AC current (typical) *1					1.3A / 0.8A				
Inrush current (typical) *1		18A / 36A (cold start)							
Efficiency (typical) *1	74% / 75%	78% / 79%	80% / 82%	81% / 83%	83% / 84%	85% / 86%	84% / 85%	85% / 86%	85% / 86%
Leakage current (typical) *1				0.5mA	0.75mA (MA)	(1.0mA)			
Over current protection *3	105% ~ 150%								
Over voltage protection *3	4.0~4.8V	5.7~7.5V	8.5~11.0V	14.0~17.0V	17.2~20.3V	27.6~32.4V	29.0~35.0V	41.4~48.6V	55.2~62.5V
Hold time (typical) *1				< 0.	03% /℃ (0~5)℃)			
Operating temperature			- 20	°C ~ + 70 °C	(Refer to outp	ut derating cu	rve)		
Operating humidity				20 ~ 90 %	%RH (Non-cor	ndensing)			
Storage temperature					- 30℃ ~ +85℃	•			
Storage humidity				10 ~ 95%	6RH (Non-cor	densing)			
Cooling method				Cooling	by free air co	nvection			
Withstand voltage	In	out / output: 3	3.0kVAC (20m/	A); input - FG:	2.0kVAC (20n	nA); output - l	FG: 500VAC (5	50mA), 1 minu	ıte
Isolation resistance		>100MΩ output - FG:500VDC Ta=25°C and 70%RH							
Vibration	10-55Hz, 10min. 1 cycle, 2G constant; X, Y, Z axes, 1 hour each								
Safety	Compliance to UL60950-1, CSA60950-1, EN60950-1, GB4943								
Emi conduction & radiation *4		Compliance to FCC- B, EN55011 / EN55022-B, VCCI-B							
Ems immunity *4		Compliance to EN61000-4-2, 3, 4, 5, 6, 8, 11							
Weight (typical)		400g							
Reference Dimension (L x W x H)				99	.5 × 97 × 36 (m	ım)			

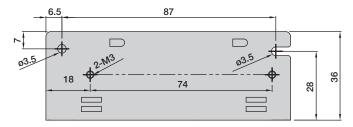
Note:

- *1 All parameters not specially mentioned are measured at 115 / 230VAC input, rated load and 25 ℃ of ambient temperature.
- *2 Ripple & noise are measured at 20MHz of bandwidth by using a 12" twisted pair-wire terminated with a 0.1uf & 47uf parallel capacitor.
- *3 Protection type: Hiccup mode, recovers automatically after fault condition is removed.
- *4 The power supply is considered as a component to be installed into a final equipment which should be re-confirmed to meets EMC directives.

Model Number: MF50N24AG-H



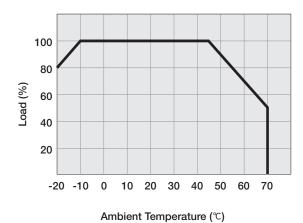


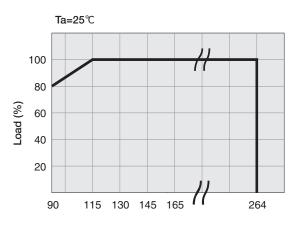


• Pin Configuration

Pin No.	Output
1	Input / L
2	Input / N
3	FG ≟
4	Output -V
5	Output +V

Derating Curve





Input Voltage Range (VAC)

LED Driver - General Serie - Outdoor Use - Other Types

LED Driver
- General Serie
- Indoor Use

LED Driver
Intelligent Seri
50W Intelligent Se

LED Driver - Intelligent Serie - 30W Intelligent Seri

LED Driver
- Programmable Seri

LED Driver
- General Series
- Outdoor Use

LED Driver
- General Series
- Outdoor Use
- MU Series

LED Driver
- General Series
- Outdoor Use
- Other Types

LED Driver
- General Series
- Indoor Use

ED Driver Intelligent Series 50W Intelligent Serie

LED Driver
Intelligent Series
30W Intelligent Series

LED Driver
- Programmable Series
- Clock Control Series

General Power Supplies - MF Series

MF100A Series

Features

- Universal AC input / full range: 84-264VAC or 120-370VDC
- Active PFC filter build-in, PF>0.95, compliance to EN61000-3-2
- Safety: UL / TUV / CB / CE
- Protections: SCP, OCP, OVP
- LED indicator for power on
- Terminal block: vertical terminal / horizontal terminal / connector modes available (vertical terminal is standard)
- Remote ON / OFF control (optional)
- 100% full load burn-in test
- · Compact size, high performance, high reliability
- RoHS compliant
- · 2-year warranty



single output 170 × 99 × 44mm

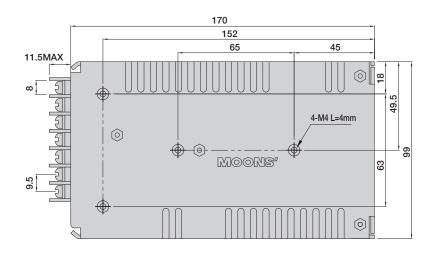
General Specifications

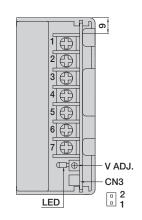
	MF100A 3AG								
Rated output voltage	3.3 V	5 V	7.5 V	12 V	15 V	24 V	27 V	36 V	48 V
Output current range	0~20 A	0~20 A	0~13.4 A	0~8.5 A	0~6.7 A	0~4.3 A	0~3.8 A	0~2.9 A	0~2.1 A
Rated output power	66 W	100 W	100 W	102 W	100 W	103 W	102 W	104 W	101 W
Output voltage Adj. range *1	2.97~3.63 V	4.5~5.5 V	6.75~8.25 V	10.8~13.2 V	13.5~16.5 V	21.6~26.4 V	24.3~29.7 V	32.4~39.6 V	43.2~52.8 V
Ripple & noise (p-p) *1, *2	100 mV	100 mV	100 mV	100 mV	100 mV	150 mV	170 mV	190 mV	240 mV
Line regulation *2	20 mV	20 mV	30 mV	48 mV	60 mV	96 mV	112 mV	120 mV	150 mV
Load regulation *2	40 mV	40 mV	60 mV	96 mV	120 mV	120 mV	120 mV	120 mV	120 mV
Output voltage tolerance *2					±1 %				
Hold-up time (typical)*1					16ms / 20ms				
Input voltage range				85 ~ 264 VAC	(47-63Hz) or 1	20 ~ 370 VDC	;		
Input current (typical) *1	0.9A / 0.5A				1.2A	/ 0.6A			
Inrush current (typical) *1				20/	A /40A (cold st	art)			
Power factor (typical)	0.98 / 0.93								
Efficiency (typical) *1	70% / 71%	75% / 77%	78% / 81%	79% / 82%	80% / 83%	81% / 84%	81% / 84%	81%/84%	81% / 84%
Leakage current (typical) *1				0.25mA	/ 0.5mA (MAX	0.75mA)			
Over current protection *3		105% - 150%							
Over voltage protection *4	3.79~4.95 V	5.75~6.95 V	8.62~10.13 V	13.8~16.2 V	17.2~20.3 V	27.6~32.4 V	31.2~36.8 V	41.4~48.6 V	55.2~64.8 V
Temperature coefficient					< 0.02% /℃				
Operating temperature			-:	20 ~ + 70°C (R	efer to output	derating curv	re)		
Operating humidity				20 ~ 90 %	%RH (Non-cor	ndensing)			
Storage temperature					- 30 ~ +85℃				
Storage humidity				10 ~ 95%	6RH (Non-con	densing)			
Cooling method			Cool	ing by free air	convection /	external collin	g fan		
Withstand voltage	Inp	Input / output: 3.0kVAC (20mA); input - FG: 2.0kVAC (20mA); output - FG: 500VAC (20mA), 1 minute							
Isolation resistance		>100MΩ output - FG:500VDC Ta=25°C and 70%RH							
Vibration		10 - 55Hz, 10min. 1 cycle, 2G constant; X, Y, Z axes 1 hour each							
Safety standards	UL60950-1, CSA60950-1, EN60950-1, GB4943								
EMI conduction & radiation*5		Compliance to FCC-Class B, EN55011/EN55022-B, CISPR22 Class B							
EMS immunity *5		Compliance to EN61000-4-2, 3, 4, 5, 6, 8, 11							
Optional function		Remote ON/OFF control							
Weight (typical)					550 g				
Reference Dimension (L × W × H)				17	$0 \times 99 \times 44$ (m	m)			

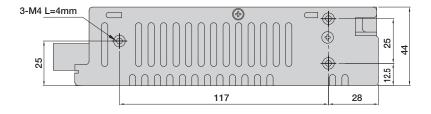
Note:

- *1 All parameters not specially mentioned are measured at 115 / 230VAC input, rated load and 25℃ of ambient temperature.
- *2 Ripple & noise are measured at 20MHz of bandwidth by using a 12" twisted pair-wire terminated with a 0.1uf & 47uf parallel capacitor.
- *3 OCP type: constant current limiting, recovers automatically after fault condition is removed (hiccup mode customizable)
- *4 OVP type: shutdown output voltage, re-power on to recover.
- *5 The power supply is considered as a component to be installed into a final equipment which should be re-confirmed to meets EMC directives.

Model Number: MF100A24AG-V







• Pin Configuration

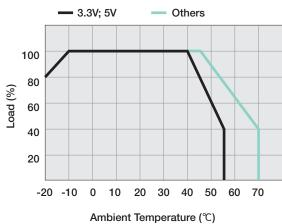
Pin No.	Output		
1	AC/L		
2	AC/ N		
3	FG ≟		
4,5	DC output - V		
6,7	DC output +V		

• CN3: JST S2B-XH or Equivalence(Optional)

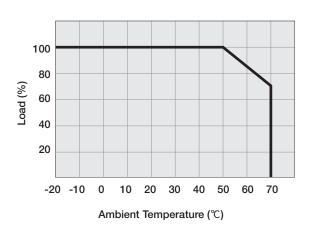
Pin No.	Output	Matching Conn.	Maching Pin.	
1	RC+	JST XHP	JST SXH-001T-P0.6	
2	RC-	or equivalent	or equivalent	

Derating Curve





• Force-air Cooling (at 18 CFM or 1.2 m/s)



Numberi

LED Driver
- General Ser
- Outdoor Use
- PU Series

LED Driver - General Serie - Outdoor Use - MU Series

LED Driver - General Serie - Outdoor Use - Other Types

LED Driver - General Serie - Indoor Use

> ED Driver Intelligent Serie 50W Intelligent Seri

LED Driver - Intelligent Seri - 30W Intelligent Ser

LED Driver
- Programmable Ser
- Clock Control Serie

- LED Driver
 General Series
 Outdoor Use
 PU Series
- LED Driver
 General Series
 Outdoor Use
- LED Driver
 General Series
 Outdoor Use
 Other Types
- LED Driver
 General Serie
 Indoor Use

- LED Driver
 Intelligent Serie
- LED Driver
 Intelligent Series
 30W Intelligent Series
- LED Driver
 Programmable Series
 Clock Control Series

General
Power Supplies
- MF Series

MF150A Series

Features

- Universal AC input / full range: 85-264VAC or 120-370VDC
- Active PFC filter build-in, PF>0.95, compliance to EN61000-3-2
- Safety: UL / TUV / CB / CE
- Protections: SCP, OCP, OVP, OTP
- LED indicator for power on
- Terminal block: vertical terminal / horizontal terminal / connector modes available (vertical terminal is standard)
- Peak current for motor applications: models 24V, 27V, 36V, 48V (optional)
- Remote ON / OFF control (optional)
- 100% full load burn-in test
- · Compact size, high performance, high reliability
- RoHS compliant
- 2-year warranty



single output $170 \times 99 \times 50$ mm

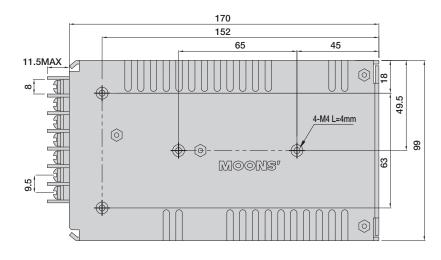
General Specifications

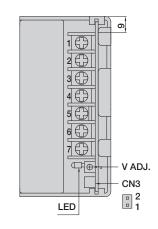
	MF150A 3AG	MF150A 5AG	MF150A 7AG	MF150A 12AG	MF150A 15AG	MF150A 24AG	MF150A 27AG	MF150A 36AG	MF150A 48AG
Rated output voltage	3.3V	5V	7.5V	12V	15V	24V	27V	36V	48V
Output current range	0~24A	0~24A	0~16A	0~12.5A	0~10A	0~6.3A	0~5.6A	0~4.2A	0~3.2A
Peak output current (optional)	-	-	-	-	-	9.5A	8.1A	6.3A	4.8A
Rated output power	79W	120W	120W	150W	150W	151W	151W	151W	154W
Output voltage Adj. range *1	2.97~3.63V	4.5~5.5V	6.75~8.25V	10.8~13.2V	13.5~16.5V	21.6~26.4V	24.3~29.7V	32.4~39.6V	43.2~52.8V
Ripple & noise (p-p) *1, *2	100mV	100mV	100mV	100mV	100mV	150mV	170mV	190mV	240mV
Line regulation *2	20mV	20mV	30mV	48mV	60mV	96mV	112mV	120mV	150mV
Load regulation *2	40mV	40mV	60mV	96mV	120mV	120mV	120mV	120mV	120mV
Output Voltage Tolerance *2		±1 %							
Hold-up time (typical) *1					16ms / 20ms				
Input voltage range				85 ~ 264VAC	(47-63Hz) or 1	20 ~ 370VDC			
Input current (typical) *1	1.3A /0.7A				1.8A	/ 0.9A			
Inrush current (typical)		20A / 40A (cold start)							
Power factor (typical)	0.98 /0.93	0.98 /0.93 0.99 / 0.95							
Efficiency (typical) *1	71% / 73%	76% / 79%	79% / 81%	81% / 84%	81% / 84%	81% / 84%	81% / 84%	82% / 85%	83% / 86%
Leakage current (typical) *1				0.25mA	0.5mA (MAX	0.75mA)			
Over current protection *3					105% - 150%				
Over voltage protection *4	3.79~4.95V	5.75~6.95V	8.62~10.13V	13.8~16.2V	17.2~20.3V	27.6~32.4V	31.2~36.8V	41.4~48.6V	55.2~64.8V
Temperature coefficient					< 0.02% /℃				
Operating temperature			-:	20 ~ + 70°C (R	efer to output	derating curv	re)		
Operating humidity				20 ~ 90 %	6RH (Non-cor	ndensing)			
Storage temperature					- 30 ~ +85℃				
Storage humidity				10 ~ 95%	RH (Non-con	densing)			
Cooling method			Cool	ing by free air	convection /	external collin	g fan		
Withstand voltage	Inp	Input / output: 3.0kVAC (20mA); input - FG: 2.0kVAC (20mA); output - FG: 500VAC (20mA), 1 minute							
Isolation resistance		>100 MΩ output - FG: 500VDC Ta=25°C and 70%RH							
Vibration		10 - 55Hz, 10min. 1 cycle, 2G constant, X, Y, Z axes 1 hour each							
Safety standards		UL60950-1, CSA60950-1, EN60950-1, GB4943							
EMI conduction & radiation*5		Compliance to FCC-Class B, EN55011/EN55022-B, CISPR22 Class B							
EMS immunity *5		Compliance to EN61000-4-2, 3, 4, 5, 6, 8, 11							
Optional function		Re	mote ON/OFF	control, peak	current outpu	ıt, over-tempe	rature protect	tion	
Weight (typical)					620g				
Reference Dimension (L x W x H)				17	0 × 99 × 50 (m	m)			

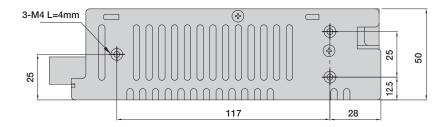
Note

- *1 All parameters not specially mentioned are measured at 115 / 230VAC input, rated load and 25℃ of ambient temperature.
- *2 Ripple & noise are measured at 20MHz of bandwidth by using a 12" twisted pair-wire terminated with a 0.1uf & 47uf parallel capacitor.
- *3 OCP type: constant current limiting, recovers automatically after fault condition is removed (hiccup mode customizable)
- *4 OVP type: shutdown output voltage, re-power on to recover.
- *5 The power supply is considered as a component to be installed into a final equipment which should be re-confirmed to meets EMC directives.

Model Number: MF150A24AG-V







• Pin Configuration

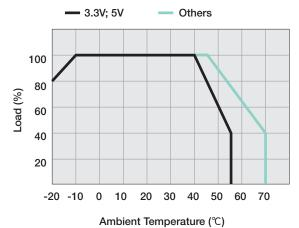
Pin no.	Output	
1	AC input / L	
2	AC input / N	
3	FG ≟	
4,5	DC output -V	
6,7	DC output +V	

CN3: JST S2B-XH or Equivalent (optional)

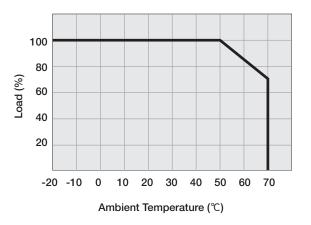
Pin No.	Assignment	Output	Maching Pin.
1	RC+	JST XHP	JST SXH-001T-P0.6
2	RC-	or equivalent	or equivalent

Derating Curve





• Force-air Cooling (at 18 CFM or 1.2 m/s)



LED Driver - General Seri - Outdoor Use - MU Series

LED Driver - General Serie - Outdoor Use - Other Types

LED Driver - General Serie - Indoor Use

> ED Driver ntelligent Serie

LED Driver - Intelligent Seri - 30W Intelligent Ser

LED Driver
- Programmable Ser
- Clock Control Serie

- LED Driver

 General Series

 Outdoor Use

 PU Series
- LED Driver
 General Series
 Outdoor Use
- LED Driver
 General Series
 Outdoor Use
 Other Types
- LED Driver
 General Series
 Indoor Use

- LED Driver
 Intelligent Serie
- LED Driver
 Intelligent Series
- LED Driver
 Programmable Serie
 Clock Control Series

General
Power Supplies
- MF Series

MF320A Series

Features

- Universal AC input / full range: 85-264VAC or 120-370VDC
- Active PFC filter build-in, PF>0.95, compliance to EN61000-3-2
- Safety: UL / TUV / CB / CE
- Protections: SCP, OCP, OVP, OTP
- · LED indicator for power on
- Terminal block: vertical terminal / horizontal terminal / connector modes available (vertical terminal is standard)
- Peak current for motor applications: models 24V, 27V, 30V, 36V, 48V (optional)
- Remote ON / OFF control (optional)
- 100% full load burn-in test
- · Compact size, high performance, high reliability
- RoHS compliant
- 2-year warranty



single output 199 × 99 × 52mm

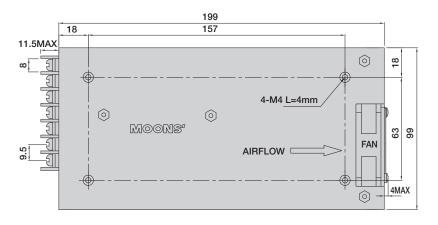
General Specifications

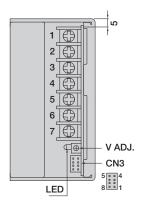
	MF320A 5AG	MF320A 7AG	MF320A 12AG	MF320A 15AG	MF320A 24AG	MF320A 27AG	MF320A 30AG	MF320A 36AG	MF320A 48AG
Rated output voltage	5V	7.5V	12V	15V	24V	27V	30V	36V	48V
Output current range	0~50A	0~40A	0~26A	0~21A	0~13A	0~12A	0~10.8A	0~9A	0~6.7A
Peak output current (optional)	-	-	-	-	17.3A	17A	13A	11.5A	8.7A
Rated output power	250W	300W	312W	315W	312W	324W	324W	324W	321W
Output voltage Adj. range *1	3.0~5.5V	6.75~8.25V	10.8~13.2V	13.5~16.5V	21.6~26.4V	24.3~29.7V	27.0~33.0V	30.0~40.0V	43.2~52.8V
Ripple & noise (p-p) *1, *2	100mV	100mV	100mV	120mV	150mV	150mV	200mV	200mV	240mV
Line regulation*2	20mV	30mV	48mV	48mV	48mV	54mV	60mV	72mV	96mV
Load regulation*2	40mV	60mV	96mV	120mV	120mV	150mV	180mV	180mV	240mV
Output voltage tolerance *2					±1%				
Hold-up time (typical) *1					16ms / 20ms				
Input voltage range				85 ~ 264VAC	(47-63Hz) or 1	20 ~ 370VDC			
Input current (typical) *1	3.2A / 1.6A				3.6A	/ 1.8A			
Inrush current (typical) *1				20 <i>A</i>	/ 40A (cold s	tart)			
Power factor (typical) *1		0.99 / 0.95							
Efficiency (typical) *1	74% / 78%	79% / 83%		82% / 86%			83%	/ 87%	
Leakage current (typical) *1		0.25mA / 0.5mA (MAX 0.75)							
Over current protection *3					105% - 150%	ı			
Over voltage protection *4	5.75~6.95V	8.62~10.13	13.8~16.2V	17.2~20.3V	27.6~32.4V	31.1~36.5V	34.5~40.5V	41.4~48.6V	55.2~64.8V
Over temp. Protection *4			90°	C ± 5 (Detect	on heatsink of	power transi	stor)		
Temperature coefficient				< 0	.02% /℃ (0-50)℃)			
Operating temperature			- :	20 ~ + 70°C (R	efer to output	derating cun	re)		
Operating humidity				20 ~ 90%	6RH (Non-cor	ndensing)			
Storage temperature					- 30 ~ +85℃				
Storage humidity				10 ~ 95%	6RH (Non-cor	idensing)			
Cooling method		built-in DC fan							
Withstand voltage	ln	Input / output: 3.0kVAC (10mA); input - FG: 2.0kVAC (10mA); output - FG: 500VAC (10mA), 1 minute							
Isolation resistance		>100MΩ output - FG:500VDC Ta=25°C and 70%RH							
Vibration		10 - 55Hz, 10min. 1 cycle, 2G constant, X, Y, Z axes 1 hour each							
Safety standards		UL60950-1, CSA60950-1, EN60950-1, GB4943							
EMI conduction & radiation*5			Compliance to	o FCC-Class E	B, EN55011/E	N55022-B, CIS	SPR22 Class E	3	
EMS immunity *5		Compliance to EN61000-4-2, 3, 4, 5, 6, 8, 11							
Optional function		Remote ON/OFF control, line drop compensation, peak current output, output failure alarm							
Weight (typical)					900g				
Reference Dimension (L x W x H)				19	99 × 99 × 52 (m	nm)			

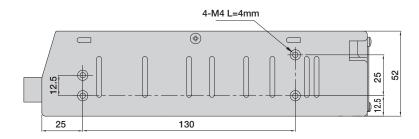
Note

- *1 All parameters not specially mentioned are measured at 115 / 230VAC input, rated load and 25 ℃ of ambient temperature.
- *2 Ripple & noise are measured at 20MHz of bandwidth by using a 12" twisted pair-wire terminated with a 0.1uf & 47uf parallel capacitor.
- *3 OCP type: constant current limiting, recovers automatically after fault condition is removed (hiccup mode customizable)
- *4 OVP type: shutdown output voltage, re-power on to recover.
- *5 The power supply is considered as a component to be installed into a final equipment which should be re-confirmed to meets EMC directives.

Model Number: MF320A24AG-V







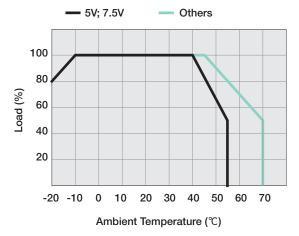
• Pin Configuration

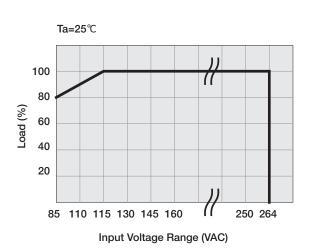
Pin No.	Output
1	AC input / L
2	AC input / N
3	FG ≟
4, 5	DC output -V
6, 7	DC output +V

• CN3: JST S8B_PHDSS or Equivalent (optional)

Pin No.	Output	Pin No.	Output
1	COM	8	PF
2	RC+	7	RC-
3	VO-	6	-S
4	VO+	5	+S

Derating Curve





LED Driver - General Serie - Outdoor Use - MU Series

LED Driver - General Serie - Outdoor Use - Other Types

LED Driver
- General Serie
- Indoor Use

.ED Driver Intelligent Ser

LED Driver - Intelligent Seri - 30W Intelligent Ser

LED Driver
- Programmable Serie

ED Driver
General Series
Outdoor Use
PU Series

LED Driver
- General Series
- Outdoor Use
- MU Series

- General Series
- Outdoor Use
- Other Types

LED Driver - General Serie - Indoor Use

LED Driver
- Intelligent Serie

LED Driver
- Intelligent Series
- 30W Intelligent Series

LED Driver
- Programmable Series

General
Power Supplies
- MF Series

MF300A5AG - PSU For LED Screen Displays (Ultrathin)

Features

- Universal AC input: 90-264VAC
- Active PFC filter build-in, PF>0.95, compliance to EN61000-3-2.
- Ultrathin: 25.5mm height, high performance
- Protections: short circuit, overload, over voltage, over temperature.
- LED indicator for power on.
- Fan speed automatically adjusts with the load which improves fan life.
- 100% full load burn-in test.
- Safety: UL / CE
- Compliance to RoHS.
- 2-year warranty.



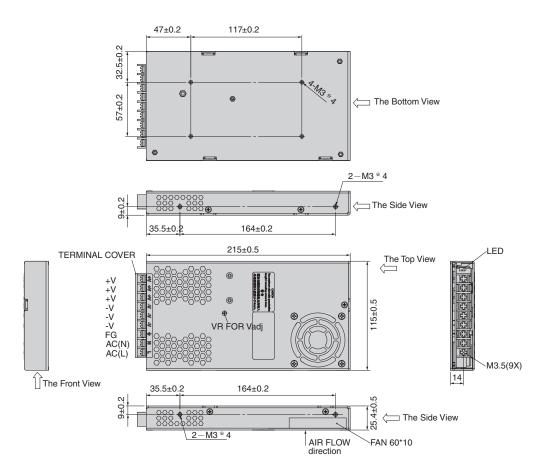
single output 215 × 115 × 25.5mm

General Specifications

	MF300A5AG			
Rated output voltage	5V			
Output current range	60A			
Rated output power	300W			
Output voltage Adj. range	4.9-5.4V			
Ripple & noise (p-p) * 1, 2	150mV			
Output voltage tolerance * 1	± 5%			
Hold time (typical) * 1	16ms			
Input voltage range	90 ~ 264VAC (47-63Hz)			
Input AC current (typical) * 1	5 / 2.5A			
Inrush current (typical) * 1	60A (cold start)			
Power factor (typical) * 1	0.99 (at 110V / 60A) 0.97 (at 230V / 60A)			
Efficiency (typical) * 1	86% (at 110V / 40A) 85% (at 230V / 60A)			
Leakage current (typical) * 1	1mA (MAX)			
Over current protection * 3	110 - 130%			
Over voltage protection * 4	5.75~6.95V			
Over temperature protection * 4	90°C ± 5 (detect on heatsink of power transistor)			
Temperature coefficient	< 0.03% /℃ (0-50℃)			
Operating temperature	- 40 ~ +70 °C (refer to output derating curve)			
Operating humidity	10 ~ 90%RH (non-condensing)			
Storage temperature	- 40 ~ +85℃			
Storage humidity	10 ~ 90%RH (non-condensing)			
Cooling method	Forced air cooling by built-in fan			
Withstand voltage	Input - Output: 3.0kVAC (15mA); Input - FG: 1.5kVAC (15mA)			
Isolation resistance	>100MΩ Output -FG: 500VDC Ta=25℃ and 70%RH			
Vibration	10-55Hz,10min. 1cycle, 2G Constant, X, Y, Z axes 1hour each			
Safety	UL60950-1, CSA60950-1, EN60950-1, GB4943			
EMI conduction & radiation	Compliance with FCC-Class B, EN55011/EN55022-B, CISPR22 Class B			
EMS Immunity	Compliance with EN61000-4-2, 3, 4, 5, 6, 8, 11			
Weight (typical)	900q			
weight (typical)	215 x 115 x 25.5 (mm)			

Note:

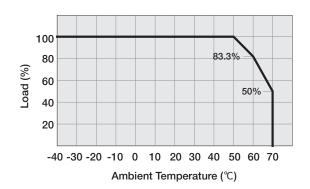
- *1 At rated output power, rated input voltage (115 / 230VAC) and 25℃ of ambient temperature.
- *2 Measured at 20MHz of bandwidth by using a 12" twisted pair-wire terminated with a 0.1uf & 47uf parallel capacitor.
- *3 Constant current limit with automatic recovery. To avoid overload or short circuit for long time.
- *4 Shutdown output voltage, re-power on to recover.



• Pin Configuration

Pin No.	Output	
1	AC input / L	
2	AC input / N	
3	FG ≟	
4、5、6	DC output -V	
7、8、9	DC output +V	

Derating Curve



LED Driver

- General Serie - Outdoor Use
- Outdoor Use
- ED Driver
- General Serie
- MU Series
- LED Driver
- Outdoor Use
- LED Driver

 · General Series

 · Indoor Use

- LED Driver
 Intelligent Serie
- LED Driver - Intelligent Serie
- LED Driver

General
Power Supplies
- MF Series

MOONS' PSE Certification List (\$\sigma\$)

No.	Model	Input	Output
1	PF45A24AS0	100-240Vac, 50/60Hz, 0.75A	24Vdc, 1.87A, 45W
2 -	PU040A070AQ	100-240Vac, 50/60Hz, 0.5A max	700mA, 18-54Vdc, 40W
	PU040A090AQ		900mA, 18-45Vdc, 40W
	PU040A105AQ		1050mA, 12-36Vdc, 40W
	PU040A120AQ		1200mA, 12-33Vdc, 40W
3	PU040A035AQ	100-240Vac, 50/60Hz, 0.48A max	350mA, 38-114Vdc, 40W
	PU040A045AQ		450mA, 30-89Vdc, 40W
4	MU060A035AQ	100-240Vac, 50/60Hz, 0.7A max	350mA,102-170Vdc, 60W
	MU060A045AQ		450mA, 80-134Vdc, 60W
5	PF20N40AS0	100Vac,50/60Hz,35VA	0.4A, 40Vdc
	PF15N40AS0		0.3A, 45.6Vdc
	PF14N40AS0		0.285A, 45.6Vdc
6	MF6N14AS0	100Vac, 50/60Hz, 15VA	0.45A, 13.3Vdc
7	ME222A60BS0	100Vac, 50/60Hz, 260VA	CH1:60Vdc, 3.5A CH2:12Vdc, 0.8A
8	PF19A040AQ0	100Vac, 50/60Hz, 20VA	400mA, 32-48Vdc
9	MU100A070AQ	100-240Vac, 50/60Hz, 1.2A max	700mA, 86-143Vdc,100.1w
	MU100A035AQ		350mA,172-286Vdc,100.1w
	MU100A045AQ		450mA,132-222Vdc, 99.9w
	MU100A105AQ		1050mA, 57-95Vdc, 99.8w
	MU100A140AQ		1400mA, 43-71Vdc, 99.4w
10	ME143A40IS0	200Vac, 50/60Hz,180VA	0.4A, 39.6Vdc, 9ch
11	MU050A105AQI0	100-277V, 50/60Hz, 0.7-0.3A, 60VA	200-1050mA, 57V Max, 50w Max
	MU050A105AQI1		
	MU050A105BQI0		
	MU050A105BQI1		
	MU050A105BQI2		
	MU050A105CQI0		
12	MF200A300CQ(PSU1)	100-240Vac, 50/60Hz, 2.6A	"CH1,CH2: 32-60VDC/3A CH3: 12VDC/0.8A"
13	MF050A105BQI0X	100-277V, 50/60Hz, 0.7-0.3A, 60VA	200-1050mA, 57V Max, 50w Max
14	MU017A035AQ	100-240VAC, 50/60Hz, Max 0.21A	350mA, 32-48VDC Max 16.8W
	MU017A090AQ	100-240VAC, 50/60Hz, Max 0.2A	900mA, 15-19VDC Max 17.1W
15	MU040A070AQ	100-277VAC, 50/60Hz, 0.42A	700mA, 18-54VDC, 40W
16	MU060A070AQ	100-240VAC, 50/60Hz, 0.7A Max	700mA, 52-86VDC, 60W

MEMO

Attention:

All specifications in catalog are for customer's reference. We recommend customer confirm specifications with our salesman before placing orders. We are not responsible for any consequence due to change in specifications.

Headquarter

168 Mingjia Road, Minhang District, Shanghai 201107, P.R.China Tel: +86 (0)21 52634688 Fax: +86 (0)21 52634098

Shenzhen Branch Office

Room 2209, 22/F, Kerry Center, 2008 Renminnan Road, Luohu District, Shenzhen 518001, P.R.China

Tel: +86 (0)755 25472080 Fax: +86 (0)755 25472081

Beijing Branch Office

Room 202, Unit 2,7th Building, Huilongsen International Science & Technology Industry Park,

No.99,kechuang 14th street, Beijing 101111, P.R. China

Tel: +86 (0)10 59755578 Fax: +86 (0)10 59755579

Nanjing Branch Office

Room 302, Building A, Tengfei Creation Center, 55 Jiangjun Road, Jiangning District, Nanjing 211100, P.R. China

Tel: +86 (0)25 52785841 Fax: +86 (0)25 52785485

Qingdao Branch Office

Room E, 10th Floor, 73 Wangjiao Mansion, Hongkong Middle Road, Shinan District, Qingdao 266071, P.R. China

Tel: +86 (0)532 85879625 Fax: +86 (0)532 85879512

Wuhan Branch Office

Room 3001, World Trade Tower, 686 Jiefang Avenue, Jianghan District, Wuhan 430022, P.R.China

Tel: +86 (0)27 85448742 Fax: +86 (0)27 85448355

MOONS' International Trading Company

4/F,Building 30,No.69 Guiqing Rd.,Cao He Jin Hi-Tech Park Shanghai 200233 P.R.China

Tel: +86 (0)21 64952755 Fax: +86 (0)21 64951993

Chengdu Branch Office

Room 1917, Western Tower, No.19, 4th Section of South People Road, Wuhou District, Chengdu 610041 P.R.China

Tel: +86 (0)28 85268102 Fax: +86 (0)28 85268103

Xi'an Branch Office

Room 1006, Block D, Wangzuo International City, No.1 Tangyan Road, Xi'an 710065 P.R. China

Tel: +86 (0)29 81870400 Fax: +86 (0)29 81870340

U.S. Branch:

MOONS' Industries (America), Inc.

1113 North Prospect Avenue, Itasca, IL 60143 USA

Tel: +1 630 833 5940 Fax: +1 630 833 5946

Europe Branch:

MOONS' Industries Europe S.R.L.

Via Torri Bianche n.1 20059 Vimercate(MB) Italy

Tel: +39 039 62 60 521 Fax: +39 039 96 31 409

South-East Asia Branch: MOONS' Industries(South-East Asia)Pte Ltd.

33 Ubi Avenue 3 #08-23 Vertex Singapore 408868

Tel: +65 6634 1198 Fax: +65 6634 1138



URL: http://www.moonsindustries.com

E-mail: info@moons.com.cn

MOONS'
moving in better ways