SKB 30



Power Bridge Rectifiers

SKB 30

Features

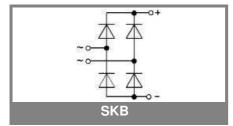
- Isolated metal case with screw terminals
- Blocking voltage up to 1600 V
- High surge current
- Easy chassis mounting
- UL recognized, file no. E 63 532

Typical Applications*

- Single phase rectifiers for power supplies
- Input rectifiers for variable frequency drives
- Rectifiers for DC motor field supplies
- Battery charger rectifiers
- Recommended snubber network: RC: 0.1 μ F, 50 Ω (P _R = 1 W)
- 1) Freely suspended or mounted on an insulator
- Mounted on a painted metal sheet of min.
 250 x 250 x 1 mm

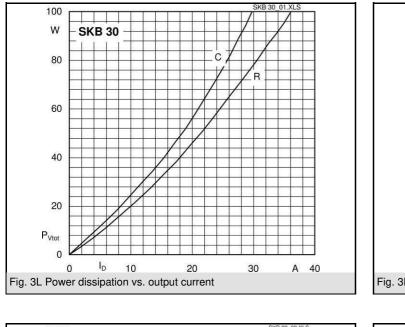
V_{RSM}, V_{RRM}	V _{VRMS}	I _D = 30 A (T _c = 94 °C)	C _{max}	R _{min}
V	V	Types	μF	Ω
200		SKB 30/02A1		0,15
400		SKB 30/04A1		0,3
800		SKB 30/08A1		0,5
1200		SKB 30/12A1		0,75
1400		SKB 30/14A1		0,9
1600		SKB 30/16A1		1

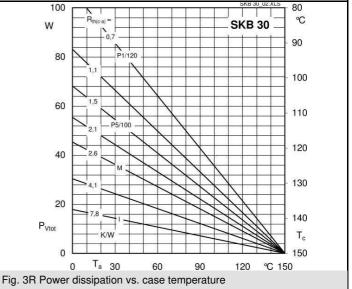
Symbol	Conditions	Values	Units
I _D	$T_a = 45 \text{ °C}, \text{ isolated}^{1)}$	6,5	А
	$T_a = 45 \text{ °C}, \text{ chassis}^{2)}$	15	A
I _{DCL}	$T_a = 45 \text{ °C}, \text{ isolated}^{1)}$	6	Α
	T _a = 45 °C, chassis ²⁾	13	Α
	T _a = °C,		А
I _{FSM}	T _{vi} = 25 °C, 10 ms	370	A
	T _{vi} = 150 °C, 10 ms	320	A
i²t	T _{vj} = 25 °C, 8,3 10 ms	680	A²s
	T _{vj} = 150 °C, 8,3 10 ms	500	A²s
V _F	T _{vi} = 25°C, I _F = 150 A	max. 2,2	V
V _(TO)	$T_{vi} = 150^{\circ}C$	max. 0,85	V
r _T	$T_{vj} = 150^{\circ}C$	max. 12	mΩ
I _{RD}	$T_{vj} = 25^{\circ}C, V_{RD} = V_{RRM}$	300	μA
	$T_{vj} = °C, V_{RD} = V_{RRM} \ge V$		μA
I _{RD}	T_{vj}^{\prime} = 150°C, V_{RD} = V_{RRM}	5	mA
	$T_{vj} = °C, V_{RD} = V_{RRM} \ge V$		mA
t _{rr}	$T_{vj} = 25^{\circ}C$	25	μs
f _G		2000	Hz
R _{th(j-a)}	isolated ¹⁾	8,5	K/W
	chassis ²⁾	3,3	K/W
R _{th(j-c)}	total	0,7	K/W
R _{th(c-s)}	total	0,1	K/W
T _{vj}		- 40 + 150	°C
T _{stg}		- 55 + 150	°C
V _{isol}	a. c. 50 60 Hz; r.m.s.; 1 s / 1 min.	3000 / 2500	V~
M _s	to heatsink	5 ± 15 %	Nm
M _t	to terminals	1,5 ± 15 %	Nm
а			m/s²
w		125	g
Fu		25	A
Case		G 12	

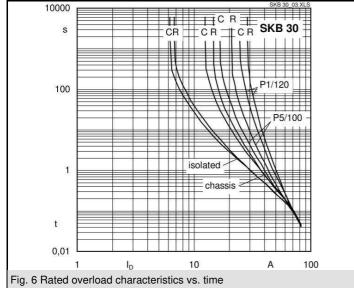


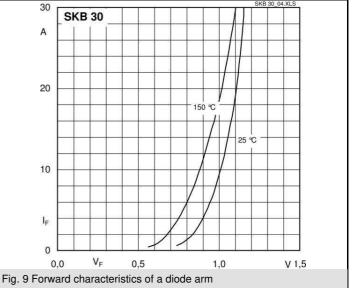
© by SEMIKRON

SKB 30

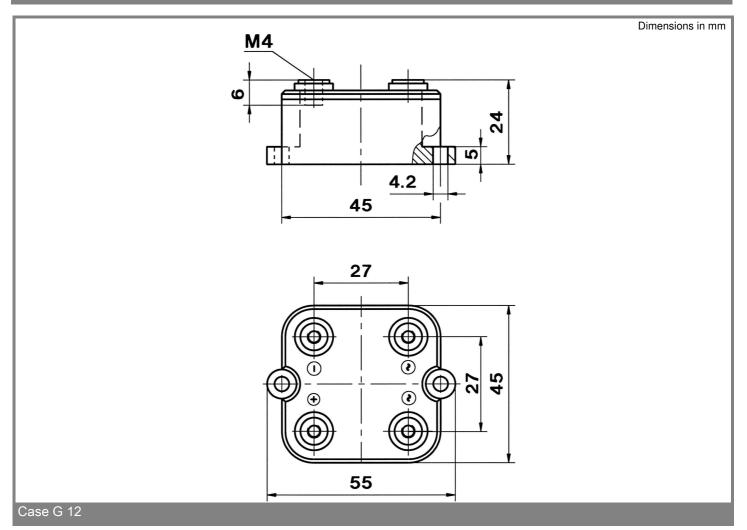








SKB 30



* The specifications of our components may not be considered as an assurance of component characteristics. Components have to be tested for the respective application. Adjustments may be necessary. The use of SEMIKRON products in life support appliances and systems is subject to prior specification and written approval by SEMIKRON. We therefore strongly recommend prior consultation of our personal.