SKKT 27, SKKT 27B, SKKH 27



SEMIPACK [®]

Thyristor / Diode Modules

SKKT 27 SKKT 27B SKKH 27

Features

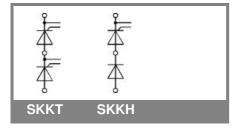
- Heat transfer through aluminium oxide ceramic isolated metal baseplate
- Hard soldered joints for high reliability
- UL recognized, file no. E 63 532

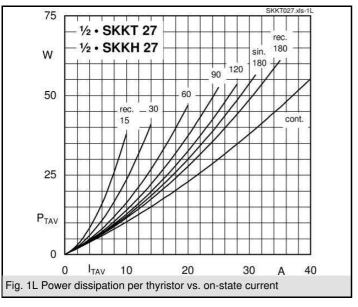
Typical Applications*

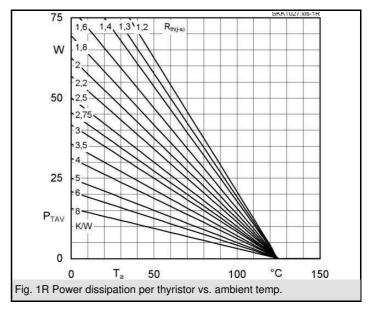
- DC motor control (e. g. for machine tools)
- · AC motor soft starters
- Temperature control (e. g. for ovens, chemical processes)
- Professional light dimming (studios, theaters)
- 1) See the assembly instructions

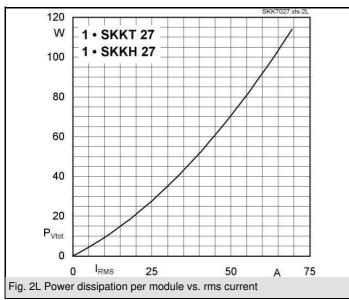
V_{RSM}	V_{RRM}, V_{DRM}	I _{TRMS} = 50 A (maximum value for continuous operation)		
V	V	I _{TAV} = 27 A (sin. 180; T _c = 82 °C)		
900	800	SKKT 27/08E	SKKT 27B08E	SKKH 27/08E
1300	1200	SKKT 27/12E	SKKT 27B12E	SKKH 27/12E
1500	1400	SKKT 27/14E	SKKT 27B14E	SKKH 27/14E
1700	1600	SKKT 27/16E	SKKT 27B16E	SKKH 27/16E
1900	1800			SKKH 27/18E

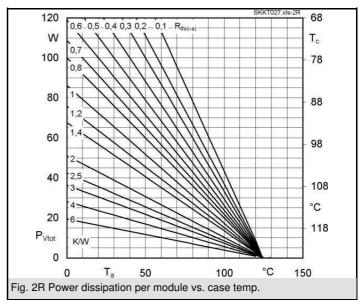
Symbol	Conditions	Values	Units
I _{TAV}	sin. 180; T _c = 85 (100) °C;	25 (18)	Α
I _D	P3/180; T _a = 45 °C; B2 / B6	38 / 50	Α
	P3/180F; T _a = 35 °C; B2 / B6	60 /77	Α
I _{RMS}	P3/180; T _a = 45 °C; W1 / W3	52 / 3 x 37	Α
I _{TSM}	T _{vj} = 25 °C; 10 ms	550	Α
	$T_{vj} = 125 ^{\circ}\text{C}; 10 \text{ms}$	480	Α
i²t	T _{vj} = 25 °C; 8,3 10 ms	1500	A²s
	T_{vj} = 125 °C; 8,3 10 ms	1150	A²s
V _T	T _{vi} = 25 °C; I _T = 75 A	max. 1,8	V
$V_{T(TO)}$	T _{vi} = 125 °C	max. 0,9	V
r _T	$T_{vj}^{*} = 125 ^{\circ}\text{C}$	max. 12	mΩ
I_{DD} ; I_{RD}	$T_{vj} = 125 ^{\circ}C; V_{RD} = V_{RRM}; V_{DD} = V_{DRM}$	max. 10	mA
t _{gd}	$T_{vj} = 25 ^{\circ}\text{C}; I_{G} = 1 \text{A}; di_{G}/dt = 1 \text{A/\mus}$	1	μs
t _{gr}	$V_{D} = 0.67 * V_{DRM}$	1	μs
(di/dt) _{cr}	T _{vi} = 125 °C	max. 150	A/µs
(dv/dt) _{cr}	T _{vi} = 125 °C	max. 1000	V/µs
t_q	$T_{vi} = 125 ^{\circ}\text{C}$	80	μs
I _H	$T_{vj} = 25 ^{\circ}\text{C}$; typ. / max.	100 / 200	mA
I _L	$T_{vj} = 25 ^{\circ}\text{C}; R_{G} = 33 \Omega; \text{typ. / max.}$	250 / 400	mA
V _{GT}	$T_{vi} = 25 ^{\circ}\text{C}; \text{d.c.}$	min. 3	V
I_{GT}	$T_{vj} = 25 ^{\circ}\text{C}; \text{d.c.}$	min. 150	mA
V_{GD}	$T_{vj} = 125 ^{\circ}\text{C}; \text{d.c.}$	max. 0,25	V
I_{GD}	T_{vj} = 125 °C; d.c.	max. 5	mA
R _{th(j-c)}	cont.; per thyristor / per module	0,9 / 0,45	K/W
R _{th(j-c)}	sin. 180; per thyristor / per module	0,95 / 0,48	K/W
R _{th(j-c)}	rec. 120; per thyristor / per module	1 / 0,5	K/W
R _{th(c-s)}	per thyristor / per module	0,2 / 0,1	K/W
T _{vi}		- 40 + 125	°C
T _{stg}		- 40 + 125	°C
V _{isol}	a. c. 50 Hz; r.m.s.; 1 s / 1 min.	3600 / 3000	V~
M_s	to heatsink	5 ± 15 % ¹⁾	Nm
M_t	to terminals	3 ± 15 %	Nm
а		5 * 9,81	m/s²
m	approx.	95	g
Case	SKKT	A 46	
	SKKTB	A 48	
	SKKH	A 47	

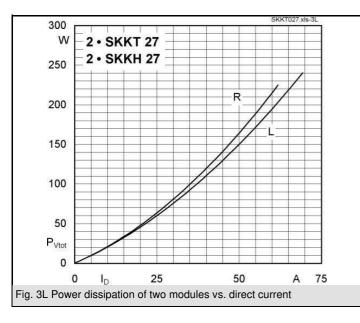


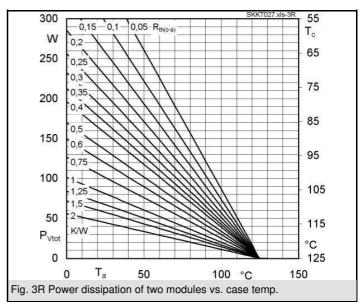




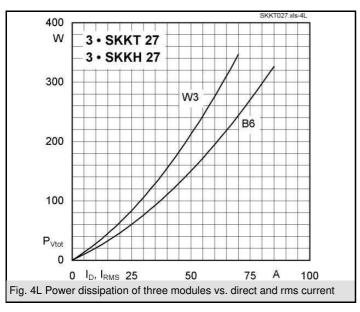


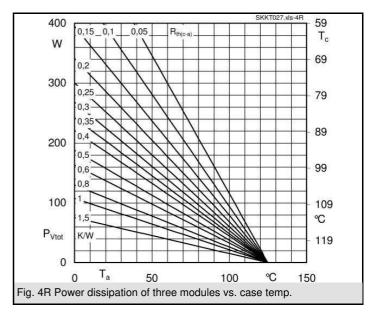


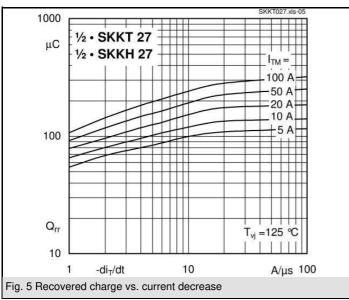


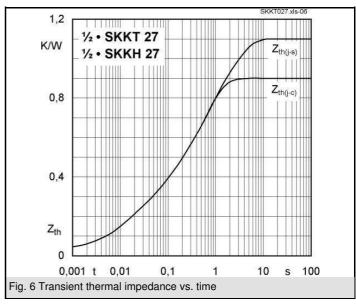


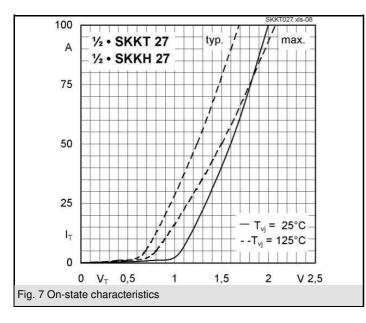
SKKT 27, SKKT 27B, SKKH 27

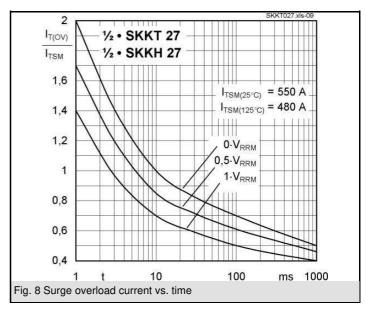


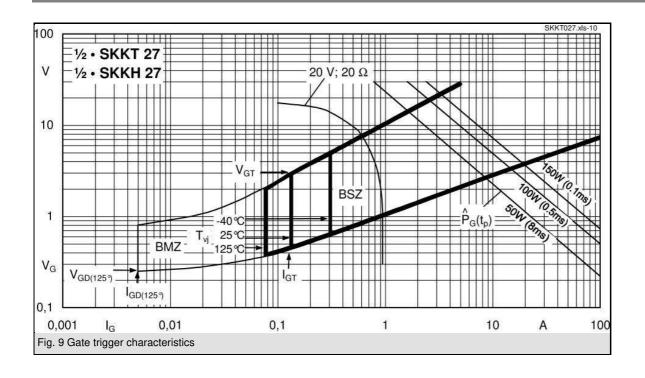


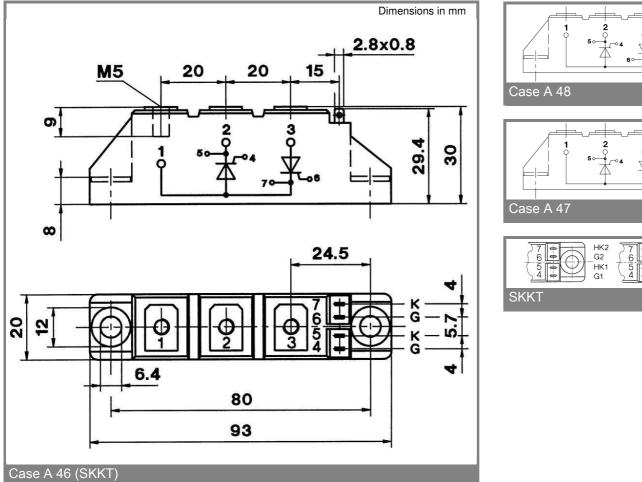


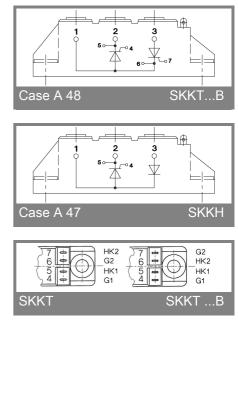












^{*} The specifications of our components may not be considered as an assurance of component characteristics. Components have to be tested for the respective application. Adjustments may be necessary. The use of SEMIKRON products in life support appliances and systems is subject to prior specification and written approval by SEMIKRON. We therefore strongly recommend prior consultation of our personal.