Notice for TAIYO YUDEN products

Please read this notice before using the TAIYO YUDEN products.

REMINDERS

Product Information in this Catalog

Product information in this catalog is as of October 2019. All of the contents specified herein and production status of the products listed in this catalog are subject to change without notice due to technical improvement of our products, etc. Therefore, please check for the latest information carefully before practical application or use of our products.

Please note that TAIYO YUDEN shall not be in any way responsible for any damages and defects in products or equipment incorporating our products, which are caused under the conditions other than those specified in this catalog or individual product specification sheets.

Approval of Product Specifications

Please contact TAIYO YUDEN for further details of product specifications as the individual product specification sheets are available. When using our products, please be sure to approve our product specifications or make a written agreement on the product specification with TAIYO YUDEN in advance.

Pre-Evaluation in the Actual Equipment and Conditions

Please conduct validation and verification of our products in actual conditions of mounting and operating environment before using our products.

Limited Application

1. Equipment Intended for Use

The products listed in this catalog are intended for generalpurpose and standard use in general electronic equipment (e.g., AV equipment, OA equipment, home electric appliances, office equipment, information and communication equipment including, without limitation, mobile phone, and PC) and other equipment specified in this catalog or the individual product specification sheets.

TAIYO YUDEN has the line-up of the products intended for use in automotive electronic equipment, telecommunications infrastructure and industrial equipment, or medical devices classified as GHTF Classes A to C (Japan Classes I to III). Therefore, when using our products for these equipment, please check available applications specified in this catalog or the individual product specification sheets and use the corresponding products.

2. Equipment Requiring Inquiry

Please be sure to contact TAIYO YUDEN for further information before using the products listed in this catalog for the following equipment (excluding intended equipment as specified in this catalog or the individual product specification sheets) which may cause loss of human life, bodily injury, serious property damage and/or serious public impact due to a failure or defect of the products and/or malfunction attributed thereto.

- (1) Transportation equipment (automotive powertrain control system, train control system, and ship control system, etc.)
- (2) Traffic signal equipment
- (3) Disaster prevention equipment, crime prevention equipment
- (4) Medical devices classified as GHTF Class C (Japan Class III)
- (5) Highly public information network equipment, dataprocessing equipment (telephone exchange, and base station, etc.)
- (6) Any other equipment requiring high levels of quality and/or reliability equal to the equipment listed above

3. Equipment Prohibited for Use

Please do not incorporate our products into the following equipment requiring extremely high levels of safety and/or reliability.

- (1) Aerospace equipment (artificial satellite, rocket, etc.)
- (2) Aviation equipment *1
- (3) Medical devices classified as GHTF Class D (Japan Class IV), implantable medical devices *²

- (4) Power generation control equipment (nuclear power, hydroelectric power, thermal power plant control system, etc.)
- (5) Undersea equipment (submarine repeating equipment, underwater work equipment, etc.)
- (6) Military equipment
- (7) Any other equipment requiring extremely high levels of safety and/or reliability equal to the equipment listed above

*Notes:

- There is a possibility that our products can be used only for aviation equipment that does not directly affect the safe operation of aircraft (e.g., in-flight entertainment, cabin light, electric seat, cooking equipment) if such use meets requirements specified separately by TAIYO YUDEN. Please be sure to contact TAIYO YUDEN for further information before using our products for such aviation equipment.
- Implantable medical devices contain not only internal unit which is implanted in a body, but also external unit which is connected to the internal unit.

4. Limitation of Liability

Please note that unless you obtain prior written consent of TAIYO YUDEN, TAIYO YUDEN shall not be in any way responsible for any damages incurred by you or third parties arising from use of the products listed in this catalog for any equipment that is not intended for use by TAIYO YUDEN, or any equipment requiring inquiry to TAIYO YUDEN or prohibited for use by TAIYO YUDEN as described above.

Safety Design

When using our products for high safety and/or reliability-required equipment or circuits, please fully perform safety and/or reliability evaluation. In addition, please install (i) systems equipped with a protection circuit and a protection device and/or (ii) systems equipped with a redundant circuit or other system to prevent an unsafe status in the event of a single fault for a failsafe design to ensure safety.

Intellectual Property Rights

Information contained in this catalog is intended to convey examples of typical performances and/or applications of our products and is not intended to make any warranty with respect to the intellectual property rights or any other related rights of TAIYO YUDEN or any third parties nor grant any license under such rights.

Limited Warranty

Please note that the scope of warranty for our products is limited to the delivered our products themselves and TAIYO YUDEN shall not be in any way responsible for any damages resulting from a failure or defect in our products. Notwithstanding the foregoing, if there is a written agreement (e.g., supply and purchase agreement, quality assurance agreement) signed by TAIYO YUDEN and your company, TAIYO YUDEN will warrant our products in accordance with such agreement.

TAIYO YUDEN's Official Sales Channel

The contents of this catalog are applicable to our products which are purchased from our sales offices or authorized distributors (hereinafter "TAIYO YUDEN's official sales channel"). Please note that the contents of this catalog are not applicable to our products purchased from any seller other than TAIYO YUDEN's official sales channel.

Caution for Export

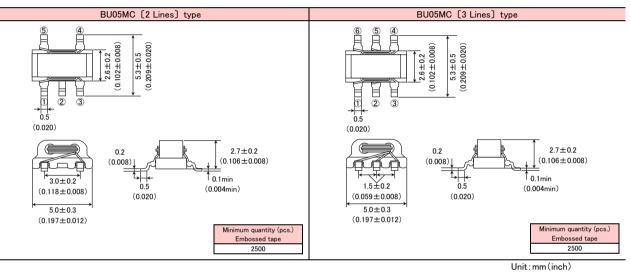
Some of our products listed in this catalog may require specific procedures for export according to "U.S. Export Administration Regulations", "Foreign Exchange and Foreign Trade Control Law" of Japan, and other applicable regulations. Should you have any questions on this matter, please contact our sales staff.

SMD COMMON MODE CHOKE COILS FOR DC AND SIGNAL LINES



	BER	*Operating Temp. : -:	25~+105°C(Including self-generated heat)
	$\begin{array}{cccccccccccccccccccccccccccccccccccc$	Δ = Blank space	
①Series name		④Product classificat	ion code
Code	Series name	Code	Product classification code
BU	Common mode choke coil	△01~△10	Product classification code
②Dimensions of	f core	⑤Packaging	
Code	Dimensions of core[mm]	Code	Packaging
05	5.0	ΔΤ	Taping
③Shape		⑥Internal code	
Code	Shape	Code	Internal code
MC	Surface mount type		Standard

STANDARD EXTERNAL DIMENSIONS / MINIMUM QUANTITY



The values without tolerance are for reference only.

PARTS NUMBER

Parts number	EHS	Number of lines	Impedance [Ω](typ.)	Measuring frequency [MHz]	DC Resistance [Ω] (max.)	Rated current [A] (max.)	Rated voltage [V] (D.C.)	Insulation resistance [MΩ] (min.)
BU05MC 01 T	RoHS	2	1000	60	0.12	1.0	50	100
BU05MC 08 T	RoHS	3	700	60	0.11	0.5	50	100

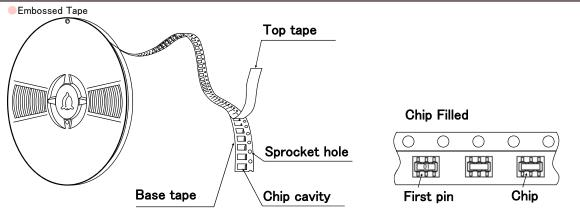
SMD COMMON MODE CHOKE COILS FOR DC AND SIGNAL LINES, BALUN TRANSFORMERS

PACKAGING

(1)Minimum Quantity

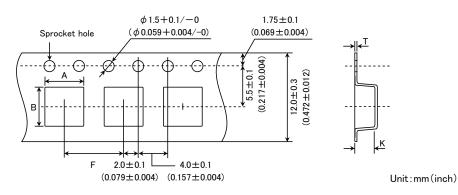
Turne	Minimum Quantity [pcs]		
Туре	Box	Taping	
BU05MC	-	2500	
BU06MB	150	—	

(2) Tape material

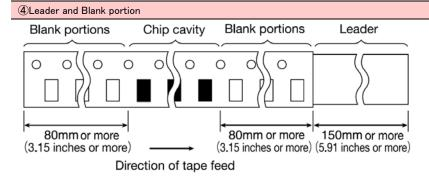


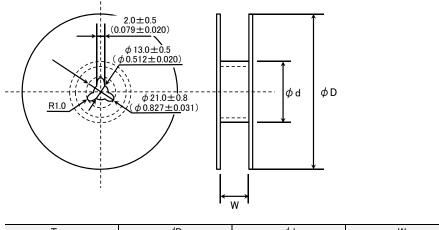
③Taping dimensions

Embossed tape 12mm wide (0.472 inches wide)



Туре	Insertion	Chip cavity		Tape thickness	
туре	pitch	А	В	К	Т
BU05MC	8.0±0.1	5.2 ± 0.1	5.6 ± 0.1	3.2±0.1	0.4 ± 0.05
DODINIC	(0.315 ± 0.004)	(0.205 ± 0.004)	(0.220 ± 0.004)	(0.126 ± 0.004)	(0.016±0.002)
					Unit:mm(inch)





Туре	φD	ϕ d	W
BU05MC	330 ± 2.0	80±1.0	13.5±1.0
BOODWC	(12.99±0.079)	(3.15 ± 0.039)	(0.53 ± 0.039)
			Unit:mm(inch)



SMD COMMON MODE CHOKE COILS FOR DC AND SIGNAL LINES, BALUN TRANSFORMERS

PRECAUTIONS

1. Circuit Design	
Precautions	 Operating environment The products described in this specification are intended for use in general electronic equipment, (office supply equipment, telecommunications systems, measuring equipment, and household equipment). They are not intended for use in mission-critical equipment or systems requiring special quality and high reliability (traffic systems, safety equipment, aerospace systems, nuclear control systems and medical equipment including life-support systems,) where product failure might result in loss of life, injury or damage. For such uses, contact TAIYO YUDEN Sales Department in advance.

2. PCB Design	
Precautions	 Land pattern design Please contact any of our offices for a land pattern, and refer to a recommended land pattern of specifications.
Technical considerations	 ◆Land pattern design Surface Mounting Mounting and soldering conditions should be checked beforehand. Applicable soldering process to these products is reflow soldering only. Recommended Land Patterns [BU05MC] 0.5 0.5 0.5 0.5 0.5 0.5 0.5 0.5 0.1.4 3.2 1.4

3. Considerations for automatic placement		
Precautions	 Adjustment of mounting machine 1. Excessive impact load should not be imposed on the products when mounting onto the PC boards. 2. Mounting and soldering conditions should be checked beforehand. 	
Technical considerations	 Adjustment of mounting machine 1. When installing products, care should be taken not to apply distortion stress as it may deform the products. 	

4. Soldering	
Precautions	 Reflow soldering Please contact any of our offices for a reflow soldering, and refer to the recommended condition specified. This product can be used reflow soldering only. Please do not add any stress to a product until it returns in normal temperature after reflow soldering. Lead free soldering When using products with lead free soldering, we request to use them after confirming adhesion, temperature of resistance to soldering heat, soldering etc sufficiently. Recommended conditions for using a soldering iron U05MCJ Put the soldering iron on the land-pattern. Soldering iron's temperature - Below 350°C Duration - 3 seconds or less The soldering iron should not directly touch the inductor.
Technical considerations	 Reflow soldering If products are used beyond the range of the recommended conditions, heat stresses may deform the products, and consequently degrade the reliability of the products. Recommended conditions for using a soldering iron If products are used beyond the range of the recommended conditions, heat stresses may deform the products, and consequently degrade the reliability of the products.

	5. Cleaning	
1. Please contact any of our offices for a cleaning.	Precautions	Cleaning conditions1. Please contact any of our offices for a cleaning.

	♦Handling
	1. Keep the product away from all magnets and magnetic objects.
	◆Breakaway PC boards (splitting along perforations)
	1. When splitting the PC board after mounting product, care should be taken not to give any stresses of deflection or twisting to the boar
Precautions	2. Board separation should not be done manually, but by using the appropriate devices.
	♦ Mechanical considerations
Precautions	1. Please do not give the product any excessive mechanical shocks.
	2. Please do not add any shock and power to a product in transportation.
	♦Pick-up pressure
	1. Please do not push to add any pressure to a winding part. Please do not give any shock and push onto an exposed part of ferrite core
	◆ Packing
	1. Please avoid accumulation of a packing box as much as possible.
Technical considerations	♦Handling
	1. There is a case that a characteristic varies with magnetic influence.
	◆Breakaway PC boards (splitting along perforations)
	1. The position of the product on PCBs shall be carefully considered to minimize the stress caused from splitting of the PCBs.
	♦ Mechanical considerations
	1. There is a case to be damaged by a mechanical shock.
	2. There is a case to be broken by the handling in transportation.
	♦Pick-up pressure
	1. An excessive shock or stress may cause a damage to the product or a deterioration of a characteristic.
	◆ Packing
	1. If packing boxes are accumulated, that could cause a deformation on packing tapes or a damage on the products.

7. Storage condr	tions
Precautions	 Storage 1. To maintain the solderability of terminal electrodes and to keep the packing material in good condition, temperature and humidity in the storage area should be controlled. Recommended conditions Ambient temperature : 0~40°C, Humidity : Below 70% RH The ambient temperature must be kept below 30°C. Even under ideal storage conditions, the solderability of electrodes may decrease gradually. For this reason, the products should be used within one year from the time of delivery. In case of storage over 6 months, solderability shall be checked before actual usage.
Technical considerations	 Storage Under a high temperature and humidity environment, problems such as reduced solderability caused by oxidation of terminal electrodes and deterioration of taping/packaging materials may take place.

