

July 2015

Multilayer Band Pass Filter

For 4900-5825MHz

DEA165363BT-2124A3

- 1.6x0.8mm [EIA 0603]*
- * Dimensions Code JIS[EIA]



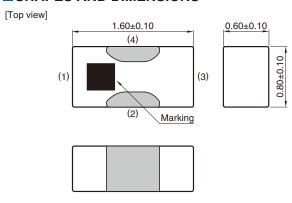
Multilayer Band Pass Filter

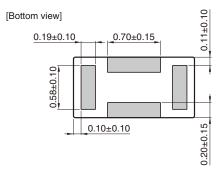
For 4900-5825MHz

Conformity to RoHS Directive

DEA165363BT-2124A3

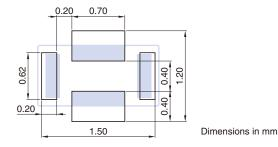
SHAPES AND DIMENSIONS





1	IN	
2	GND	
3	OUT	
4	GND	

■ RECOMMENDED LAND PATTERN



RoHS Directive Compliant Product: See the following for more details related to RoHS Directive compliant products. http://product.tdk.com/en/environment/rohs/

[•] All specifications are subject to change without notice.

[•] Before using these products, be sure to request the delivery specifications.



DEA165363BT-2124A3

ELECTRICAL CHARACTERISTICS

Item	Frequency Range (MHz)	Min.	Тур.	Max.
Insertion Loss (dD)	4900 to 5350	-	1.1	1.5
Insertion Loss (dB)	5470 to 5825	_	1.1	1.5
Return Loss (dB)	4900 to 5350	10	17	_
Helum Loss (db)	5470 to 5825	10	17	_
	100 to 862	44.5	49	_
	862 to 960	44.5	49	_
	960 to 1590	40.0	48	_
	1710 to 1990	46.5	48	_
	2110 to 2170	46.5	54	_
Attonuation (dD)	2400 to 2484	40.0	53	_
Attenuation (dB)	2500 to 2570	30.0	50	_
	2620 to 2690	30.0	45	_
	3300 to 3900	10.0	29	_
	9800 to 11650	30.0	36	_
	14700 to 17475	25.0	38	_
	9600 to 17475	6.0	36	_
Characteristic Impedance (Ω)			50 (Nominal)	

[·] Ta: +25±5°C

■TEMPERATURE RANGE

Operating temperature	Storage temperature		
(°C)	(°C)		
-40 to +85	-40 to +85		

[•] All specifications are subject to change without notice.

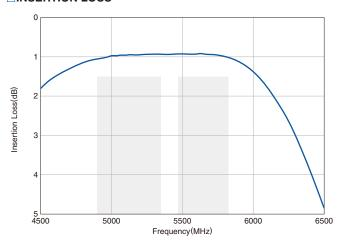
[•] Before using these products, be sure to request the delivery specifications.

公TDK

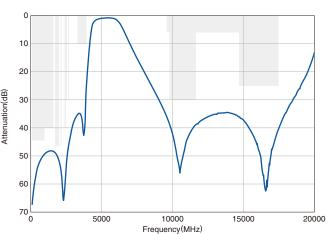
DEA165363BT-2124A3

■ FREQUENCY CHARACTERISTICS

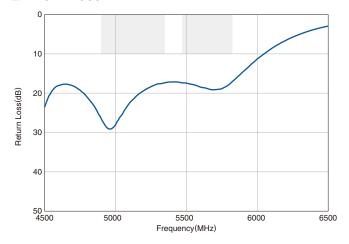
□INSERTION LOSS



ATTENUATION



RETURN LOSS

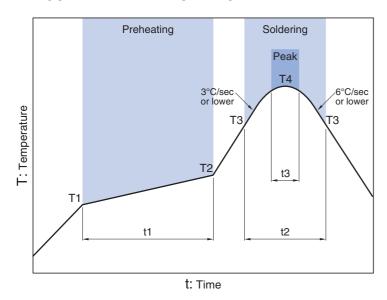


[•] All specifications are subject to change without notice.

[•] Before using these products, be sure to request the delivery specifications.



■ RECOMMENDED REFLOW PROFILE



Preheating				Soldering			
•			Critical zone (T3 to T4)		Peak		
Temp.		Time	Temp.	Time	Temp.	Time	
T1	T2	t1	T3	t2	T4	t3*	
150°C	200°C	60 to 120sec	217°C	60 to 120sec	240 to 260°C	30sec max.	

^{*}t3: Time within 5°C of actual peak temperature

The maximum number of reflow is 3.

All specifications are subject to change without notice.Before using these products, be sure to request the delivery specifications.



REMINDERS FOR USING THESE PRODUCTS

Before using these products, be sure to request the delivery specifications.

SAFETY REMINDERS

Please pay sufficient attention to the warnings for safe designing when using these products.

⚠ REMINDERS

The products listed on this catalog are intended for use in general electronic equipment (AV equipment, telecommunications equipment, home appliances, amusement equipment, computer equipment, personal equipment, office equipment, measurement equipment, industrial robots) under a normal operation and use condition.

The products are not designed or warranted to meet the requirements of the applications listed below, whose performance and/or quality require a more stringent level of safety or reliability, or whose failure, malfunction or trouble could cause serious damage to society, person or property.

Please understand that we are not responsible for any damage or liability caused by use of the products in any of the applications below or for any other use exceeding the range or conditions set forth in this catalog.

- (1) Aerospace/Aviation equipment
- (2) Transportation equipment (cars, electric trains, ships, etc.)
- (3) Medical equipment
- (4) Power-generation control equipment
- (5) Atomic energy-related equipment
- (6) Seabed equipment
- (7) Transportation control equipment

- (8) Public information-processing equipment
- (9) Military equipment
- (10) Electric heating apparatus, burning equipment
- (11) Disaster prevention/crime prevention equipment
- (12) Safety equipment
- (13) Other applications that are not considered general-purpose applications

When using this product in general-purpose applications, you are kindly requested to take into consideration securing protection circuit/ equipment or providing backup circuits, etc., to ensure higher safety.

[•] All specifications are subject to change without notice.

[•] Before using these products, be sure to request the delivery specifications.