



FEATURES

- O-Ring Mount
- -40°C to +125°C Operating Temperature Range
- Up to ±0.1% Pressure Non-Linearity
- Solid State Reliability

APPLICATIONS

- Medical Instruments
- Process Control
- Fresh & Waste Water Measurements
- Refrigeration/Compressors
- Pressure Transmitters
- Hydraulic Controls

154N

Constant Voltage

SPECIFICATIONS

- 316L SS Pressure Sensor
- 19mm Diameter Package
- 0 100mV Output
- Absolute and Gage
- Temperature Compensated

The 154N constant voltage is a 19 mm small profile, media compatible, piezoresistive silicon pressure sensor packaged in a 316L stainless steel housing. The 154N constant voltage is designed for O-ring mounting and OEM applications where compatibility with corrosive media is required.

The sensing package utilizes silicone oil to transfer pressure from the 316L stainless steel diaphragm to the sensing element. A ceramic substrate is attached to the package that contains laser-trimmed resistors for temperature compensation and offset correction.

Please refer to the 154N uncompensated and compensated datasheets for more information on different features of the 154N.

STANDARD RANGES

Range	psia	psig
0 to 1		•
0 to 5	•	•
0 to 15	•	•
0 to 30	•	•
0 to 50	•	•
0 to 100	•	•
0 to 300	•	•
0 to 500	•	•



PERFORMANCE SPECIFICATIONS

Unless otherwise specified:Supply Voltage: 10V_{DC}, Ambient Temperature: 25°C

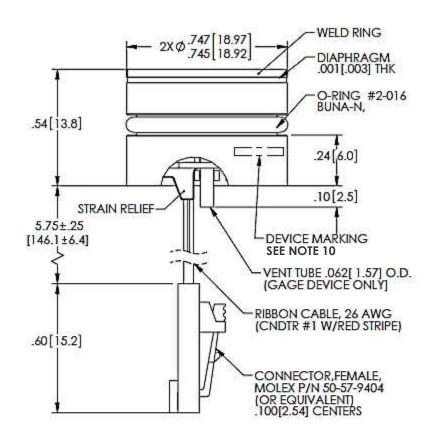
PARAMETERS	≤005PSI		≥015PSI			UNITS	NOTES		
PANAIVIE I ENS	MIN	TYP	MAX	MIN	TYP	MAX	UNITS	NOTES	
Span	1psi: 77, 80, 83 5psi: 98, 100, 102		99	100	101	mV			
Zero Pressure Output	-2.0	0	2.0	-1.0	0	1.0	mV	1	
Pressure Non Linearity	1psi: -0.30 to 0.30 5psi: -0.20 to 0.20		-0.10		0.10	%Span	2		
Pressure Hysteresis	-0.10	±0.02	0.10	-0.05	±0.02	0.05	%Span		
Repeatability		±0.02			±0.02		%Span		
Input Resistance	5.5	9.0	12.5	5.5	9.0	12.5	ΚΩ		
Output Resistance	4.0		7.0	4.0		6.0	ΚΩ		
Temperature Error – Span	-1.0		1.0	-1.0		1.0	%Span	3	
Temperature Error – Offset	-1.0		1.0	-1.0		1.0	%Span	3	
Thermal Hysteresis – Span	-0.25	±0.05	0.25	-0.25	±0.05	0.25	%Span	3	
Thermal Hysteresis – Offset	-0.25	±0.05	0.25	-0.25	±0.05	0.25	%Span	3	
Long Term Stability - Span		±0.10			±0.10		%Span/Year		
Long Term Stability - Offset		±0.25			±0.10		%Span/Year		
Supply Voltage		10	14		10	14	V	4	
Output Load Resistance	5			5			ΜΩ	5	
Insulation Resistance (50Vdc)	50			50			$M\Omega$	6	
Output Noise (10Hz to 1KHz)		1.0			1.0		μV p-p		
Response Time (10% to 90%)		0.1			0.1		ms		
Pressure Overload		psi: 10X ma 5psi: 3X max				ЗХ	Rated		
Pressure Burst		psi: 12X ma 5psi: 4X max				4X	Rated	7	
Compensated Temperature		1psi: 0 to 50 5psi: 0 to 70		-20		+85	°C		
Operating Temperature	-20		+70	-40		+125	ōC	8	
Storage Temperature	-40		+125	-40		+125	ōС	8	
Media – Pressure Port	Liquids ar	nd Gases co	mpatible w	ith 316/316l	Stainless S	Steel			
Media – Reference Port	Compatible with Silicon, Pyrex, Gold, Fluorosilicone Rubber, and 316/316L Stainless Steel								

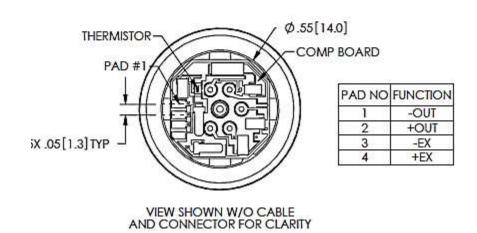
Notes

- 1. Measured at vacuum for absolute (A), ambient for gage (G).
- 2. Best fit straight line.
- 3. Over the compensated temperature range with respect to 25°C.
- 4. Guarantees output/input ratiometricity.
- 5. Load resistance to reduce measurement errors due to output loading.
- 6. Between case and sensing element.
- 7. The maximum pressure that can be applied to a transducer without rupture of either the sensing element or transducer.
- 8. Maximum temperature range for product with standard cable and connector is -20°C to +105°C.
- 9. Standard gage units are not recommended for vacuum applications. For vacuum applications below 1/2 atmosphere, consult factory.
- 10. Device Marking:
 - Each part shall be identified with Model Number, Pressure Range, Type, Lot Number, Serial Number, and Date Code.
- 11. Shipping/Packaging Requirements:
 - The Stainless Steel diaphragm is protected by a plastic cap. Each unit will be packaged individually in a plastic vial with anti-static foam.



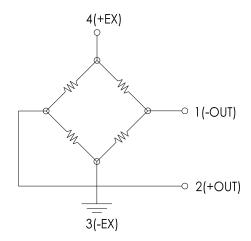
DIMENSIONS



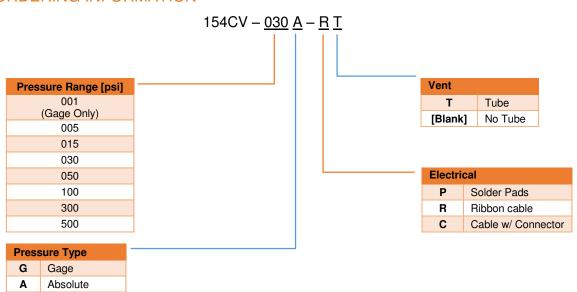




CONNECTIONS



ORDERING INFORMATION



NORTH AMERICA

Measurement Specialties, Inc., a TE Connectivity Company Tel: +1 800-522-6752

Email: customercare.frmt@te.com

EUROPE

Measurement Specialties (Europe), Ltd., a TE Connectivity Company Tel: +31 73 624 6999

Email: customercare.lcsb@te.com

ASIA

Measurement Specialties (China), Ltd., a TE Connectivity Company Tel: +86 0400-820-6015 Email: customercare.shzn@te.com

TE.com/sensorsolutions

Measurement Specialties, Inc., a TE Connectivity company.

Measurement Specialties, TE Connectivity, TE Connectivity (logo) and EVERY CONNECTION COUNTS are trademarks. All other logos, products and/or company names referred to herein might be trademarks of their respective owners.

The information given herein, including drawings, illustrations and schematics which are intended for illustration purposes only, is believed to be reliable. However, TE Connectivity makes no warranties as to its accuracy or completeness and disclaims any liability in connection with its use. TE Connectivity's obligations shall only be as set forth in TE Connectivity's Standard Terms and Conditions of Sale for this product and in no case will TE Connectivity be liable for any incidental, indirect or consequential damages arising out of the sale, resale, use or misuse of the product. Users of TE Connectivity products should make their own evaluation to determine the suitability of each such product for the specific application.

© 2015 TE Connectivity Ltd. family of companies All Rights Reserved.