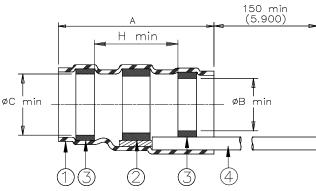
## **CUSTOMER DRAWING**



Product		Product Dimensions				Cable Dimensions				
Name	Ident.	A±1.75	øB	øC	Н	øE	øF	øG	øD	J±0.5
	Code	(A±0.07)	min	min	min	max	min	min	max	(J±0.02)
SO63-1-55-GA-CL	SO631R	16.5	1.90	2.65	8.25	2.65	0.90	0.50	1.90	7.5
		(0.650)	(0.075)	(0.105)	(0.325)	(0.105)	(0.035)	(0.020)	(0.075)	(0.295)
SO63-2-55-GA-CL	SO632R	16.5	2.65	3.68	8.25	3.68	1.40	0.75	2.65	7.5
		(0.650)	(0.105)	(0.145)	(0.325)	(0.145)	(0.055)	(0.030)	(0.105)	(0.295)
SO63-3-55-GA-CL	SO633R	16.5	4.30	5.08	8.25	5.08	2.15	1.25	4.30	7.5
		(0.650)	(0.170)	(0.200)	(0.325)	(0.200)	(0.085)	(0.050)	(0.170)	(0.295)
SO63-4-55-GA-CL	SO634R	19.1	5.95	6.45	8.25	6.45	3.30	1.80	5.95	7.5
		(0.750)	(0.235)	(0.255)	(0.325)	(0.255)	(0.130)	(0.070)	(0.235)	(0.295)
SO63-5-55-GA-CL	SO635R	19.1	7.00	7.6	8.25	7.6	4.30	2.50	7.00	7.5
		(0.750)	(0.275)	(0.300)	(0.325)	(0.300)	(0.170)	(0.100)	(0.275)	(0.295)

\* Consult Raychem for individual product revision. Contains more than 1 part name.

## **MATERIALS**

1. INSULATION SLEEVE: Heat-shrinkable, transparent blue, radiation cross-linked modified polyvinylidene fluoride.

2. SOLDER PREFORM WITH FLUX AND THERMAL INDICATOR:

SOLDER: TYPE Sn63 per ANSI-J-STD-006.

FLUX: TYPE ROL1 per ANSI-J-STD-004.

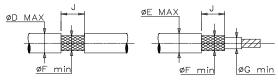
THERMAL INDICATOR: Fusible ring, melt point: 221°C.

3. MELTABLE RING: Environment resistant thermoplastic. Color:blue.


4. GROUND LEAD: MIL-W-22759/32-GA-CL. See part number guide for gauge and color information.

## APPLICATION

- 1. These parts will provide a shield termination assembly which will meet the requirements of MIL-S-83519/2 when installed in accordance with Raychem RCPS-100-70 on cables rated for at least 125°C, meeting the dimensional criteria listed, having tin or silver plated shields. See M83519 or consult Raychem for compatible insulation material.
- 2. Temperature rating: -55°C to +150°C.
- For best results, prepare the cable as shown:



Parts shall be noted with identification code per table. "G" is the minimum diameter on which the sleeve will seal. Part Number Guide: SO63-A-55-GA-CL



Lead color designation per MIL-STD-681. Standard color: -90 white with black stripe. For availability of other colors, consult Raychem. Lead AWG 18, 20, 22, 24, 26. Lead type: M22759/32 (Raychem 55A0111). Size 1 to 5.

TE Connectivity, TE connectivity (logo), Raychem, and SolderSleeve are trademarks

				AYCHEM		TITLE: SOLDERSLEEVE DEVICE WITH PRE-INSTALLED LEAD IMMERSION RESISTANT					
UNLESS OTHERWISE SPECIFIED DIMENSIONS ARE IN MILLIMETERS. INCHES DIMENSIONS ARE BETWEEN BRACKETS.						DOCUMENT NO.: SO63-A-55-GA-CL					
TOLERANCES: 0.00 N/A 0.0 N/A 0 N/A	ANGLES: ROUGHN MICRON	IESS IN	drawing at a	vity reserves the right to am ny time. Users should evalue the product for their application	ate the	Revision: 9	Issue Date: March 2020				
DRAWN BY: CAGE M. FORONDA		code: 6090	DATE: EC 16-Apr-11		o: <b>ECO-20-004480</b>	SCALE: None	SIZE: A	SHEET: 1 of 1			

Print Date: 2-Apr-20 If this document is printed it becomes uncontrolled. Check for the latest revision.