Microwave PLL and Synthesizer

Best PLL for your solution



ti.com/pll 2017

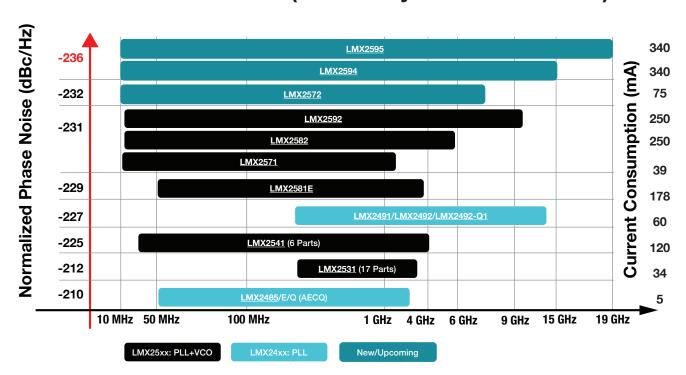
Microwave PLL and synthesizer portfolio

TI's broad portfolio of PLLatinum® microwave phase locked loop (PLL) and synthesizer (PLL with integrated VCO) family offers the best choice for a variety of applications ranging from performance demanding industrial RADAR, make and test equipment, MC-GSM/FDD/TDD wireless base stations and repeaters to low power applications like Land Mobile Radio, USB powered test equipment and wireless microphones. New high performance, high frequency synthesizers are designed targeting applications in the microwave and millimeter-wave (mm-wave) region including 5G base stations and wireless testers.

Portfolio key features:


- Synchronize multiple PLLs
- Remove integer boundary spurs with easy programming
- Generate SYSREF with fine delay adjustment for clocking JESD204B compliant data converters
- Generate frequency ramps
- Support for FSK modulation
- Integrated LDOs for easy power supply design

RF PLL Portfolio (Ranked by PLL Phase Noise)





LMX2594 evaluation module.



LMX2582 evaluation module.

Feature rich, high performance products for the most performance demanding applications

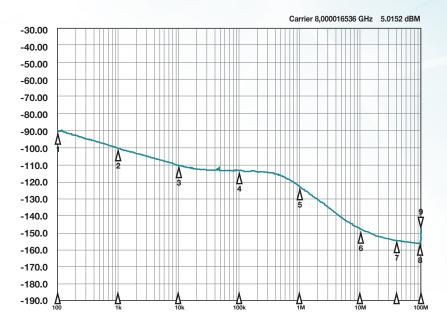
Texas Instruments PLL plus integrated VCO have Industry leading performance with a PLL figure of merit (1 Hz carrier, 1 Hz phase detector frequency) down to -236 dBc/Hz, flicker noise down to -129 dBc/Hz (1 GHz carrier, 10 kHz offset) and outstanding VCO phase noise. They are the best choice for applications that demand the highest performance. By integrating multiple VCOs going up to 15 GHz in **LMX2594**, TI sets a new benchmark for SiGe PLLs with integrated VCOs.

LMX2594 make it easy to synchronize the output phase of multiple devices in a system even when the PLL is used in fractional mode. Once the output phases of the fractional PLLs are aligned, it is possible to adjust the phase of each device individually. This makes Multiple Input, Multiple Output (MIMO) and beam-forming applications easier to implement.

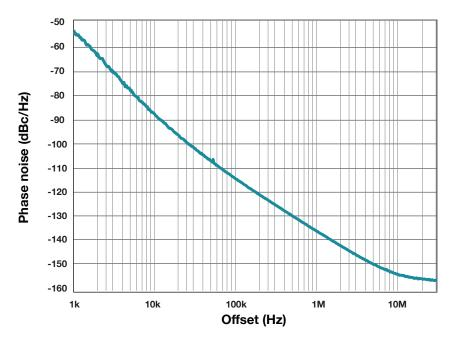


Analysis Range X: Band Marker Analysis Range Y: Band Marker Intg Noise: -55.5677 dBc/19.69 MHz RMS Noise: 2.35576 mrad

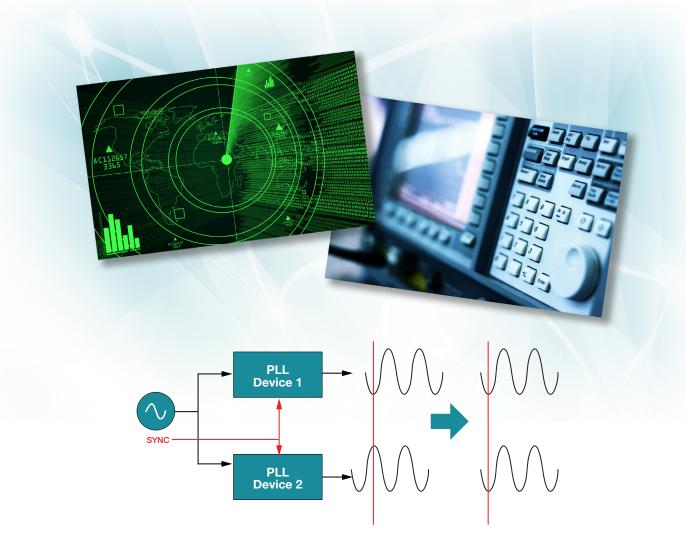
134.975 mdeg RMS Jitter: 46.866 fsec Residual FM: 2.80979 kHz



46.8 fs RMS jitter (100 Hz to 100 MHz) closed loop performance of LMX2594 at 8 GHz.



Open loop 6 GHz VCO performance of LMX2592.



<u>LMX2572</u> and <u>LMX2594</u> make it easier for users to implement "Beam Forming" in their applications and provides an easy way to align phase across multiple devices.

TI Design	Description	Key Device
TIDA-00626	9.8 GHz signal generator	<u>LMX2592</u>
TIDA-01410	Synchronizing multiple microwave PLLs	<u>LMX2594</u>
TIDA-01021	JESD204B implementation with LMX2594	<u>LMX2594</u>
TIDA-00885	Powering LMX2592 directly with a DC-DC converter	<u>LMX2592</u>
TIDA-00886	Low Power LMX2571 powered by single cell battery	<u>LMX2571</u>
<u>TIDA-01346</u>	Get better than 40 fs RMS jitter using TI's microwave synthesizers	<u>LMX2594</u>

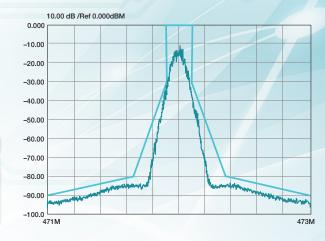
Device	Max F _{OUT} (GHz)	PLL FOM	1/f Noise*	VCO Phase Noise	Key Features
LMX2594	15	-236 dBc/Hz	-129 dBc/Hz	-126 dBc/Hz (1 MHz offset, 10.2 GHz carrier)	✓ Phase sync and phase adjust✓ JESD204B support✓ Frequency ramp✓ Doubler free
LMX2595	19	-236 dBc/Hz	-129 dBc/Hz	-126 dBc/Hz (1 MHz offset, 10.2 GHz carrier)	✓ Phase sync and phase adjust✓ JESD204B support✓ Frequency ramp
LMX2592	9.8	-231 dBc/Hz	-126 dBc/Hz	-134 dBc/Hz (1 MHz offset, 6 GHz carrier)	✓ Phase adjust

^{*}Normalized to 1 GHz carrier, 10 KHz offset

Microwave PLLs for low power applications

TI's low power microwave PLLs and synthesizers deliver key features and exceptional performance within the strictest power budgets for hand-held applications.

The **LMX2571** and **LMX2572** synthesizers are capable of performing direct carrier FSK modulation for simpler implementation of the digital transmission signal chain. This closed-loop, self-calibrated method is immune to errors due to process, voltage and temperature.

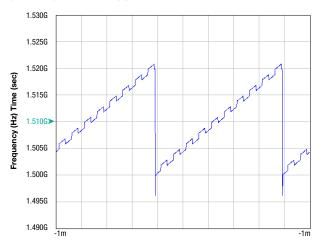


Direct carrier FSK modulation spectrum example.

Device	Current Consumption (mA)	Min V _{cc} (V)	External VCO Supported	Internal VCO Supported	FSK Supported	PLL FOM (dBc/Hz)
LMX2485E	5	2.5	Yes	No	No	-210
LMX2571 (Ext VCO option)	9	3.0	Yes	Yes	Yes	-231
LMX2571	39	3.0	Yes	Yes	Yes	-231
LMX2572	75	3.0	No	Yes	Yes	-231

Automotive qualified microwave PLLs

LMX2492-Q1 automotive Grade-1 qualified PLL enables high performance automotive RADAR applications with its low PLL noise floor and provides an easy way to generate frequency ramps up to 8 segments. This feature also makes this PLL popular in Industrial Frequency-Modulated Continuous-Wave (FMCW) RADAR applications.





Davisa	Feedback Input Frequency	PLL	Charge Pump	Analog	Doolyana
Device	Range (GHz)	FOM	Supply (V)	Supply (V)	Package
LMX2492-Q1	0.5 to 14	-227	3.15 to 5.25	3.15 to 3.45	QFN-24
LMX2485Q-Q1	0.5 to 3.1	-210	2.5 to 3.6	2.5 to 3.6	QFN-24

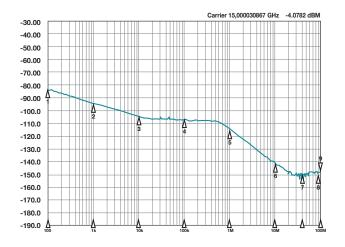
 ${\bf Sawtooth\ frequency\ ramping\ with\ FSK\ modulation\ superposition.}$

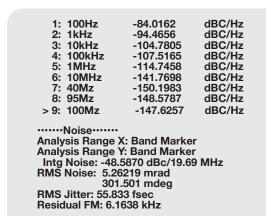


TI's broad range of PLLs cover basestation standards from GSM to 5G and satellite communication bands

TI's pin-compatible family of PLLatinum Microwave Synthesizers are ideally suited for basestation (for every standard from GSM to 5G), wireless repeaters, microwave backhaul and satellite communication applications. All of these devices use a single 3.3-V supply and have integrated LDOs, thus simplifying the power supply connections. The family of devices have two high frequency differential outputs to reduce the device count for high density boards. The devices support high phase detector frequency to enable lower in-band phase noise.

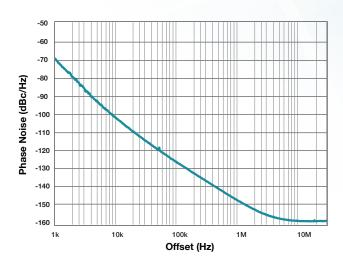
The LMX2582, LMX2594 and LMX2572 have a programmable multiplier in the reference path, making it easy to remove Integer Boundary Spurs (IBS), hence allowing a higher number of channels to be available for wireless transmission.



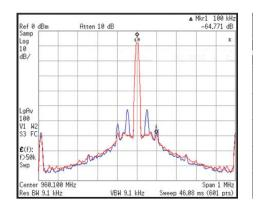


<u>LMX2594</u> enables mm-wave 5G with excellent closed loop performance at 15 GHz without an internal doubler.





LMX2582 1.8 GHz VCO meets the stringent MC-GSM requirements.



<u>LMX2571</u> plot with SpurBGone removal of integer boundary spurs.

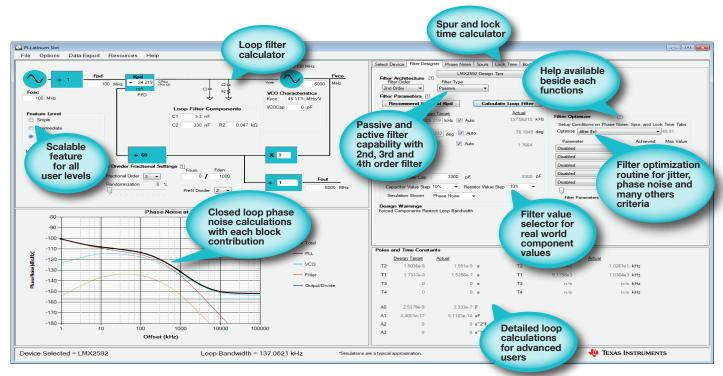
Device	Max Fout (GHz)	PLL FOM	Phase Detector Frequency	VCO Phase Noise
LMX2594	15	-236 dBc/Hz	400 MHz	-126 dBc/Hz (1 MHz offset, 10.2 GHz carrier)
<u>LMX2572</u>	6.6	-232 dBc/Hz	200 MHz	-127 dBc/Hz (1 MHz offset, 6.6 GHz carrier)
<u>LMX2582</u>	5.5	-231 dBc/Hz	200 MHz	-144.5 dBc/Hz (1 MHz offset, 1.8 GHz carrier)

A fast, simple and accurate simulator for our PLL's

Simulating and optimizing a PLL from Texas Instruments has never been easier with the PLLatinum Sim software platform. A simple, easy-to-use interface allows the PLL designer to simulate all TI's devices in minutes. Simulation models are based on device measurements leading to accurate results. Device selection, loop filter design and optimization, closed loop phase noise, spur calculator and lock time are easy-to-use features that will help obtain the best performance for your application.

The filter optimizer is specifically designed to help find the perfect loop filter. The optimizer will quickly obtain a loop filter to minimize jitter. The fast and responsive closed loop phase noise simulation allows quick "what if" scenarios to make sure you are selecting the most desirable configuration.

Visit <u>ti.com/pll</u> today and download a standalone copy for your next PLL design. Also, take the opportunity to download Tl's evaluation module control software <u>Texas Instruments Clocks and</u> Synthesizers (TICS) Pro Software.



PLLatinum simulator.

To learn more about TI's family of PLLs and microwave synthesizers, visit ti.com/pll.



E2E Clocks & Timers Forum

ti.com/e2eclocks

Important Notice: The products and services of Texas Instruments Incorporated and its subsidiaries described herein are sold subject to Tl's standard terms and conditions of sale. Customers are advised to obtain the most current and complete information about Tl products and services before placing orders. Tl assumes no liability for applications assistance, customer's applications or product designs, software performance, or infringement of patents. The publication of information regarding any other company's products or services does not constitute Tl's approval, warranty, or endorsement thereof.

The platform bar and E2E are trademarks and PLLatinum and WEBENCH are registered trademark of Texas Instruments. All other trademarks are the property of their respective owners.



IMPORTANT NOTICE FOR TI DESIGN INFORMATION AND RESOURCES

Texas Instruments Incorporated ('TI") technical, application or other design advice, services or information, including, but not limited to, reference designs and materials relating to evaluation modules, (collectively, "TI Resources") are intended to assist designers who are developing applications that incorporate TI products; by downloading, accessing or using any particular TI Resource in any way, you (individually or, if you are acting on behalf of a company, your company) agree to use it solely for this purpose and subject to the terms of this Notice.

TI's provision of TI Resources does not expand or otherwise alter TI's applicable published warranties or warranty disclaimers for TI products, and no additional obligations or liabilities arise from TI providing such TI Resources. TI reserves the right to make corrections, enhancements, improvements and other changes to its TI Resources.

You understand and agree that you remain responsible for using your independent analysis, evaluation and judgment in designing your applications and that you have full and exclusive responsibility to assure the safety of your applications and compliance of your applications (and of all TI products used in or for your applications) with all applicable regulations, laws and other applicable requirements. You represent that, with respect to your applications, you have all the necessary expertise to create and implement safeguards that (1) anticipate dangerous consequences of failures, (2) monitor failures and their consequences, and (3) lessen the likelihood of failures that might cause harm and take appropriate actions. You agree that prior to using or distributing any applications that include TI products, you will thoroughly test such applications and the functionality of such TI products as used in such applications. TI has not conducted any testing other than that specifically described in the published documentation for a particular TI Resource.

You are authorized to use, copy and modify any individual TI Resource only in connection with the development of applications that include the TI product(s) identified in such TI Resource. NO OTHER LICENSE, EXPRESS OR IMPLIED, BY ESTOPPEL OR OTHERWISE TO ANY OTHER TI INTELLECTUAL PROPERTY RIGHT, AND NO LICENSE TO ANY TECHNOLOGY OR INTELLECTUAL PROPERTY RIGHT OF TI OR ANY THIRD PARTY IS GRANTED HEREIN, including but not limited to any patent right, copyright, mask work right, or other intellectual property right relating to any combination, machine, or process in which TI products or services are used. Information regarding or referencing third-party products or services does not constitute a license to use such products or services, or a warranty or endorsement thereof. Use of TI Resources may require a license from a third party under the patents or other intellectual property of TI.

TI RESOURCES ARE PROVIDED "AS IS" AND WITH ALL FAULTS. TI DISCLAIMS ALL OTHER WARRANTIES OR REPRESENTATIONS, EXPRESS OR IMPLIED, REGARDING TI RESOURCES OR USE THEREOF, INCLUDING BUT NOT LIMITED TO ACCURACY OR COMPLETENESS, TITLE, ANY EPIDEMIC FAILURE WARRANTY AND ANY IMPLIED WARRANTIES OF MERCHANTABILITY, FITNESS FOR A PARTICULAR PURPOSE, AND NON-INFRINGEMENT OF ANY THIRD PARTY INTELLECTUAL PROPERTY RIGHTS.

TI SHALL NOT BE LIABLE FOR AND SHALL NOT DEFEND OR INDEMNIFY YOU AGAINST ANY CLAIM, INCLUDING BUT NOT LIMITED TO ANY INFRINGEMENT CLAIM THAT RELATES TO OR IS BASED ON ANY COMBINATION OF PRODUCTS EVEN IF DESCRIBED IN TI RESOURCES OR OTHERWISE. IN NO EVENT SHALL TI BE LIABLE FOR ANY ACTUAL, DIRECT, SPECIAL, COLLATERAL, INDIRECT, PUNITIVE, INCIDENTAL, CONSEQUENTIAL OR EXEMPLARY DAMAGES IN CONNECTION WITH OR ARISING OUT OF TI RESOURCES OR USE THEREOF, AND REGARDLESS OF WHETHER TI HAS BEEN ADVISED OF THE POSSIBILITY OF SUCH DAMAGES.

You agree to fully indemnify TI and its representatives against any damages, costs, losses, and/or liabilities arising out of your non-compliance with the terms and provisions of this Notice.

This Notice applies to TI Resources. Additional terms apply to the use and purchase of certain types of materials, TI products and services. These include; without limitation, TI's standard terms for semiconductor products http://www.ti.com/sc/docs/stdterms.htm), evaluation modules, and samples (http://www.ti.com/sc/docs/sampterms.htm).

Mailing Address: Texas Instruments, Post Office Box 655303, Dallas, Texas 75265 Copyright © 2017, Texas Instruments Incorporated