20.0 x 5.0 x 1.6 (mm) ISM 433/450/470 MHz Chip Antenna (C420D5)

Engineering Specification

Product Number 1.

Η U 6 K 1 K 2 J 0 1 0



2. **Features**

- *Stable and reliable in performances
- *Low profile, compact size
- *RoHS compliance
- *SMT processes compatible

3. **Applications**

- *Smart meters
- *Wireless alarm and security system
- *Industrial monitoring and control
- *Machine to machine data communication
- *433/450/470 MHz ISM Band applications
- *LTE band 31
- *LPD433

4. **Description**

Unictron's C420D5 chip antenna is designed for ISM 433/450/470 MHz bands applications, covering frequencies 433 MHz or 450~470 MHz. Fabricated with proprietary design and processes, C420D5 shows excellent performance and is fully compatible with SMT processes which can decrease the assembly cost and improve device's quality and consistency.

Control Center



詠業科技股份有限公司

Unictron Technologies Corporation Website:www.unictron.com

THIS DRAWINGS AND SPECIFICATIONS ARE THE PROPERTY OF UNICTRON TECHNOLOGIES CORPORATION AND SHALL NOT BE REPRODUCED OR USED AS THE BASIS FOR THE MANUFACTURE OR SALE OF APPARATUS OR DEVICES WITHOUT PERMISSION

Prepared by: Xenia Designed by : Peter Checked by : Mike Approved by : Herbert

TITLE: 20.0 x 5.0 x 1.6 (mm) ISM 433/450/470 MHz Chip Antenna (C420D5) Engineering Specification

DOCUMENT NO.

H2U66K1K2J0100

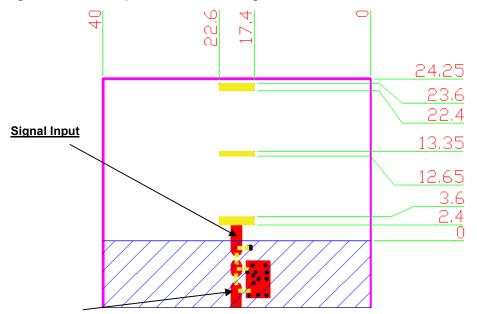
REV. F

5. Layout Guide & Electrical Specifications

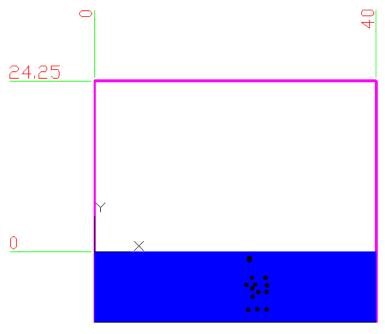
5-1. Layout Guide (unit: mm)

Solder Land Pattern:

The solder land pattern (gold marking areas) is shown below. Recommendation on matching circuit will be provided according to customer's installation conditions.



Transmission Line with 50Ω Impedance Characteristic Top View



Bottom View

Unictron
Technologies Corp.

2017-05-19

Document
Control Center



詠業科技股份有限公司

Unictron Technologies Corporation Website:www.unictron.com

THIS DRAWINGS AND SPECIFICATIONS ARE THE PROPERTY OF UNICTRON TECHNOLOGIES CORPORATION AND SHALL NOT BE REPRODUCED OR USED AS THE BASIS FOR THE MANUFACTURE OR SALE OF APPARATUS OR DEVICES WITHOUT PERMISSION

Prepared by : Xenia Designed by : Peter Checked by : Mike Approved by : Herbert

TITLE: 20.0 x 5.0 x 1.6 (mm) ISM 433/450/470 MHz Chip Antenna (C420D5) Engineering Specification DOCUMENT NO.

H2U66K1K2J0100

5-2.Electrical Specifications (Evaluation Board Dimensions: 80 x 40 mm²) 5-2-1. Electrical Table (*for 433 MHz band applications)

Characteristics		Specifications	Unit
Outline Dimensions		20.0 x 5.0 x 1.6	mm
Ground Plane Dimensions		55.75 x 40	mm
Working Frequency		433.05 ~ 434.79	MHz
VSWR(@ center frequency)*		2 Max.	
Characteristic Impedance		50	Ω
Polarization		Linear Polarization	
Peak Gain	(@422 M⊔¬)	-0.2 (typical) **	dBi
Efficiency	(@433 MHz)	32 (typical) **	%

^{*}Center frequency means the frequency with the lowest value in return loss of the chip antenna on the evaluation board.

5-2-2. Electrical Table (*for 450~470 MHz band applications)

Chara	cteristics	Specifications	Unit
Working Frequency		450 ~ 470	MHz
VSWR(@ center frequency)*		2.5 Max.	
Characteristic Impedance		50	Ω
Polarization		Linear Polarization	
Peak Gain	(@460 MHz)	-0.2 (typical) **	dBi
Efficiency	(@460 MHz)	35 (typical) **	%

^{*}Center frequency means the frequency with the lowest value in return loss of the chip antenna on the evaluation board.

The specific matching components will be defined base on the environment of cases or devices.

Unictron Technologies Corp.

2017-05-19

Document Control Center

Unictron
Technologies Corp.

詠業科技股份有限公司

Unictron Technologies Corporation Website:www.unictron.com

THIS DRAWINGS AND SPECIFICATIONS ARE THE PROPERTY OF UNICTRON TECHNOLOGIES CORPORATION AND SHALL NOT BE REPRODUCED OR USED AS THE BASIS FOR THE MANUFACTURE OR SALE OF APPARATUS OR DEVICES WITHOUT PERMISSION

Prepared by : Xenia Designed by : Peter Checked by : Mike Approved by : Herbert

TITLE: 20.0 x 5.0 x 1.6 (mm) ISM 433/450/470 MHz Chip Antenna (C420D5) Engineering Specification DOCUMENT NO.

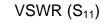
H2U66K1K2J0100

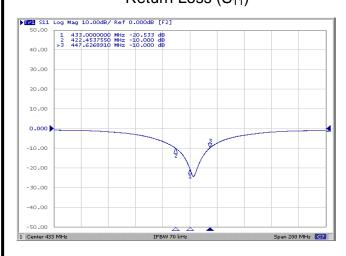
^{**}A typical value is for reference only, not guaranteed.

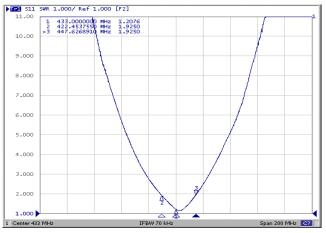
^{**}A typical value is for reference only, not guaranteed..

^{*}C420D5 can be implemented for 433MHz / 450MHz / 470 MHz with specific matching components.

5-2-3. Return Loss & VSWR for 433 MHz Band Return Loss (S₁₁)

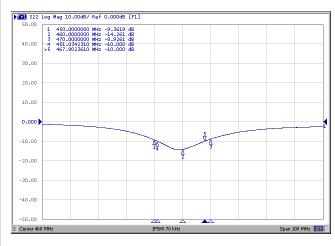


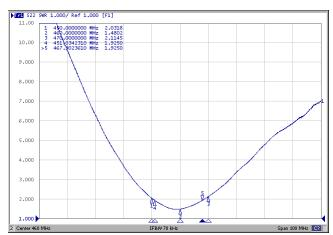




5-2-4. Return Loss & VSWR for 450~470 MHz Band Return Loss (S₁₁)







Unictron Technologies Corp.

2017-05-19

Document
Control Center

Unictron
Technologies Corp.

詠業科技股份有限公司

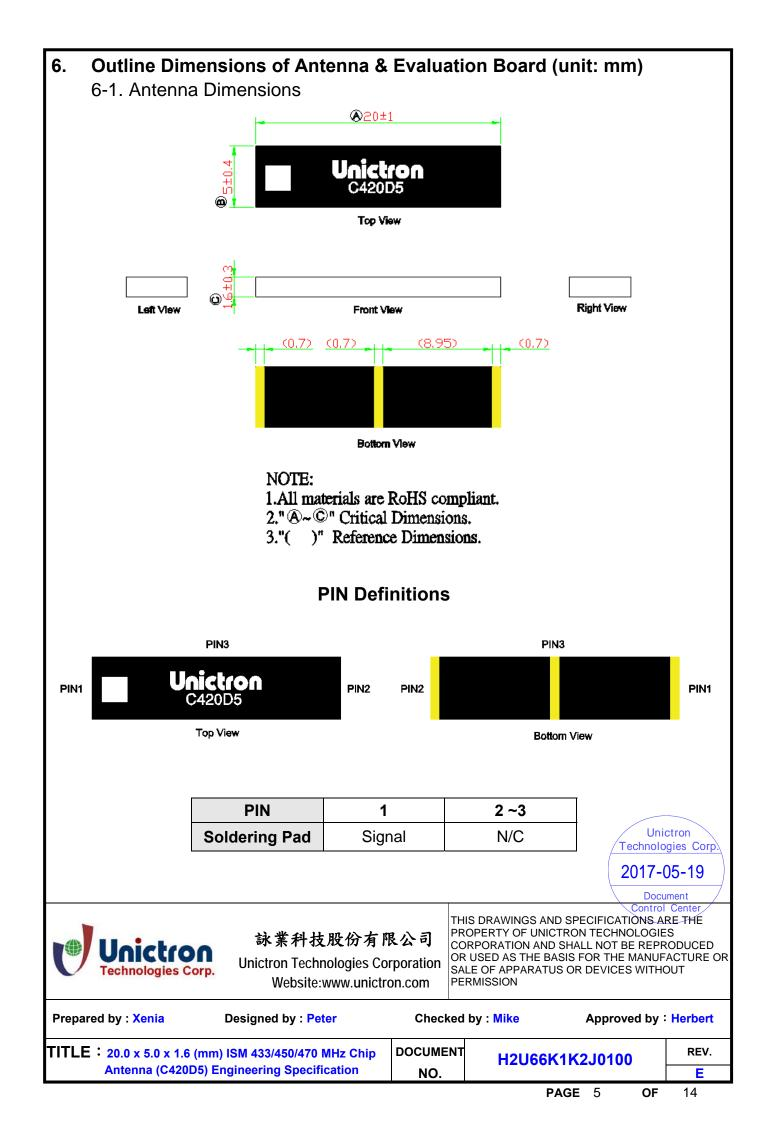
Unictron Technologies Corporation Website:www.unictron.com

THIS DRAWINGS AND SPECIFICATIONS ARE THE PROPERTY OF UNICTRON TECHNOLOGIES CORPORATION AND SHALL NOT BE REPRODUCED OR USED AS THE BASIS FOR THE MANUFACTURE OR SALE OF APPARATUS OR DEVICES WITHOUT PERMISSION

Prepared by : Xenia Designed by : Peter Checked by : Mike Approved by : Herbert

TITLE: 20.0 x 5.0 x 1.6 (mm) ISM 433/450/470 MHz Chip Antenna (C420D5) Engineering Specification DOCUMENT NO.

H2U66K1K2J0100



6-2. Evaluation Board with Antenna 40±2 Standard Evaluation Board 18M Band Chip Antenna 498/450/470MHz unit: mm Unictron Technologies Corp. 2017-05-19 Control Center THIS DRAWINGS AND SPECIFICATIONS ARE THE PROPERTY OF UNICTRON TECHNOLOGIES 詠業科技股份有限公司 CORPORATION AND SHALL NOT BE REPRODUCED OR USED AS THE BASIS FOR THE MANUFACTURE OR **Unictron Technologies Corporation** SALE OF APPARATUS OR DEVICES WITHOUT Website:www.unictron.com **PERMISSION** Prepared by : Xenia Designed by : Peter Checked by : Mike Approved by : Herbert TITLE: 20.0 x 5.0 x 1.6 (mm) ISM 433/450/470 MHz Chip **DOCUMENT** REV. H2U66K1K2J0100 Antenna (C420D5) Engineering Specification

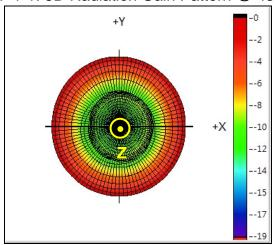
NO.

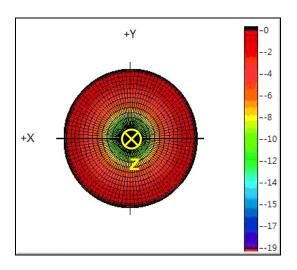
Е

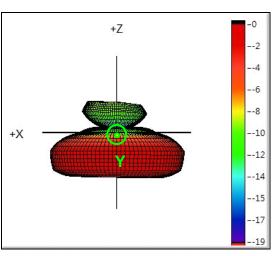
7. Radiation Pattern (with 80 x 40 mm² Evaluation Board)


7-1, 433 MHz Band

7-1-1. 3D Radiation Gain Pattern @ 433 MHz (unit: dBi)











詠業科技股份有限公司

Unictron Technologies Corporation Website:www.unictron.com

THIS DRAWINGS AND SPECIFICATIONS ARE THE PROPERTY OF UNICTRON TECHNOLOGIES CORPORATION AND SHALL NOT BE REPRODUCED OR USED AS THE BASIS FOR THE MANUFACTURE OR SALE OF APPARATUS OR DEVICES WITHOUT PERMISSION

Prepared by : Xenia Designed by : Peter Checked by : Mike Approved by : Herbert

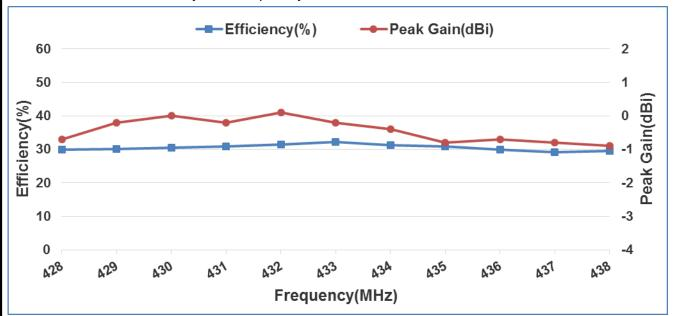
TITLE: 20.0 x 5.0 x 1.6 (mm) ISM 433/450/470 MHz Chip Antenna (C420D5) Engineering Specification DOCUMENT NO.

H2U66K1K2J0100

7-1-2. 3D Efficiency Table

Frequency (MHz)	428	429	430	431	432	433	434	435	436	437	438
Efficiency (dB)	-5.2	-5.2	-5.1	-5.1	-5.0	-4.9	-5.1	-5.1	-5.2	-5.3	-5.3
Efficiency (%)	29.9	30.2	30.6	30.9	31.4	32.2	31.2	30.8	29.9	29.2	29.5
Peak Gain (dBi)	-0.7	-0.2	0.0	-0.2	0.1	-0.2	-0.4	-0.8	-0.7	-0.8	-0.9

7-1-3. 3D Efficiency vs. Frequency



Unictron
Technologies Corp.

2017-05-19

Document Control Center



詠業科技股份有限公司

Unictron Technologies Corporation Website:www.unictron.com

THIS DRAWINGS AND SPECIFICATIONS ARE THE PROPERTY OF UNICTRON TECHNOLOGIES CORPORATION AND SHALL NOT BE REPRODUCED OR USED AS THE BASIS FOR THE MANUFACTURE OR SALE OF APPARATUS OR DEVICES WITHOUT PERMISSION

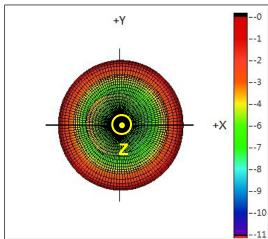
Prepared by : Xenia Designed by : Peter Checked by : Mike Approved by : Herbert

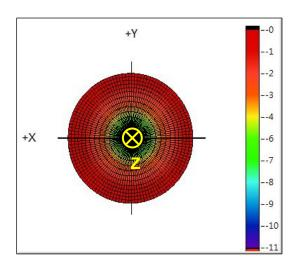
TITLE: 20.0 x 5.0 x 1.6 (mm) ISM 433/450/470 MHz Chip Antenna (C420D5) Engineering Specification DOCUMENT NO.

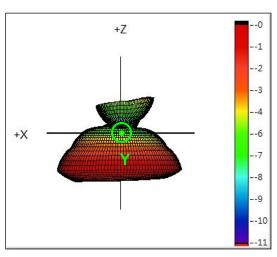
H2U66K1K2J0100

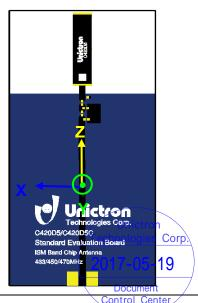
7-2. 450 ~ 470 MHz Band

7-2-1. 3D Radiation Gain Pattern @ 460 MHz (unit: dBi)











詠業科技股份有限公司

Unictron Technologies Corporation Website:www.unictron.com

THIS DRAWINGS AND SPECIFICATIONS ARE THE PROPERTY OF UNICTRON TECHNOLOGIES CORPORATION AND SHALL NOT BE REPRODUCED OR USED AS THE BASIS FOR THE MANUFACTURE OR SALE OF APPARATUS OR DEVICES WITHOUT PERMISSION

Prepared by : Xenia Designed by : Peter Checked by : Mike Approved by : Herbert

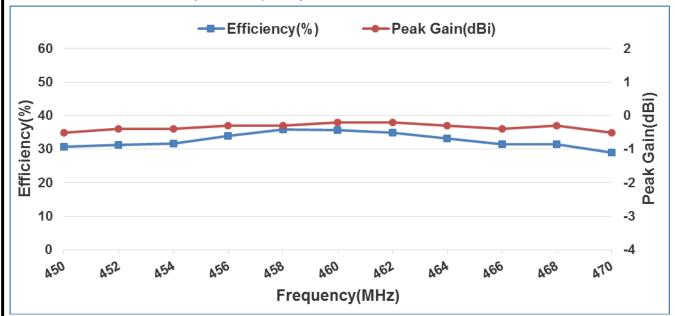
TITLE: 20.0 x 5.0 x 1.6 (mm) ISM 433/450/470 MHz Chip Antenna (C420D5) Engineering Specification DOCUMENT NO.

H2U66K1K2J0100

7-2-2. 3D Efficiency Table

Frequency (MHz)	450	452	454	456	458	460	462	464	466	468	470
Efficiency (dB)	-5.1	-5.1	-5.0	-4.7	-4.5	-4.5	-4.6	-4.8	-5.0	-5.0	-5.4
Efficiency (%)	30.7	31.2	31.6	34.0	35.8	35.6	34.9	33.1	31.4	31.4	29.0
Peak Gain (dBi)	-0.5	-0.4	-0.4	-0.3	-0.3	-0.2	-0.2	-0.3	-0.4	-0.3	-0.5

7-2-3. 3D Efficiency vs. Frequency



Unictron
Technologies Corp.

2017-05-19

Document Control Center



詠業科技股份有限公司

Unictron Technologies Corporation Website:www.unictron.com

THIS DRAWINGS AND SPECIFICATIONS ARE THE PROPERTY OF UNICTRON TECHNOLOGIES CORPORATION AND SHALL NOT BE REPRODUCED OR USED AS THE BASIS FOR THE MANUFACTURE OR SALE OF APPARATUS OR DEVICES WITHOUT PERMISSION

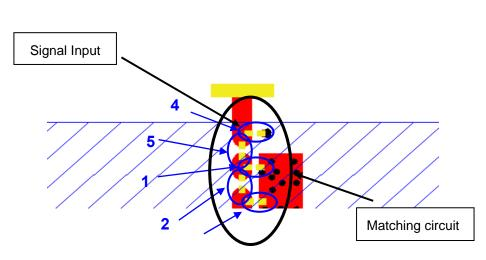
Prepared by : Xenia Designed by : Peter Checked by : Mike Approved by : Herbert

TITLE: 20.0 x 5.0 x 1.6 (mm) ISM 433/450/470 MHz Chip Antenna (C420D5) Engineering Specification DOCUMENT NO.

H2U66K1K2J0100

8. Frequency tuning

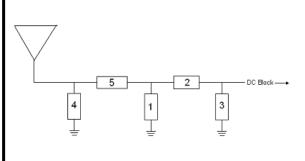
8-1. Chip antenna tuning scenario:



3

8-2. Matching circuit:

With the following recommended values of matching, the covering frequencies will be about 433 MHz at our standard 80 x 40 mm² evaluation board. However, these are typical reference values which may need to be changed when circuit boards or part vendors are different.



System Matching Circuit Component					
Location	Description	Vendor	Tolerance		
1	N/A	-	-		
2	0Ω, (0402)	0Ω, (0402) -			
3	N/A	-	-		
4 Fine tuning element	0.4pF, (0402)	MURATA	±0.05pF		
5 Fine tuning element	56nH, (0402)	1	Unictron nologies Corp ±3% 17-05-19		

Document

Unictron
Technologies Corp.

詠業科技股份有限公司

Unictron Technologies Corporation Website:www.unictron.com

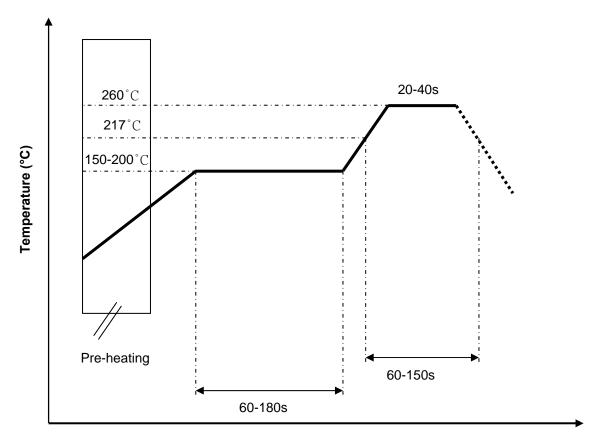
THIS DRAWINGS AND SPECIFICATIONS ARE THE PROPERTY OF UNICTRON TECHNOLOGIES CORPORATION AND SHALL NOT BE REPRODUCED OR USED AS THE BASIS FOR THE MANUFACTURE OR SALE OF APPARATUS OR DEVICES WITHOUT PERMISSION

Prepared by : Xenia Designed by : Peter Checked by : Mike Approved by : Herbert

TITLE: 20.0 x 5.0 x 1.6 (mm) ISM 433/450/470 MHz Chip Antenna (C420D5) Engineering Specification DOCUMENT NO.

H2U66K1K2J0100

9. Soldering Conditions



Time

Unictron
Technologies Corp.

2017-05-19

Document



詠業科技股份有限公司

Unictron Technologies Corporation Website:www.unictron.com

THIS DRAWINGS AND SPECIFICATIONS ARE THE PROPERTY OF UNICTRON TECHNOLOGIES CORPORATION AND SHALL NOT BE REPRODUCED OR USED AS THE BASIS FOR THE MANUFACTURE OR SALE OF APPARATUS OR DEVICES WITHOUT PERMISSION

Prepared by : Xenia Designed by : Peter Checked by : Mike Approved by : Herbert

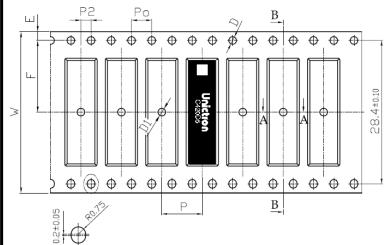
TITLE: 20.0 x 5.0 x 1.6 (mm) ISM 433/450/470 MHz Chip Antenna (C420D5) Engineering Specification DOCUMENT NO.

H2U66K1K2J0100

10. **Packing**

- (1) Quantity/Reel: 3500 pcs/Reel
- (2) Plastic tape: Black Conductive Polystyrene.

a. Tape Drawing



b. Tape Dimensions (unit: mm)

Feature	Specifications	Tolerances	
W	32.00	±0.30	
Р	8.00	±0.10	
Е	1.75	±0.10	
F	14.20	±0.10	
P2	2.00	±0.10	
D	1.50	+0.10	
	1.50	-0.00	
D1	1.50	±0.10	
Ро	4.00	±0.10	
10Po	40.00	±0.20	

11. **Operating & Storage Conditions**

11-1. Operating

- (1) Maximum Input Power: 2 W
- (2) Operating Temperature: -40°C to 85°C
- (3) Relative Humidity: 10% to 70%

11-2. Storage (sealed)

- (1) Storage Temperature: -5°C to 40°C
- (2) Relative Humidity: 20% to 70%
- (3) Shelf Life: 1 year

11-3. Storage (unsealed)

Meet the criteria of J-STD-033 MSL2a

11-4. Storage (After mounted on customer's PCB with SMT process) nictron Technologies Corp.

- (1) Storage Temperature: -40°C to 85°C
- (2) Relative Humidity: 10% to 70%

2017-05-19

Control Cente

REV.



詠業科技股份有限公司

Unictron Technologies Corporation Website:www.unictron.com

THIS DRAWINGS AND SPECIFICATIONS ARE THE PROPERTY OF UNICTRON TECHNOLOGIES CORPORATION AND SHALL NOT BE REPRODUCED OR USED AS THE BASIS FOR THE MANUFACTURE OR SALE OF APPARATUS OR DEVICES WITHOUT PERMISSION

Prepared by: Xenia Designed by: Peter Checked by: Mike Approved by : Herbert

TITLE: 20.0 x 5.0 x 1.6 (mm) ISM 433/450/470 MHz Chip DOCUMENT H2U66K1K2J0100 Antenna (C420D5) Engineering Specification NO.

12. Notice

(1) Installation Guide:

Please refer to Unictron's application note "General guidelines for the installation of Unictron's chip antennas" for further information.

(2) All specifications are subject to change without notice.

Unictron Technologies Corp.

2017-05-19

Document Control Center



詠業科技股份有限公司

Unictron Technologies Corporation Website:www.unictron.com

THIS DRAWINGS AND SPECIFICATIONS ARE THE PROPERTY OF UNICTRON TECHNOLOGIES CORPORATION AND SHALL NOT BE REPRODUCED OR USED AS THE BASIS FOR THE MANUFACTURE OR SALE OF APPARATUS OR DEVICES WITHOUT PERMISSION

Prepared by : Xenia Designed by : Peter Checked by : Mike Approved by : Herbert

TITLE: 20.0 x 5.0 x 1.6 (mm) ISM 433/450/470 MHz Chip Antenna (C420D5) Engineering Specification DOCUMENT NO.

H2U66K1K2J0100

REV.

PAGE 14 **OF** 14