



www.vishay.com

Vishay Sfernice

# Wraparound and Single-In-Line, Thin Film Nickel Temperature Sensors



#### **LINKS TO ADDITIONAL RESOURCES**



Vacuum deposited nickel films are used to produce temperature sensors with various characteristics. The small size and small thermal mass of these devices result in a quick response to changes in temperature.

## **FEATURES**

 Conforms to the DIN 43760 specs in -60 °C to +180 °C temperature range



TCR: 6180 ppm/°C (between 0 °C and 100 °C) (3)

• Wide resistance range: 25  $\Omega$  to 2500  $\Omega$ , TFS-S 25  $\Omega$  to 250  $\Omega$ , TFS-W

ROHS\*
Available
HALOGEN
FREE

• Packaging available: W/A, SIL

• 2 versions: SMD and through hole

(5-2008) Available

• High stability ( $\frac{\Delta R}{R}$  and  $\frac{\Delta CT}{CT}$  < 0.2 % 1000 h at Pn at 150 °C)

 Material categorization: for definitions of compliance please see <a href="https://www.vishay.com/doc?99912"><u>www.vishay.com/doc?99912</u></a>

#### Note

This datasheet provides information about parts that are RoHS-compliant and / or parts that are non RoHS-compliant. For example, parts with lead (Pb) terminations are not RoHS-compliant. Please see the information / tables in this datasheet for details

STANDARD ELECTRICAL SPECIFICATIONS						
MODEL	SIZE	RESISTANCE RANGE AT 23 °C $^{(1)}$	RATED POWER W	MAX. CURRENT mA	TOLERANCE ± %	TEMPERATURE COEFFICIENT (2) (3) ± ppm/°C
TFS-S	0.2" lead spacing (4)	25 to 2500	0.500	5	1, 2	6180
TFS-W	0805	25 to 100	0.200	4	1, 2	6180
TFS-W	1206	25 to 250	0.330	4.5	1, 2	6180

## Notes

- (1) Nominal value
- (2) Between 0 °C and 100 °C
- (3) The ohmic value  $R_{\rm T}$  at temperature T (°C) depends on  $R_0$  (ohmic value at 0 °C) according to the following equation:  $R_{\rm T}/R_0 = 1 + 5.485 \times 10^{-3} \, {\rm T} + 6.65 \times 10^{-6} \, {\rm T}^2 + 2.805 \times 10^{-11} \, {\rm T}^4$

Example: A T = 100 °C  $R_T/R_0 = 1.6180$ TCR = ± 6180 ppm/°C

Vishay Sfernice can calculate ohmic value at T = 0 °C (as ohmic value mentioned in ordering procedure is at 23 °C)

(4) TFS-S is a single in line (through-hole)

CLIMATIC SPECIFICA	TIONS
Operating temperature range	-55 °C to +125 °C
Storage temperature range	-55 °C to +155 °C

MECHANICAL SPECIFICATIONS		
Resistive element	Nickel, around 1.5 µm thick	
Substrate material	99.6 % alumina	
Leads (TFS-S)	Tin/silver plated on copper alloy	
Terminals (TFS-W)	Tin silver over nickel	

TECHNICAL SPECIFICATIONS			
TEST	SPECIFICATIONS	CONDITIONS	
MATERIAL	NICKEL		
Tolerance on temperature	Up to 0, 33 °C		
Stability	$\frac{\Delta R}{R}$ < 0.2 %; $\frac{\Delta CT}{CT}$ < 0.2 %	1000 h at Pn at +150 °C	
Thermal conductance (TFS-S only)	$\frac{1}{R_{\text{th}}}$ = 6.7 mW/°C (for information only)	In air	

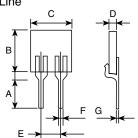


www.vishay.com

Vishay Sfernice

### **DIMENSIONS**

TFS-S Single-In-Line

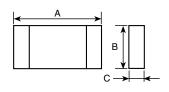


DIMENSION	INCHES	MILLIMETERS
Α	0.200	3.17
В	0.200	5
С	0.200	5
D	0.025	0.63
Е	0.100	2.54
F	0.020	0.50
G	0.010	0.25
NI - I -	•	

#### Note

 Please refer to Vishay Sfernice Application Note "Guidelines for Vishay Sfernice Resistive and Inductive Products" for soldering recommendation (document number: 52029), paragraph 2: GENERAL SOLDERING RECOMMENDATION FOR THROUGH HOLE OR SMD COMPONENTS

#### TFS-W Chip for SMD



0805 DIMENSION	INCHES	MILLIMETERS
Α	0.075	1.90
В	0.050	1.25
С	0.020	0.50

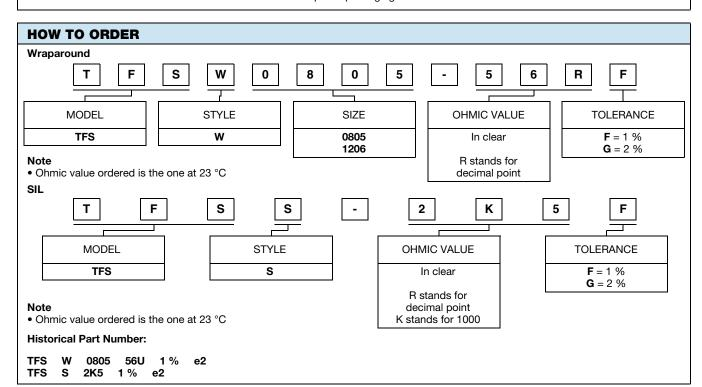
1206 DIMENSION	INCHES	MILLIMETERS
Α	0.125	3.20
В	0.063	1.60
С	0.027	0.70

#### Note

 Please refer to Vishay Sfernice Application Note "Guidelines for Vishay Sfernice Resistive and Inductive Products" for soldering recommendation (document number: 52029), paragraph 3: GUIDELINES FOR SURFACE MOUNTING COMPONENTS (SMD). Profile #3 applies

# **PACKAGING**

Waffle pack or tape and reel for TFS-W Sticks or special packaging for TFS-S





# **Legal Disclaimer Notice**

Vishay

# **Disclaimer**

ALL PRODUCT, PRODUCT SPECIFICATIONS AND DATA ARE SUBJECT TO CHANGE WITHOUT NOTICE TO IMPROVE RELIABILITY, FUNCTION OR DESIGN OR OTHERWISE.

Vishay Intertechnology, Inc., its affiliates, agents, and employees, and all persons acting on its or their behalf (collectively, "Vishay"), disclaim any and all liability for any errors, inaccuracies or incompleteness contained in any datasheet or in any other disclosure relating to any product.

Vishay makes no warranty, representation or guarantee regarding the suitability of the products for any particular purpose or the continuing production of any product. To the maximum extent permitted by applicable law, Vishay disclaims (i) any and all liability arising out of the application or use of any product, (ii) any and all liability, including without limitation special, consequential or incidental damages, and (iii) any and all implied warranties, including warranties of fitness for particular purpose, non-infringement and merchantability.

Statements regarding the suitability of products for certain types of applications are based on Vishay's knowledge of typical requirements that are often placed on Vishay products in generic applications. Such statements are not binding statements about the suitability of products for a particular application. It is the customer's responsibility to validate that a particular product with the properties described in the product specification is suitable for use in a particular application. Parameters provided in datasheets and / or specifications may vary in different applications and performance may vary over time. All operating parameters, including typical parameters, must be validated for each customer application by the customer's technical experts. Product specifications do not expand or otherwise modify Vishay's terms and conditions of purchase, including but not limited to the warranty expressed therein.

Except as expressly indicated in writing, Vishay products are not designed for use in medical, life-saving, or life-sustaining applications or for any other application in which the failure of the Vishay product could result in personal injury or death. Customers using or selling Vishay products not expressly indicated for use in such applications do so at their own risk. Please contact authorized Vishay personnel to obtain written terms and conditions regarding products designed for such applications.

No license, express or implied, by estoppel or otherwise, to any intellectual property rights is granted by this document or by any conduct of Vishay. Product names and markings noted herein may be trademarks of their respective owners.